

NOTES:

CLEAN & CLEAR® PLUS FILTERS

FIBERGLASS REINFORCED POLYPROPYLENE TANK

Featured Highlights

- · Certified to NSF/ANSI Standard 50
- Large filter area for increased dirt capacity
- 1-1/2 in., 100% drain clean-out port
- Continuous High Flow[™] Internal Air Relief *
- · Base and plumbing kits available
- · Injection molded tank
- · Balanced hydraulic flow
- Tension Control[™] Clamp
- · Black bulkhead unions
- · High Flow manual air relief valve



TRADEGRADE

Clean & Clear Plus Filter

Clean & Clear Plus Filters have a corrosion resistant injection molded filter tank featuring strength and reliability. The cartridge assembly uses four easy to clean, non-woven, polyester cartridges. Each filter is supplied with a bulkhead union set for easy installation.

Watch safety video on: pentair.com/poolfiltersafety

Ordering Information

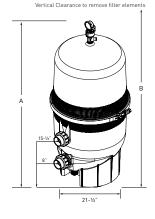
						0.40	5	
Product	Model	Effective Filtration Area (Sq. Ft.)	Flow Rate ² (GPM Res)	(III GUIIOIIO)		Flow Rate ² (In Gallons)	Carton Oty.	Carton Wt.(Lbs.)
		,ou (oq.,,	(5	8 Hour	10 Hour	12 Hour	¥-,,	(,
			CLEAN & CLEA	AR PLUS FILTE	ERS			
160310	CCP240 ¹	240	90	43,200	54,000	64,800	1	60
160340	CCP320 ¹	320	120	57,600	72,000	86,400	1	70
160301	CCP420 ¹	420	150	72,000	90,000	108,000	1	80
160332	CCP520 ¹	520	150	72,000	90,000	108,000	1	90
		CLEAN &	CLEAR PLUS R	EPLACEMENT	CARTRIDGES			
179133	Model 240 Re	eplacement Cartridges (4/p	ack)					
179134	Model 320 Replacement Cartridges (4/pack)							
179135	Model 420 Re	Model 420 Replacement Cartridges (4/pack)						
179136	Model 520 Re	eplacement Cartridges (4/r	ack)					

¹ Certified to NSF/ANSI Standard 50.

Certified to NSF/ANSI Standard 50

Dimension Table

Model	A Dim.	B Dim.
160310	37"	56"
160340	43"	62"
160301	49"	68"
160332	56"	74"



Dimensions and Performance

Note: Actual system flow will depend on plumbing size and other system components.

Note: Pentair does not recommend flow rates above 150 GPM.

* Integrated continuous High Flow internal air relief is operational only when there is unobstructed flow in the circulating system.

Note: Operating Limits – maximum continual operating pressure of 50 PSI. Pool/spa (bather) applications, maximum operating water temperature (internal filter) 104°F (40°C).

CALIFORNIA PROPOSITION 65 WARNING

▲ WARNING: Cancer and Reproductive Harm.
▲ AVERTISSEMENT: Peut Causer le Cancer et des Dommages au Système Reproducteut
▲ ADVERTENCIA: Cáncer y Daño Reproductivo.

www.p65warnings.ca.gov.

² Residential rate .375 GPM per sq. ft. of filter area.

CLEAN & CLEAR® FILTERS

FIBERGLASS REINFORCED POLYPROPYLENE TANK

TRADEGRADE



Featured Highlights

- Certified to NSF/ANSI Standard 50
- · Unionized connections
- Integrated continuous High Flow[™] Internal Air Relief *
- · Chemical resistant tank body
- · Lock ring with spring-loaded safety latches
- · Coreless cartridge for easy cleaning
- · High Flow manual air relief valve
- · 1 in. drain and wash out
- · Single piece base and body design

The Clean & Clear Filter features a chemical resistant tank with no-tool servicing and a coreless cartridge for easier cleaning. All models are equipped with easy spin-on unions for plumbing hook-ups. These filters are certified to NSF/ANSI Standard 50 and available in 50, 75, 100, 150, and 200 square foot sizes.

CALIFORNIA PROPOSITION 65 WARNING

▲ WARNING: Cancer and Reproductive Harm.
▲ AVERTISSEMENT: Peut Causer le Cancer et des Dommages au Système Reproducteur.
▲ ADVERTENCIA: Cáncer y Daño Reproductivo.

www.p65warnings.ca.gov.

***PRINTALE TO AND THE TO AND

Ordering Information

Clean & Clear Filter

Watch safety video on: pentair.com/poolfiltersafety

Product Model		Effective Filtration	Flow Rate ¹ (GPM Res)	<u>Turnover Capacity</u> (In Gallons)			Carton	Carton
		Area (Sq. Ft.)	(GPM Res)	8 Hour	10 Hour	12 Hour	Qty.	Wt. (Lbs.)
			CLEAN & C	LEAR FILTER	S			
160314	CC 50	50	50	24,000	30,000	36,000	1	15
160315	CC 75	75	75	36,000	45,000	54,000	1	26
160316	CC 100	100	100	48,000	60,000	72,000	1	33
160317	CC 150	150	150	72,000	90,000	108,000	1	35
160318	CC 200	200	150	72,000	90,000	108,000	1	35

¹ One GPM per sq. ft. shown recommended flow rate .5 GPM per sq. ft.

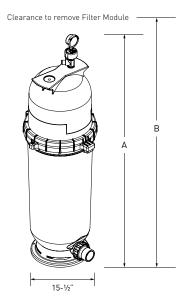
Dimensions and Performance

Note: Actual system flow will depend on plumbing size and other system components.

Note: Pentair does not recommend flow rates above 150 GPM.

* Integrated continuous High Flow internal air relief is operational only when there is unobstructed flow in the circulating system.

Note: Operating Limits – maximum continual operating pressure of 50 PSI. Pool/spa (bather) applications, maximum operating water temperature (internal filter) 104°F (40°C).



Dimension Table

	B Dim.
18"	30"
25-1/2"	39"
33"	61"
40-1/2"	76"
40-1/2"	76"
	25-1/2" 33" 40-1/2"

CLEAN & CLEAR® RP FILTERS

FIBERGLASS REINFORCED POLYPROPYLENE TANK

Featured Highlights

- · Cartridge is easy to remove and rinse
- Low-force, quick-connect diamond-seal fastens easily with no tools required
- · Chemical resistant tank body
- High Flow[™] Manual Air Relief valve and continuous internal air relief
- 1-1/2 in. drain and washout for quick and convenient maintenance and winterization
- · Easy turn Lock-ring



Inside, the Clean & Clear RP has increased cartridge surface consistency to block and trap particles as small as 20 microns.

CALIFORNIA PROPOSITION 65 WARNING

▲ WARNING: Cancer and Reproductive Harm.

▲ AVERTISSEMENT: Peut Causer le Cancer et des Dommages au Système Reproducteur.

▲ ADVERTENCIA: Cáncer y Daño Reproductivo.

www.p65warnings.ca.gov.

Watch safety video on: pentair.com/poolfiltersafety

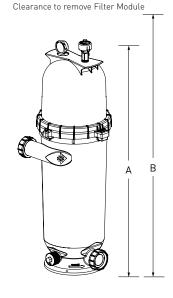
Ordering Information

Product	Model	Effective Filtration Area (Sq. Ft.)	Flow Rate ¹ (GPM Res)	Turnover Capacity (In Gallons)		Carton Oty.	Carton Wt.(Lbs.)	
		Area (Sq. Ft.)	(ornikes)	8 Hour	10 Hour	12 Hour	ψιy.	Wt.(LDS.)
		(CLEAN & CLEA	R RP FILTERS	3			
160354	CCRP 100	100	100	48,000	60,000	72,000	1	33
160355	CCRP 150	150	150	72,000	90,000	108,000	1	35
160353	CCRP 200	200	150	72,000	90,000	108,000	1	35

¹ One GPM per sq. ft. shown recommended flow rate .5 GPM per sq. ft.

Certified to NSF/ANSI Standard 50

Clean & Clear RP						
Model	A Dim	B Dim				
160354	33"	61"				
160355	40.5"	76"				
160353	40.5"	76"				



Dimensions and Performance

Note: Actual system flow will depend on plumbing size and other system components.

Note: Pentair does not recommend flow rates above 150 GPM.

* Integrated continuous High Flow internal air relief is operational only when there is unobstructed flow in the circulating system.

Note: Operating Limits – maximum continual operating pressure of 50 PSI. Pool/spa (bather) applications, maximum operating water temperature (internal filter) 104°F (40°C).

DYNAMIC® FILTER SERIES

FOR SPAS, HOT TUBS AND SWIMMING POOLS



Featured Highlights • Free standing base optional

- Free standing base optional on all but DSC models
- Cartridges are manufactured using high-quality filter media

Dynamic Filter Series

The Dynamic Filter Series line includes in-line, top load, flange lily pad and safety skim filters with automatic chemical dispensers and a host of features created for the leading spa manufacturers throughout the country.

Ordering Information

	,		Fr:			F''. B'			
Product	Model	Description	Effective Filtration Area	Max GPM	Plumbing Size	Filter Dii	mensions	Carton Oty.	Carton Wt.
			(Sq. Ft.)	UPM		Height	Diameter	ψιy.	(Lbs.)
		DYNAMIC FILTER SI	ERIES II TOP LOAD	2 in. HIC	SH FLOW FILT	ERS			
R172502J	RTL 25	Slip, 3 oz. cartridge	25	100	2 in. socket	18 in.	8-1/4 in.	4	27
R172503	RTL 75	Slip, 3 oz. cartridge	75	100	2 in. socket	25 in.	8-1/4 in.	4	30
R172504B	RTL 50	Slip, 3 oz. cartridge	50	100	2 in. socket	18 in.	8-1/4 in.	4	28
R172505	RTL 100	Slip, 3 oz. cartridge	100	100	2 in. socket	31-1/2 in.	8-1/4 in.	4	32
	DYNAMIC	FILTER SERIES III TOP LOAD 2	in. HIGH FLOW FILT	ERS W	ITH CHLORINI	E/BROMIN	E DISPENS	ERS	
R172523	RCF 25	Slip, 3 oz. cartridge	25	100	2 in. socket	18 in.	8-1/4 in.	4	28
R172535	RCF 50	Slip, 3 oz. cartridge	50	100	2 in. socket	18 in.	8-1/4 in.	4	30
R172503C	RCF 75	Slip, 3 oz. cartridge	75	100	2 in. socket	25 in.	8-1/4 in.	4	32
R172505C	RCF 100	Slip, 3 oz. cartridge	100	100	2 in. socket	31-1/2 in.	8-1/4 in.	4	34
		DYNAMIC FILTER SE	ERIES IV FLOATING	LILY PA	D WEIR FILTE	ERS 1			
R172545	DFM 50	Low profile (no weir) short basket	50	100	2 in. socket	17-1/2 in.	8-1/2 in.	4	26
R172664	DFML 25	Lily pad weir, lock ring mount	25	100	2 in. socket	19-3/8 in.	8-1/2 in.	4	27
R172666	DFML 25C	Compact, (not available with dispenser)	25	100	2 in. socket	12-7/8 in.	8-1/2 in.	4	22
R172668	DFML 25	With chlorine/bromine dispenser	25	100	2 in. socket	19-3/8 in.	8-1/2 in.	4	28
R172670	DFML 35	Lily pad weir, lock ring mount	35	100	2 in. socket	15-1/2 in.	8-1/2 in.	4	24
R172674	DFML 50	Lily pad weir, lock ring mount	50	100	2 in. socket	19-3/8 in.	8-1/2 in.	4	28
			SAFETY FACE PLAT	E KIT 1					
R172555WH		Safety face plate kit, white						4	5

CALIFORNIA PROPOSITION 65 WARNING

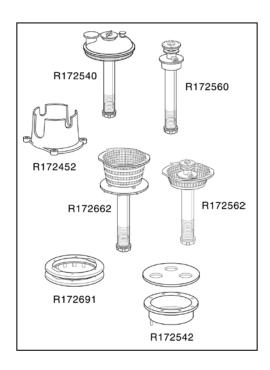
▲ WARNING: Cancer and Reproductive Harm.
▲ AVERTISSEMENT: Peut Causer le Cancer et des Dommages au Système Reproducteur
▲ ADVERTENCIA: Cáncer y Daño Reproductivo.

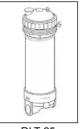
www.p65warnings.ca.gov.

DYNAMIC® FILTER SERIES (CONT'D)

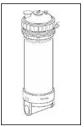
	ACCESSORIES FOR DYNAMIC FILTER SERIES	S II, III, IV, V	
R172452	Free standing base for Dynamic Filter Series II and III	Bulk	
R172540	Chlorine/Bromine Dispenser for Dynamic Filter Series II and III	Bulk	
R172560	Chlorine/Bromine Dispenser for Dynamic Filter Series IV Skim	Bulk	
R172562	Chlorine/Bromine Dispenser w/ basket for DFM 50	Bulk	
R172662	Chlorine/Bromine Dispenser w/ basket for DFML 25, 35, 50	Bulk	

 $^{^{\}rm 1}$ All available in white. For sterling silver top add "SS" to order number. For dark grey add "DG."





RLT-25



RCF-25



See page 399-402 for replacement parts.

SYSTEM: 3™ MODULAR MEDIA FILTERS

SM SERIES FILTERS





System:3 Modular Media Filter SM Series

Featured Highlights

- Typical Installation Inground pools, inground hot tubs, and water features
- Quality Construction Durable two-piece tank housing constructed of Dura-Glas[™], Sta-Rite's industry leading glass reinforced composite resin
- Innovative Design The modular media concept incorporates media science, perfectly balanced flow, and an integral manifold design
- Low Maintenance Complete media coverage combined with shallow pleats means greater dirt holding capabilities, resulting in longer filter cycles and less cleaning
- Quick Service The shallow pleat design allows you to simply hose off the elements in a matter of minutes, making servicing a snap
- Dual Drain Plugs Side plug available for plumbing to waste, while the bottom plug will drain entire filter

With the System: 3 Modular Media Filter, Sta-Rite brings you the product that makes Ultra-Capacity Filtration™ a reality. No longer simply "cartridges", Sta-Rite's modular media concept incorporates balanced flow, and an integral manifold design. This filtration concept aids in care-free operation within reach of today's pool owners. Modular Filter Tanks allows for quick change of filter medias without changing the tank. Contemporary style and matte black finish looks attractive in any pool setting.

Ordering Information

Product	Effective Filter Area (Sq. Ft.)	Flow Rated ¹ GPM (Sq. Ft.)		er Capacity (In 0 w Rate x 60 x Ho	Tank Port Size	Carton Wt.(Lbs.)	
	Area (oq. 1 t.)	(04.1 1.)	6 Hour	8 Hour	10 Hour	OIZC	Wt. (LD3.)
		SYSTEM:3 MO	DULAR MEDIA	A FILTER - SM	SERIES		
S7M120	300	50–100	18-36,000	24-48,000	30-60,000	2 in.	120
S7M400 ¹	400	50–115	18-41,000	24-55,000	30-69,000	2 in.	125
S8M150 ¹	450	50-124	18-45,000	24-60,000	30-74,000	2 in.	147
S8M500 ¹	500	50-130	18-46,000	24-62,400	30-78,000	2 in.	150

Based on NSF rated flow range of .333 GPM per square foot for the S7M120.

.288 GPM per square foot for the S7M400, .275 GPM for the S8M150 and .26 GPM per square foot for the S8M500.

Note: No backwash valve required.

Note: Operating Limits – maximum continual operating pressure of 50 PSI. Pool/spa (bather) applications, maximum operating water temperature (internal filter) 104°F (40°C).

CALIFORNIA PROPOSITION 65 WARNING

▲ WARNING: Cancer and Reproductive Harm.

▲ AVERTISSEMENT: Peut Causer le Cancer et des Dommages au Système Reproducteur

▲ ADVERTENCIA: Cáncer y Daño Reproductivo.

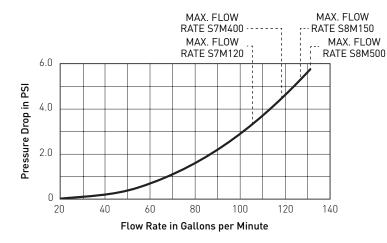
www.p65warnings.ca.gov.

SYSTEM: 3™ MODULAR MEDIA FILTERS (CONT'D)

SM SERIES FILTERS

Ordering Information

Product	Description	Carton Wt. (Lbs.)
	ACCESSORIES FOR SYSTEM:3 MODULAR MEDIA FILTER - SM SERIES	
PKG 188Z	Union x 2 in. Slip Adapter - Pkg. of 2	1
PKG 189	Union x 2 in. FPT Adapter - Pkg. of 2	1
77703-0100	Union x 1-1/2 in. FPT Adapter - Pkg. of 2	1
77703-0101	Union x 1-1/2 in. Slip Adapter - Pkg. of 2	1
25021-0200S	100 sq. ft. Inner Replacement Module for S7M120	9
25022-0201S	200 sq. ft. Outer Replacement Module for S7M120	21
25021-0223S	136 sq. ft. Inner Replacement Module for S7M400	11
25022-0224S	264 sq. ft. Outer Replacement Module for S7M400	24
25021-0202S	191 sq. ft. Inner Replacement Module for S8M150	18
25022-0203S	259 sq. ft. Outer Replacement Module for S8M150	27
25021-0224S	209 sq. ft. Inner Replacement Module for S8M500	19
25022-0225S	291 sq. ft. Outer Replacement Module for S8M500	28
25021-0021	Modular Media Conversion Kit - S7M120/S7M400 (Order Modules Separately)	4
25021-0025	Modular Media Conversion Kit - S8M150/S8M500 (Order Modules Separately)	5
170145	S7M120 Inner & Outer Replacement Cartridge Pack	35
170146	S7M400 Inner & Outer Replacement Cartridge Pack	35
170147	S8M150 Inner & Outer Replacement Cartridge Pack	50
170148	S8M500 Inner & Outer Replacement Cartridge Pack	50



DIMENSION

Catalog Number	Α	В	С	D	Е
S7M120/S7M400	28-1/2	42	7	36	50
S8M150/S8M500	32-1/2	42-1/4	8	40	50

A = width

B = height

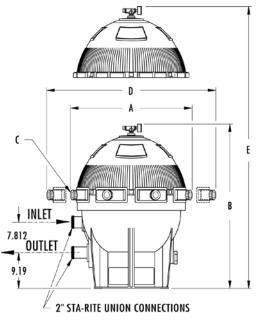
C = number of clamps

D = area (width) needed to take off clamps

E = area (height) needed to remove top half of tank

All dimensions shown in inches.

Dimensions and Performance



SYSTEM:2™ MODULAR MEDIA FILTERS

PLM SERIES FILTERS





System: 2 Modular Media Filters PLM Series

Featured Highlights

- Typical Installation aboveground pools, inground pools, and inground hot tubs
- Quality Construction Durable two-piece tank housing constructed of rugged ABS thermoplastic to ensure a longlasting tank life
- Easy Access Posi-Ring Locking Ring provides fast access to tank internals
- Innovative Design The innovative balanced flow design first introduced with the System: 3 Mod Media filter is available in the smaller System: 2 filter
- Low Maintenance Complete media coverage combined with shallow pleats means greater dirt holding capabilities, resulting in longer filter cycles and less cleaning
- Large Drain Plug Filter includes 2 in. NPT Drain ports, which are provided with reducer bushing and 1-1/2 in. drain plug

Sta-Rite's modular media filtration is a great match for both the inground and aboveground pool markets. Advances in media technology and balanced flow design provide the optimal dirt holding capabilities. The small diameter footprint makes the System:2 filter a great fit for new and retrofit installations.

Modular Filter Tanks allows for quick change of filter medias without changing the tank. Contemporary style and matte black finish looks attractive in any pool setting.

Ordering Information

Product	Effective Filter	Flow Rated ¹ GPM (Sq. Ft.)		er Capacity (In 0 w Rate x 60 x Ho	Tank Port Size	Carton Wt. (Lbs.)	
	Area (Sq. Ft.)	GPM(Sq. Ft.)	6 Hour	8 Hour	10 Hour	Size	Wt. (LDS.)
		SYSTEM:2 MOI	DULAR MEDIA	FILTER - PLM	SERIES		
PLM100	100	38–100	14-36,000	18-48,000	23-60,000	2 in.	41
PLM125	125	47–125	17-45,000	22-60,000	28-75,000	2 in.	42
PLM150	150	56-150	20-54,000	27–72,000	34-90,000	2 in.	43
PLM175	175	66–150	24-54,000	31–72,000	39-90,000	2 in.	44
PLM200	200	75–150	27-54,000	36-72,000	45-90,000	2 in.	45
PLM300	300	113–150	41-54,000	54-72,000	68-90,000	2 in.	53

Based on NSF recommended flow rate for commercial at .375 GPM per square foot.

Note: No backwash valve required.

Note: Operating Limits – maximum continual operating pressure of 50 PSI. Pool/spa (bather) applications, maximum operating water temperature (internal filter) $104^{\circ}F$ ($40^{\circ}C$).

CALIFORNIA PROPOSITION 65 WARNING

▲ WARNING: Cancer and Reproductive Harm.
▲ AVERTISSEMENT: Peut Causer le Cancer et des Dommages au Système Reproducteur.
▲ ADVERTENCIA: Cáncer y Daño Reproductivo.

www.p65warnings.ca.gov.

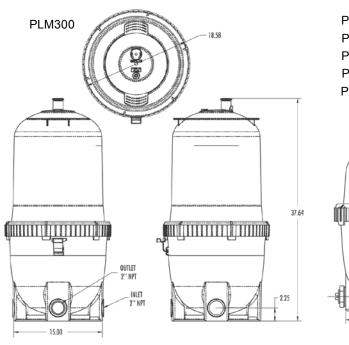
SYSTEM:2™ MODULAR MEDIA FILTERS (CONT'D)

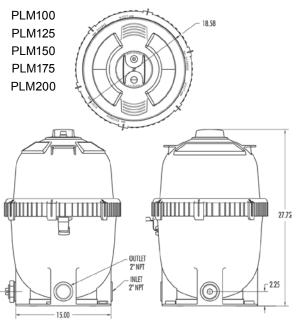
PLM SERIES FILTERS

Ordering Information

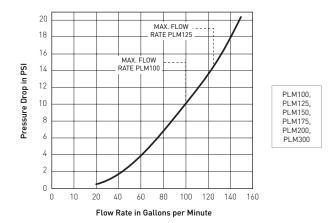
Product	Description	Carton Wt. (Lbs.)
	ACCESSORIES FOR SYSTEM:2 MODULAR MEDIA FILTER - PLM SERIES	
27002-0100S	100 Sq. Ft. Replacement Module for PLM100	11
27002-0125S	125 Sq. Ft. Replacement Module for PLM125	11.5
27002-0150S	150 Sq. Ft. Replacement Module for PLM150	12
27002-0175S	175 Sq. Ft. Replacement Module for PLM175	13
27002-0200S	200 Sq. Ft. Replacement Module for PLM200	14
27002-0300S	300 Sq. Ft. Replacement Module for PLM 300	19
U78-820P	2 in. x 1-1/2 in. Pipe Reducer Bushing	8 oz.
27001-0130S	Spring Check Valve	1

Dimensions and Performance






All dimensions shown in inches.



POSI-CLEAR™ RP FILTERS

FIBERGLASS REINFORCED POLYPROPYLENE TANK



The Posi-Clear RP Filter features a chemical resistant tank with no-tool servicing and a coreless cartridge for easier cleaning. All models are equipped with easy spin-on unions for plumbing hook-ups. These filters are certified to NSF/ANSI Standard 50 and available in 100, 150, and 200 square foot sizes.

Featured Highlights

- · Certified to NSF/ANSI Standard 50
- · Unionized connections
- Integrated continuous High Flow[™] Internal Air Relief *
- · Chemical resistant tank body
- · Lock ring with spring-loaded safety latches
- Coreless cartridge for easy cleaning
- · High Flow Manual Air Relief valve
- · 1 in. drain and wash out
- · Single piece base and body design

CALIFORNIA PROPOSITION 65 WARNING

⚠ WARNING: Cancer and Reproductive Harm.

⚠ AVERTISSEMENT: Peut Causer le Cancer et des Dommages au Système Reproducteur.

⚠ ADVERTENCIA: Cáncer y Daño Reproductivo.

www.p65warnings.ca.gov.

Ordering Information

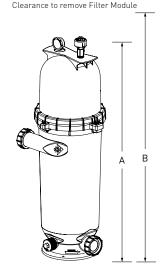
Product	Model	Model Effective Filtration Flow Rate ¹ Area (Sq. Ft.) (GPM Res)		1	urnover Capacit	Carton Qty.	Carton Wt. (Lbs.)	
			(61111100)	8 Hour	10 Hour	12 Hour	4. ,.	(,
		F	POSI-CLEAR RI	P FILTERS				
160351	PXCRP100	100	100	48,000	60,000	72,000	1	33
160352	PXCRP150	150	150	72,000	90,000	108,000	1	35
160350	PXCRP200	200	150	72,000	90,000	108,000	1	35

¹ One GPM per sq. ft. shown recommended flow rate .5 GPM per sq. ft.

Dimensions and Performance

Certified to NSF/ANSI Standard 50

Posi-Clear RP									
Model A Dim B Dim									
160351	33"	61"							
160352	40.5"	76"							
160350	40.5"	76"							



Note: Actual system flow will depend on plumbing size and other system components.

Note: Pentair does not recommend flow rates above 150 GPM.

* Integrated continuous High Flow internal air relief is operational only when there is unobstructed flow in the circulating system.

Note: Operating Limits – maximum continual operating pressure of 50 PSI. Pool/spa (bather) applications, maximum operating water temperature (internal filter) 104°F (40°C).

FULLFLOXF®

HIGH EFFICIENCY FILTERS

Featured Highlights

- Greater filtration reduces tiny particles for a sparkling pool experience
- Enhanced design and balanced flow enable 25% greater energy efficiency and lower operating cost*
- Ideal for large and premium pools, longer filtration cycles extend periods between cleanings
- Chemical-resistant, fiberglass tanks are designed for exceptional strength and durability
- · 2.5 inch internal plumbing

The FullFloXF family of high efficiency pool filters offers greater filtration, easy maintenance and longer runs between cleanings.



FV-Series Grid Style D.E. Filter

Ordering Information

Product	Model	Media Type	Filter Area Vertica			Plumbing	Flow Rate	Turnover Capacity (Gallons)		
	110401	ricula Type	(sq.Ft.)	Clearance**	••	Size	(GPM)	8 Hours	10 Hours	12 Hours
			FL	JLLFLOXF HI	GH EFFICIEN	CY FILTERS	3			
160448	C620	Cartridge	620	76"	Cartridge	2.5–3"	180	86,400	108,000	129,600
188616	Q120	DE	120	76"	Cartridge Style D.E. Filter	2.5–3"	180	86,400	108,000	129,600
188621	F72	DE	72	92"	Grid Style D.E. Filter	2.5–3"	144	69,120	86,400	103,680
188624	FV60	DE	58	70"	Grid Style D.E. Filter	2"	116	55,680	69,600	83,520
188625	FV72	DE	72	76"	Grid Style D.E. Filter	2"	144	69,120	86,400	103,680

^{**}Minimum clearance to remove lid and internal elements

Certified to NSF/ANSI Standard 50

*Statements of filter performance are based on estimates. Actual performance may vary and is not guaranteed. Estimates for filter efficiency are based on the power required to pump 150 GPM of water through a Clean & Clear® Plus 520 filter using a IntelliFlo® VSF pump verses a FullFloXF C620 filter using a IntelliFlo VSF Pump.

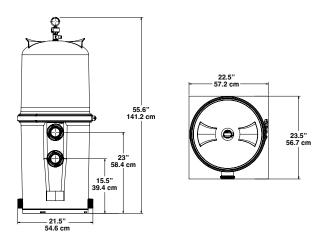
CALIFORNIA PROPOSITION 65 WARNING

▲ WARNING: Cancer and Reproductive Harm.
▲ AVERTISSEMENT: Peut Causer le Cancer et des Dommages au Système Reproducteut.
▲ ADVERTENCIA: Câncer y Daño Reproductivo.
www.p65warnings.ca.gov.

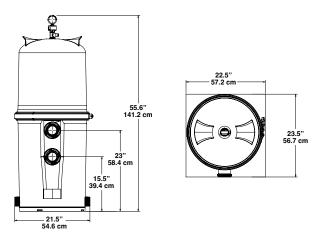
FULLFLOXF° (CONT'D)

HIGH EFFICIENCY FILTERS

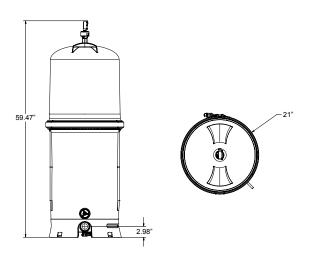
Dimensions and Performance



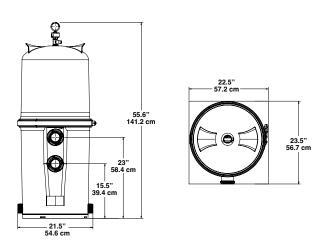
FullFloXF Q-Series



FullFloXF C-Series



FullFloXF FV-Series



FullFloXF F-Series

FNS° PLUS FILTERS

FIBERGLASS REINFORCED POLYPROPYLENE MATERIAL, VERTICAL GRID, D.E.

Featured Highlights

- · Certified to NSF/ANSI Standard 50
- Service-Ease[™] Grid Pack
- Continuous High Flow[™] Internal Air Relief *
- · Top-to-bottom backwash
- · High Flow Manual Air Relief valve
- Tension Control™ Clamp
- 1-1/2 in. bottom clean out port
- 7-1/2 in. centerline bulkhead fittings

FNS Plus filters are fiberglass reinforced polypropylene of advanced chemical resistant materials for strength and reliability. The top manifold design features the Service-Ease grid pack for convenient one-at-a-time grid servicing.

Valve adapters not included.

CALIFORNIA PROPOSITION 65 WARNING

▲ WARNING: Cancer and Reproductive Harm.
▲ AVERTISSEMENT: Peut Causer le Cancer et des Dommages au Système Reproducteur.
▲ ADVERTENCIA: Cáncer y Daño Reproductivo.

www.p65warnings.ca.gov.



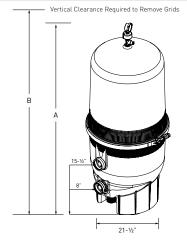
Ordering Information

FNS Plus Filter

								- 9	
Product	Model	Effective Filtration Area	Flow Rate 1	Turnov	er Capacity (In	Gallons)	D.E. Required	Carton Oty	Carton
Troudet	Houel	(Sq. Ft.)	(GPM)	8 Hour	10 Hour	12 Hour	(Lbs.)	our ton Qty.	Wt. (Lbs.)
			F	NS PLUS FILT	ERS				
180006	FNSP24	24	48	23,040	28,800	34,560	2.4	1	60
180007	FNSP36	36	72	34,560	43,200	51,840	3.6	1	70
180008	FNSP48	48	96	46,080	57,600	69,120	4.8	1	80
180009	FNSP60	60	120	57,600	72,000	86,400	6.0	1	90
FNS PLUS VALVE OPTIONS ²									
263079	2 in. PVC Slide valve w/o bulkhead fitting							1	3
261049	2 in. HiFlow valve, no plumbing 1 7								7
261142	2 in. HiFlow valve with plumbing for FNS, FNS Plus, NSP filters 1 11								11
261152	2 in. MPV, thi	readed for FNS, FNS P	lus, NSP filters					1	10
263064	Push pull val	ve, 7-1/2 in. Center, Aln	nond PVC					1	6
261177	1-1/2 in. MPV	, threaded for FNS, FN	IS Plus, NSP filters					1	7
263081	Valve for D.E	., inlet port on bottom,	Pentair 2 in. unions	glued on XF Val	ve			1	12
270100	Valve Adapto	r Kit 2" Black						1	1
271096	Valve Adapto	r Kit 2" White						1	1
			FNS PLUS RE	EPLACEMENT	GRID ELEMEN	ITS			
198080	FNSP24 Element Only Replacement Pack (7 large, 1 small) FNSP48 Element Only Replacement Pack (7 large, 1 small)								
198081	FNSP36 Eler (7 large, 1 sm	ment Only Replacemer nall)	nt Pack		198083	FNSP60 Elei (7 large, 1 sn	ment Only Replac nall)	cement Pack	

- Flow rate is based on 2.0 GPM per sq. ft. of filter area. Actual system flow will depend on plumbing size and other system components.
- Valves must be purchased separately.
- * Integrated continuous High Flow internal air relief is operational only when there is unobstructed flow in the circulating system.

Note: Operating Limits – maximum continual operating pressure of 50 PSI. Pool/spa (bather) applications, maximum operating water temperature (internal filter) 104°F (40°C).



Dimensions and Performance

Certified to NSF/ANSI Standard 50

Dimension Table

Product	A Dim.	B Dim.		
180006	37"	48"		
180007	43"	62"		
180008	49"	74"		
180009	55"	86"		

See pages 410 for replacement parts.

EASYCLEAN™ FILTERS

FIBERGLASS REINFORCED POLYPROPYLENE TANK

TRADEGRADE



The EasyClean Filter features a chemical resistant tank with no-tool servicing and a cored cartridge for easier cleaning. All models are equipped with easy spin-on-unions for plumbing hook-ups.

Featured Highlights

- · Unionized connections
- Integrated continuous High Flow[™]
 Internal Air Relief *
- · Chemical resistant tank body
- Lock ring with spring-loaded safety latches
- · High Flow manual air relief valve
- 1 in. drain and wash out
- · Single piece base and body design

CALIFORNIA PROPOSITION 65 WARNING

▲ WARNING: Cancer and Reproductive Harm.

▲ AVERTISSEMENT: Peut Causer le Cancer et des Dommages au Système Reproducteur.

▲ ADVERTENCIA: Câncer y Daño Reproductivo.

www.p65warnings.ca.gov.

Ordering Information

Dundunt	M - J - I	Effective	Vertical	Flow Rate ²	D.E.	Turnove	er Capacity (In	Gallons)	Carton	Carton
Product	Model	Filtration Area (Sq. Ft.)	Clearance 1	(GPM)	Required	8 Hour	10 Hour	12 Hour	Qty.	Wt. (Lbs.)
	EASYCLEAN FILTERS									
188614	EC60	15	39 in.	60	1.3	28,000	36,000	43,000	1	26
188615	EC90	30	76 in.	90	2.4	43,200	54,000	64,800	1	35

¹ Required clearance to remove filter elements.

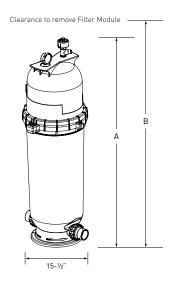
Dimensions and Performance

Note: Actual system flow will depend on plumbing size and other system components.

Note: Pentair does not recommend flow rates above 150 GPM.

* Integrated continuous High Flow internal air relief is operational only when there is unobstructed flow in the circulating system.

Note: Operating Limits – maximum continual operating pressure of 50 PSI. Pool/spa (bather) applications, maximum operating water temperature (internal filter) 104°F (40°C).



Model	A Dim	B Dim
188614	25-1/2 in.	39 in.
188615	40-1/2 in.	76 in.

² Maximum flow rate.

QUAD D.E.° FILTERS

CARTRIDGE STYLE FILTER

Featured Highlights

- Four large-capacity cartridges provide maximum filter surface area for greater dirt-trapping capacity and longer periods between cleanings
- Chemical resistant, fiberglass reinforced polypropylene tank for exceptional strength and long life
- Easily removable cartridge elements make maintenance fast and easy
- The efficient water flow through the Quad D.E. Filter may assist your pump in using less energy

TRADEGRADE

Quad D.E. Filters combine quality filtration with the convenience and easy cleaning features usually found in a cartridge filter. Four easily accessible and removable D.E. cartridges simplify maintenance.



Quad D.E. Filter

CALIFORNIA PROPOSITION 65 WARNING

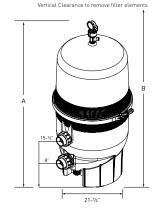
Ordering Information

Product	Madal	Effective Model Filtration Area	Flow Rate	Turnove	er Capacity (In	Gallons)	D.E. Required	lo o	Carton		
Product	riodei	(Sq. Ft.)	(GPM)	8 Hour	10 Hour	12 Hour	(Lbs.)	Carton Qty.	Wt. (Lbs.)		
	QUAD D.E. FILTERS										
188592	Quad D.E. 60	60	120	57,600	72,000	86,400	6.0	1	70		
188593	Quad D.E. 80	80	160	76,800	96,000	115,200	8.0	1	80		
188594	Quad D.E. 100	100	160	76,800	96,000	115,200	10.0	1	90		
QUAD D.E. VALVE OPTIONS 1											
261173	1-1/2 in. MPV, for Triton and Quad D.E. filters (SM 10-3)								3		
263079	2 in. PVC Slide v	alve w/o plumbing,	for D.E. & sand t	filters				1	7		
261049	2 in. HiFlow valve	e, no plumbing						1	11		
261050	2 in. HiFlow w/ pl	lumbing, for Triton a	nd Quad D.E. fil	ters				1	10		
261055	2 in. MPV, for Tri	ton and Quad D.E. t	filters (SM 20-3)					1	5		
263064	Push pull valve,	7-1/2 in. Center, Alm	ond PVC					1	4		
270100	Union Kit, 2 in. I.D. (For no valve assembly)								1		
274426	Adapter Kit, 2-1/2 in. x 2 in.								1		
263080	Valve for D.E., in	let port on bottom, F	Pentair 2 in. unic	ons glued on X	F Valve			1	12		

¹ Valves must be purchased separately.

Certified to NSF/ANSI Standard 50

Product	A Dim.	B Dim.		
188592	43"	62"		
188593	49"	68"		
188594	56"	74"		



Dimensions and Performance

Note: Actual system flow will depend on plumbing size and other system components.

Note: Pentair does not recommend flow rates above 150 GPM.

* Integrated continuous High Flow internal air relief is operational only when there is unobstructed flow in the circulating system.

Note: Operating Limits – maximum continual operating pressure of 50 PSI. Pool/spa (bather) applications, maximum operating water temperature (internal filter) $104^{\circ}F$ ($40^{\circ}C$).

SYSTEM:2™ MODULAR D.E. FILTERS

PLD SERIES FILTERS





System: 2 Modular D.E. Filter PLD Series

Featured Highlights

- Typical Installations Inground pools and inground hot tubs
- Quality Construction Durable two-piece tank housing constructed of rugged ABS thermoplastic to ensure a long-lasting tank life
- Easy Access Posi-Ring Closure provides fast access to tank internals
- Innovative Design The innovative balanced flow design first introduced with the System: 3 Mod Media filter is available in the smaller System:2 filter
- Low Maintenance Complete media coverage combined with shallow pleats means greater dirt holding capabilities, resulting in longer filter cycles and less cleaning
- Modular Filter Tanks Allows for quick change of filter medias without changing the tank

Sta-Rite delivers the benefits of D.E. filtration in a variation of their proven modular media technology. A single replaceable grid delivers improved water quality without the complex workings of other D.E. filters. Contemporary style and matte black finish looks attractive in any pool setting. The small diameter footprint makes the System:2 filter a great fit for new and retrofit installations. Filter includes 2 in. NPT Drain ports, which are provided with reducer bushing and 1-1/2 in. drain plug.

Ordering Information

Product	Effective Filter Area	ter Area at 1–2 GPM		er Capacity (G v Rate x 60 x H		Tank Port	D.E. ² Required	Carton Wt. (Lbs.)
	(Sq. Ft.)	(per Sq. Ft.)	6 Hour	8 Hour	10 Hour	Size	(Lbs.)	W. (LD3.)
		SYSTEM	M:2 MODULA	R D.E. FILTEF	R - PLD SERIES			
PLD50	30	30-60	11–22,000	14-29,000	18-36,000	2 in.	6 ³	37
PLD70	36	36–72	13-26,000	17-35,000	22-43,000	2 in.	4	38

Note: Operating Limits – maximum continual operating pressure of 50 PSI. Pool/spa (bather) applications, maximum operating water temperature (internal filter) 104°F (40°C).

CALIFORNIA PROPOSITION 65 WARNING

▲ WARNING: Cancer and Reproductive Harm.

▲ AVERTISSEMENT: Peut Causer le Cancer et des Dommages au Système Reproducteur.

▲ ADVERTENCIA: Cáncer y Daño Reproductivo.

www.p65warnings.ca.gov.

Based on NSF recommended flow rate for commercial at 1–2 GPM per square foot.

² Do not use more D.E. than shown here. Mixed results with D.E. alternatives.

³ PLD50 requires more D.E. than the PLD70 because of precoat design and flow characteristics.

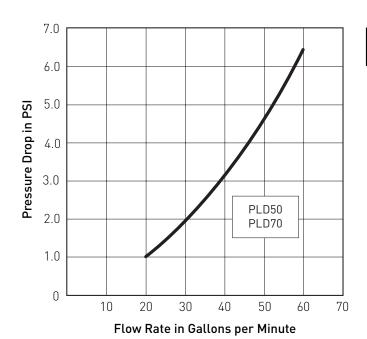
SYSTEM:2™ MODULAR D.E. FILTERS (CONT'D)

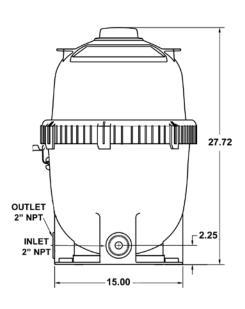
PLD SERIES FILTERS

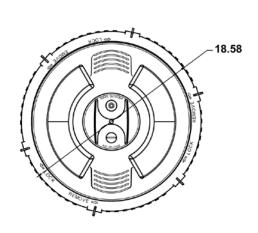
Ordering Information

Product	Description	Carton Weight (Lbs.)
	ACCESSORIES FOR SYSTEM:2 MODULAR D. E. FILTER - PLD SERIES	
27002-0030S	30 sq. ft. Replacement Module for PLD50	10
27002-0036S	36 sq. ft. Replacement Module for PLD70	10
U78-820P	2 in. x 1-1/2 in. Pipe Reducer Bushing	1
27001-0130S	Spring Check Valve	1

Dimensions and Performance







All dimensions shown in inches.

SYSTEM:2™ MODULAR D.E. FILTERS

PLDE SERIES FILTERS





System:2 Modular D.E. Filters PLDE Series

Featured Highlights

- Typical Installations Inground pools and inground hot tubs
- Quality Construction Durable two-piece tank housing constructed of rugged ABS thermoplastic to ensure a long-lasting tank life
- Easy Access Posi-Ring Locking Ring provides easy access to tank internals
- Innovative Design The innovative, balanced-flow design – first introduced with the System 3 Mod Media filter is available in the smaller System:2 filter.
- The small diameter footprint makes the System:2 filter a great fit for new and retrofit installations
- Modular Filter Tanks Allows for quick change of filter medias without changing the tank plumbing

Sta-Rite delivers the benefits of D.E. filtration in a variation of their proven modular media technology. A single replaceable grid delivers improved water quality without the complex workings of other D.E. filters. This innovative one-piece design is fully backwashable and can be plumbed with or without a backwash valve. 2 in. union valves are included for installations electing not to use a backwash valve. For deep-down cleaning, simply remove the filter lid and hose off in place. No more hassle of tearing down the grid assembly for cleaning and servicing. Contemporary style and matte black finish looks attractive in any pool setting.



Ordering Information

Product	Effective Filter Area	Flow Rated ¹ at 1–2 GPM (per Sq. Ft.)		er Capacity (G v Rate x 60 x H		Tank Port Size	D.E. ² Required	Carton Wt. (Lbs.)
	(Sq. Ft.)		6 Hour	8 Hour	10 Hour	Size	(Lbs.)	Wt.(LDS.)
		SYSTEM	1:2 MODULAF	R D.E. FILTER	- PLDE SERI	ES		
PLDE36	36	36–72	13-26,000	17–35,000	22-43,000	2 in.	5.4	38
PLDE48	48	48–96	17–34,000	23-46,000	29-57,600	2 in.	7.2	46
			PLDE VA	LVE OPTION	S 3			
18202-0250	ABS 6-Position \	Valve with Union (Connections –	1-1/2 in. Valve	Port			5
18201-0300	8201-0300 ABS 6-Position Valve with Union Connections – 2 in. Valve Port							
263053	053 VLV Push Pull, 7.81 in. center							
262509	Valve with filter in	nlet port on top, n	o fittings, only	valve				12

Based on NSF recommended flow rate for commercial at 1–2 GPM per square foot.

Note: Operating Limits – maximum continual operating pressure of 50 PSI. Pool/spa (bather) applications, maximum operating water temperature (internal filter) 104°F (40°C).

² Do not use more D.E. than shown here. Mixed results with D.F. alternatives

³ Valves must be purchased separately.

SYSTEM:2™ MODULAR D.E. FILTERS (CONT'D)

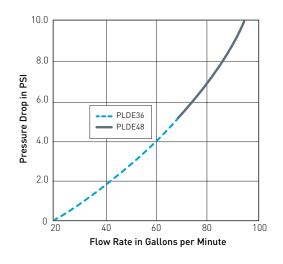
PLDE SERIES FILTERS

Ordering Information

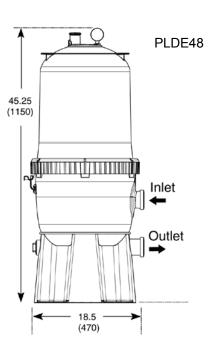
Product	Description	Carton Weight (Lbs.)
	ACCESSORIES FOR SYSTEM:2 MODULAR D.E. FILTER - PLDE SERIES	
27002-0036S	36 sq. ft. Replacement Module for PLD50, PLDE36	10
27002-0048S	48 sq. ft. Replacement Module for PLDE48	11
PKG 188Z	2 in. Union Half x 2 in. Slip - Package of 2	1
77703-0101	2 in. Union Half x 1-1/2 in. Slip - Package of 2	1

Dimensions and Performance

PLDE SERIES FILTER PERFORMANCES								
PLDE36	35,000	36	54	5.4				
PLDE48	46,000	48	72	7.2				



All dimensions shown in inches. 36 (914) 7-13/16 (198) 9-3/16 (233) 18.5 (470)



SYSTEM: 3° D.E. FILTERS

SD SERIES FILTERS





System:3 D.E. Filters SD Series

Featured Highlights

- Typical Installations Inground pools, inground hot tubs, and water features
- Quality Construction Durable two-piece tank housing constructed of Dura-Glas[™], Sta-Rite's glass-reinforced composite resin
- Easy Access Posi-Lok™ Clamps provides easy access to tank internals
- Innovative Design 2 in. plumbing throughout combined with Sta-Rite's rectangular grid system provides D.E. filtration
- Low Maintenance Easy backwash capabilities means less manual cleaning of the grids
- Dual Drain Plugs Side plug assembly includes 1-1/2 in. NPT port for direct discharge plumbing
- Sleek Looks Contemporary style and matte black finish looks attractive in any pool setting

D.E. is now more practical for all backyard pools as well. System: 3 brings you the proven performance of Sta-Rite's diatomaceous earth media in an easy-to-operate filter.

Ordering Information

Product	Effective Filter Area	Flow Rated ¹ at 1–2 GPM		er Capacity (G v Rate x 60 x H		Tank Port	D.E. ² Required	Carton Wt. (Lbs.)		
	(Sq. Ft.)	(per Sq. Ft.)	6 Hour	8 Hour	10 Hour	Size	(Lbs.)	Wt. (LDS.)		
		S	YSTEM : 3 D. E	. FILTERS - SI	D SERIES					
S7D75	37	37–74	13-27,000	18-36,000	22-44,000	2 in.	3.7	112		
S8D110	53	53–106	19-38,000	26-51,000	32-64,000	2 in.	5.3	136		
	SD SERIES VALVE OPTIONS ³									
18202-0150	ABS 6-Position	Valve with Union (Connections –	1-1/2 in. Valve	Port			5		
18201-0200	ABS 6-Position	Valve with Union (Connection – 2	in. Valve Port				8		
263053	VLV Push Pull, 7	'.81 in. center						12		
262508	Sta-Rite version adapters glued of	for System 3 D.E.	and Sand, inle	et on bottom, v	vith Sta-Rite off	set		12		
	,	ACCESSORIES F	OR SYSTEM	:3 MODULAR	D. E. FILTER - S	SD SERIES				
25021-1021	DE Conversion I	Kit – S7D75 - Grid	Assembly and	Valve Sold se	parately (new v	alve may be	e required)	18		
25021-1025	DE Conversion I	Kit – S8D110 - Gri	d Assembly an	d Valve Sold s	eparately (new	valve may b	pe required)	20		

Based on NSF recommended flow rate for commercial at 1–2 GPM per square foot.

CALIFORNIA PROPOSITION 65 WARNING

▲ WARNING: Cancer and Reproductive Harm.
▲ AVERTISSEMENT: Peut Causer le Cancer et des Dommages au Système Reproducteur ADVERTENCIA: Cáncer y Daño Reproductivo.

www.p65warnings.ca.gov.

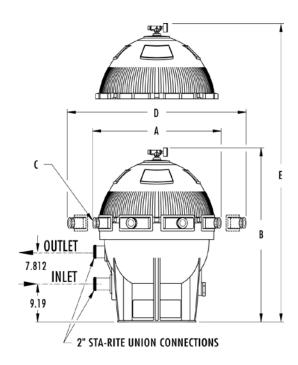
Note: Operating Limits – maximum continual operating pressure of 50 PSI. Pool/spa (bather) applications, maximum operating water temperature (internal filter) $104^{\circ}F$ ($40^{\circ}C$).

² Do not use more D.E. than shown here. Mixed results with D.E. alternatives.

³ Valves must be purchased separately.

SYSTEM: 3° D.E. FILTERS (CONT'D)

SD SERIES FILTERS



DIMENSION

Catalog Number	Α	В	С	D	E	
S7D75	28-1/2	42	7	36	50	
S8D110	32-1/2	42-1/4	8	40	50	_

A = width

B = height

C = number of clamps

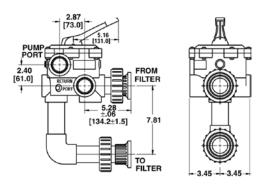
D = area (width) needed to take off clamps

E = area (height) needed to remove top half of tank

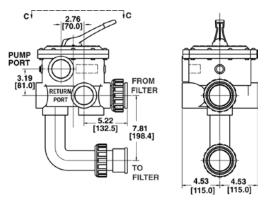
All dimensions shown in inches.

Dimensions and Performance

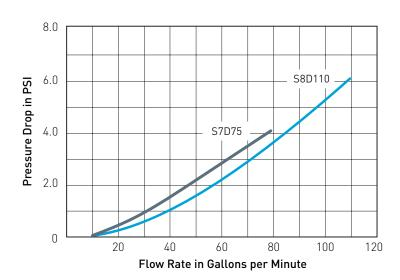
18202-0150 1-1/2 in. MULTIPORT VALVE



18201-0200 2 in. MULTIPORT VALVE



All dimensions shown in inches.



See page 416-417 for replacement parts.

SYSTEM: 3° MODULAR D.E. FILTERS

SMD SERIES FILTERS







System: 3 Modular D.E. Filters SMD Series

Featured Highlights

- Typical Installations Inground pools, inground hot tubs, and water features
- Quality Construction Durable two-piece tank housing constructed of Dura-Glas[™], Sta-Rite's glass-reinforced composite resin
- Easy Access Posi-Lok™ Clamps provides easy access to tank internals
- Modular Filter Tanks Allows for quick change of filter medias without changing the tank
- Low Maintenance Easy backwash capabilities means less manual cleaning of the grids
- Dual Drain Plugs Side plug assembly includes 1-1/2 in.
 NPT port for direct discharge plumbing
- Sleek Looks Contemporary style and matte black finish looks attractive in any pool setting


Sta-Rite is proud to bring you the proven technology of System: 3 Modular Media into the world of D.E. With balanced flow and integral manifold design, the System: 3 Modular D.E. filter brings pool filtration to new heights. Available in 2 sizes, 60 and 72 sq. ft., System: 3 Modular Media D.E. filtration will bring years of sparkling water to your customer's pool or spa. For cleaning, simply remove filter lid and hose off in place. No more hassle of tearing down the grid assembly for cleaning and servicing. The balanced flow design allows for a constant D.E. cake on the entire module, assuring full optimization of the module and longer cycles between cleanings.

Ordering Information

Product	Effective Filter Area	Flow Rated ¹ at 1–2 GPM		er Capacity (G v Rate x 60 x H		Tank Port	D.E. Required (Lbs.)	Carton Wt. (Lbs.)		
	(Sq. Ft.)	(per Sq. Ft.)	6 Hour	8 Hour	10 Hour	Size	(Lbs.)	Wt. (LDS.)		
		SYSTE	M:3 MODULAF	R D.E. FILTERS	S - SMD SERIES	3				
S7MD60	60	60–120	21-32,400	28-43,200	36-54,000	2 in.	9	115		
S7MD72	72	72–144	25-38,880	34-51,800	43-64,800	2 in.	11	117		
	SMD SERIES VALVE OPTIONS									
18201-0300	ABS 6-Position V	alve with Union (Connections –	2 in. Port Valve	e			8		
263053	VLV Push Pull, 7.5	81 in. center						12		
	AC	CCESSORIES F	OR SYSTEM:	3 MODULAR I	D.E. FILTER - SI	MD SERIES				
25023-0160S	60 sq. ft. Replace	ment D.E. Eleme	ent					20		
25023-0172S	72 sq. ft. Replace	ment D.E. Eleme	ent					21		
PKG 188Z	PKG 188Z Union x 2 in. Slip Adapter – Pkg. of 2							1		
PKG 189 Union x 2 in. FPT Adapter – Pkg. of 2							1			
23910-1100S	System 3 Modula	r D.E. Conversio	n Kit (replacem	ent element re	equired; new val	ve may be r	equired)	3		

 $^{^{\}rm 1}\,$ Based on NSF recommended flow rate for commercial at 1–2 GPM per square foot.

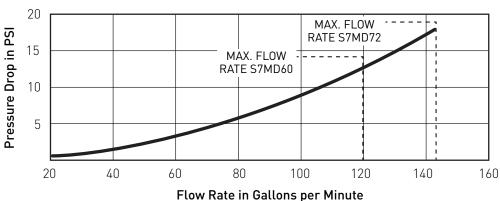
Note: Operating Limits – maximum continual operating pressure of 50 PSI. Maximum operating water temperature (internal filter) 104°F (40°C).



SYSTEM: 3° MODULAR D.E. FILTERS (CONT'D)

SMD SERIES FILTERS

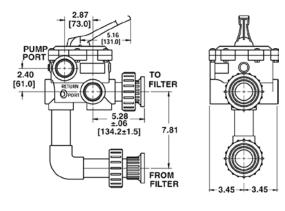
Dimensions and Performance



D
A
INLET
7.812
OUTLET
9.19

2" STA-RITE UNION CONNECTIONS

18201-0300 2 in. MULTIPORT VALVE Certified to NSF/ANSI Standard 50



18201-0300 2 in. SLIDE VALVE

DIMENSION

Catalog Number	Α	В	С	D	E	
S7MD60	28-1/2	42	7	36	50	
S7MD72	28-1/2	42	7	36	50	_

A = width

B = height

C = number of clamps

D = area (width) needed to take off clamps

E = area (height) needed to remove top half of tank

All dimensions shown in inches.

D.E. SEPARATION TANK 100



Featured Highlights

Quarter turn locking-ring provides quick and easy access for removing debris bag. Offers 2 x 2-1/2 inch unionized fittings. Debris bag holds up to 10 lbs of D.E.

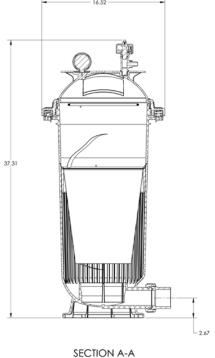
CALIFORNIA PROPOSITION 65 WARNING

▲ WARNING: Cancer and Reproductive Harm.
 AVERTISSEMENT: Peut Causer le Cancer et des Dommages au Système Reproducteur.
 ADVERTENCIA: Cáncer y Daño Reproductivo. www.p65warnings.ca.gov.

Ordering Information

Product	Pipe For Filters	Connections	Carton Wt. (Lbs.)						
	D.E. SEPARATION TANK								
300005	100 sq. ft.	2 x 2-1/2 in. SLIP	30						

Dimensions and Performance



TRITON° II, TAGELUS° & SAND DOLLAR° FILTERS

WITH CLEARPRO TECHNOLOGY®

Featured Highlights

- · All the same, great features of the Triton II, Tagelus and Sand **Dollar Filters**
- · Helps improve water quality
- · Max water temperature for Sand Dollar is 95° F

CALIFORNIA PROPOSITION 65 WARNING

▲ WARNING: Cancer and Reproductive Harm.

▲ AVERTISSEMENT: Peut Causer le Cancer et des Dommages au Système Reproducteur.

▲ ADVERTENCIA: Cáncer y Daño Reproductivo. www.p65warnings.ca.gov.



Triton II Filter (Unions not included)



Tagelus Filter

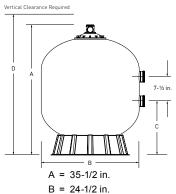
Sand Dollar Filter

Ordering Information

		Effective	Max.	Flow	Turno	er Capacity	(In Gal.)	Filter M	<u>1edia</u>	AII	d Ctn Uty. Wt.	Ct-
Product Mo	Model	Filtration Area (Sq. Ft.)	Press (PSI)	Rate (GPM)	8 Hour	10 Hour	12 Hour	Pea Gravel Required (Lbs.)	Sand Req'd (Lbs.)	Sand Req'd (Lbs.)		Wt.
					TRITO	N II SAND FI	LTERS					
140212	TR 60	3.14	50	63	30,240	37,800	45,360	75	250	325	1	40
					TAG	ELUS FILTE	ERS					
145201	TA 60D	3.1	50	60	28,800	36,000	43,200	N/A	N/A	325	1	30
145389*	TA 60D	3.1	50	60	28,800	36,000	43,200	N/A	N/A	325	1	30
					SAND	DOLLAR FI	LTERS					
145300	SD 80	3.5	50	75	36,000	45,000	54,000	N/A	N/A	350	1	76
145388*	SD80	3.5	50	75	36,000	45,000	54,000	N/A	N/A	350	1	76
145390	CFII26 w 2" Hybrid VIv											

^{*} with 2 in. valve

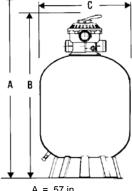
Triton II Side Mount Filter



C = 13-5/8 in.

D = 37-1/2 in.

Tagelus Top Mount Filter



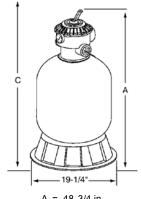
A = 57 in.

B = 42-1/2 in.

C = 24-1/2 in.

Dimensions and Performance

Sand Dollar Top Mount Filter



A = 48-3/4 in.

C = 65-3/4 in.

SAND DOLLAR® TOP MOUNT FILTER

THERMOPLASTIC TANK WITH CLAMP STYLE MULTIPORT VALVE

TRADEGRADE



Sand Dollar Top Mount Filter

Featured Highlights

- · Six-position, top-mounted multiport valve
- · Combination water and sand drain makes servicing and winterizing fast and easy

The one piece Sand Dollar filter features a clamp style, six-position multiport valve. Special lateral design provides flow characteristics and extended filter cycles to aid economical operation.

* Max water temperature for Sand Dollar 95° F

CALIFORNIA PROPOSITION 65 WARNING

▲ WARNING: Cancer and Reproductive Harm. ▲ AVERTISSEMENT: Peut Causer le Cancer et des Dommages au Système Reproducteur. ▲ ADVERTENCIA: Cáncer y Daño Reproductivo. www.p65warnings.ca.gov.

Ordering Information

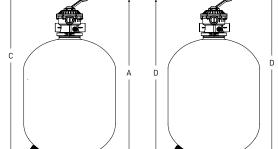
5			Max.	Flow Rate	Turnover Capacity (In Gallons)			All Sand	Carton	Carton Wt.
Product Model	Model	(Sq. Ft.)	Pressure (PSI)	(GPM)	8 Hour	10 Hour	12 Hour	Required (Lbs.)	Qty.	Wt. (Lbs.)
				SAND DOL	LAR FILTE	ERS				
145315	SD 35	1.4	30	35	16,800	21,000	25,200	100	1	22
145320	SD 40	1.8	35	40	19,200	24,000	28,800	150	1	24
145322	SD 60	2.3	40	60	28,800	36,000	43,200	250	1	28
145367	SD 70	3.15	50	70	33,600	42,000	54,000	300	1	58
145333	SD80	3.5	50	75	36,000	45,000	54,000	350	1	76
145386*	SD80 2 in.	3.5	50	75	36,000	45,000	54,000	350	1	76

Dimensions and Performance

19-1/4" Models SD-40 - SD 80

(Base diameter)

* with 2 in. valve



Clearance to remove valve and internal piping

(No base)

DIMENSION TABLE

Model	A DIM.	B DIM.	C DIM.	D DIM.	E DIM.
SD 35	33-1/2 in.	16-1/2 in.	37 in.	30-3/4 in.	34-1/4 in.
SD 40	37-3/4 in.	19-1/2 in.	46-1/4 in.	35 in.	43-1/2 in.
SD 60	43-3/4 in.	22-1/2 in.	52-1/2 in.	40-3/4 in.	49-1/4 in.
SD 70	46-1/4 in.	24 in.	57 in.	43-1/4 in.	53-3/4 in.
SD 80	48-3/4 in.	26 in.	65-3/4 in.	45-5/8 in.	62-1/2 in.

TAGELUS® TOP MOUNT FILTER

FIBERGLASS TANK WITH MULTIPORT VALVE, CLAMP STYLE

Featured Highlights

- · Special lateral design provides flow characteristics and extended filter cycles to aid economical operation
- · Maximum Operating Pressure 50 psi
- · Combination water and sand drain makes servicing and winterizing fast and easy
- 40 and 60D models standard with plastic clamp

Our process creates a one-piece, fiberglass reinforced tank with strength and durability. Tagelus filters are equipped with a six-position, clamp style, top-mounted multiport valve.

CALIFORNIA PROPOSITION 65 WARNING

▲ WARNING: Cancer and Reproductive Harm. AVERTISSEMENT: Peut Causer le Cancer et des Dommages au Système Reproducteur. ▲ ADVERTENCIA: Cáncer y Daño Reproductivo. www.p65warnings.ca.gov.

with 2 in. valve

TA60D

TRADEGRADE

Tagelus Top Mount Filter (Unions sold separately)

Ordering Information

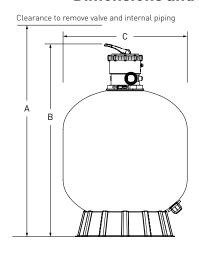
Product	Model	Effective Filtration Area	Flow Rate	Turnove	r Capacity (In	Gallons)	All Sand Required	Carton Oty.	Carton
	riodei	(Sq. Ft.)	(GPM)	8 Hour	10 Hour	12 Hour	(Lbs.)		Wt. (Lbs.)
				TAGELUS FI	LTERS				
144126	TA 40D	1.8	40	19,200	24,000	28,800	175	1	30
145241	TA 60D	3.1	60	28,800	36,000	43,200	325	1	38
145240	TA 100D	4.9	100	48,000	60,000	72,000	600	1	78
145385*	TA60D(2)	3.1	60	28,800	36,000	43,200	325	1	38

Note: Operating Limits - maximum continual operating pressure of 50 PSI. Maximum operating water temperature (internal filter) 104°F (40°C). Unions shown in product image above sold separately.

DIMENSION TABLE

L	MODEL	A. DIM.	B DIM.	C DIM.
	TA 40D	47 in.	37 in.	19-1/2 in.
	TA 60D	57 in.	42-1/2 in.	24-1/2 in.
	TA 100D	65-1/2 in.	47-1/4 in.	30-1/2 in.

Dimensions and Performance



^{*} with 2 in. valve

TRITON° II SIDE MOUNT FILTERS

FIBERGLASS SAND FILTER WITHOUT VALVES

TRADEGRADE



Triton II Side Mount Filter (Unions not included)

The original and still the industry standard. Our process creates a one-piece, fiberglass reinforced tank with UV resistant surface finish for years of strength and durability. This method locks in fiberglass, preventing fibers from "blooming" under harsh conditions.

Featured Highlights

- Heavy-duty closure provides easy inspection, and features an easy-to-read pressure gauge with air relief valve
- Swing-away diffuser allows instant access to sand and all internal parts
- · All internal parts are threaded for ease of service
- · Internal air bleed
- Bulkhead connectors are threaded for easy installation and service
- Combination sand and water drain makes servicing and winterizing fast and easy
- · Maximum Operating Pressure 50 psi

CALIFORNIA PROPOSITION 65 WARNING

Ordering Information

		Effective	Flow	Turno	over Capacity (In Gal.)	<u>Filter Media</u>		All		
Product	Model	Filtration Area (Sq. Ft.)	Rate (GPM Comm)	8 Hour	10 Hour	12 Hour	Pea Gravel Req'd (Lbs.)	Sand Req'd (Lbs.)	Sand Req'd (Lbs.)	Ctn Qty.	Ctn Wt. (Lbs.)
				Т	RITON II SAN	D FILTERS					
140236	TR 40	1.92	38	18,240	22,800	27,360	50	125	175	1	25
140264	TR 60	3.14	63	30,240	37,800	45,360	75	250	325	1	40
140210	TR 100	4.91	74	35,520	44,400	53,280	150	450	600	1	65
140243	TR 140	7.06	106	50,880	63,600	76,320	275	650	925	1	75
				TR	ITON II VALVE	OPTIONS 1					
261173	1-1/2 in. MF	PV, for sand fi	Iters (SM 10-3)						1	6
263079	2 in. PVC S	Slide valve w/o	plumbing, for	D.E. & sand	d filters					1	3
261049	2 in. HiFlov	valve, no plu	umbing							1	7
261050	2 in. HiFlow w/ plumbing, for sand filters									1	11
261055	2 in. MPV, for sand filters (SM 20-3)									1	10
263064	Push Pull 7-1/2 in. Center Valve, Almond PVC										5
263080	Valve for S	and and Quad	d D.E., inlet po	rt on top, Pe	entair 2 in. unio	ns glued on X	F Valve			1	10

Note: Operating Limits – maximum continual operating pressure of 50 PSI. Maximum operating water temperature (internal filter) 104°F (40°C).

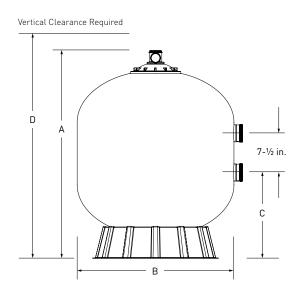
¹ Valves must be purchased separately.

TRITON° II SIDE MOUNT FILTERS (CONT'D)

FIBERGLASS SAND FILTER WITHOUT VALVES

Dimensions and Performance

Certified to NSF/ANSI Standard 50



DIMENSION TABLE

MODEL	A. DIM.	B DIM.	C DIM.	D DIM.
TR 40	30 -1/2 in.	19 -1/2 in.	10 -3/4 in.	32 -1/2 in.
TR 50	34 -3/4 in.	21 -1/2 in.	11-7/8 in.	36-3/4 in.
TR 60	35 -1/2 in.	24- 1/2 in.	13-5/8 in.	37 -1/2 in.
TR 100	39 -3/4 in.	30 -1/2 in.	16- 1/4 in.	41 -3/4 in.
TR 140	45-1/4 in.	36- 1/2 in.	18 <i>-</i> 3/4 in.	47 -1/4 in.

CRISTAL-FLO™ II TOP-MOUNT FILTERS

HIGH RATE SAND FILTERS





Cristal-Flo II
Top-Mount Filters

Featured Highlights

- Quality Construction Durable one-piece extra-thick molded polyethylene tank
- 6-Position Valve Allows you to perform all necessary water movement functions.
- Large Drain Plug Large drain plug is easy to get at for removing and installing by hand or with tools if required
- Sleek Looks Contemporary style with a textured black finish that provides great performance in all weather conditions
- Innovative Integrated continuous High Flow[™] Internal Air Relief *

For residential inground or aboveground swimming pools requiring turnover through 54,000 gallons, at flow rates up to 20 GPM for 8 to 10 hours. Permanent media high rate sand filters in 16 in., 19 in., 22 in., 24 in. and 26 in. diameter models accommodate large and small pools, offering a combination of performance, durability and ease of maintenance. Corrosion-resistant, one-piece, extra-thick molded polyethylene tank assures long service life. Top-mounted, corrosion-resistant multiport selector valve included. Also includes a convenient tank winterizing drain and continuous air relief system. *Max Operating Temp 95°F

CALIFORNIA PROPOSITION 65 WARNING

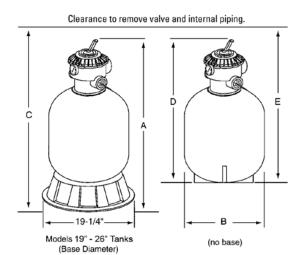
▲ WARNING: Cancer and Reproductive Harm.
 ▲ AVERTISSEMENT: Peut Causer le Cancer et des Dommages au Système Reproducteur.
 ▲ ADVERTENCIA: Câncer y Daño Reproductivo.
 www.p65warnings.ca.gov.

Ordering Information

Product	Effective Filtration Area	Max. Pressure	Flow Rate	Turnover Capacity (In Gallons)			All Sand Required	Carton	Carton Wt.
Troduct	(Sq. Ft.)	(PSI)	(GPM)	8 Hour	10 Hour	12 Hour	(Lbs.)	Qty.	(Lbs.)
			CRIS	TAL-FLO II	FILTERS				
145359	1.4	30	35	16,800	21,000	25,200	100	1	22
145360	1.8	35	40	19,200	24,000	28,800	150	1	24
145361	2.3	40	60	28,800	36,000	43,200	250	1	28
145362	3.15	50	70	33,600	42,000	54,000	300	1	58
145363	3.5	50	75	36,000	45,000	54,000	350	1	76
145387*	3.5	50	75	36,000	45,000	54,000	350	1	76

* with 2 in. valve

Dimensions and Performance



DIMENSION TABLE

Model	A DIM.	B DIM.	C DIM.	D DIM.	E DIM.
145359	33-1/2 in.	16-1/2 in.	37 in.	30-3/4 in.	34-1/4 in.
145360	37-3/4 in.	19-1/2 in.	46-1/4 in.	35 in.	43-1/2 in.
145361	43-3/4 in.	22-1/2 in.	52-1/2 in.	40-3/4 in.	49-1/4 in.
145362	46-1/4 in.	24 in.	57 in.	43-1/4 in.	53-3/4 in.
145363	48-3/4 in.	26 in.	65-3/4 in.	45-5/8 in.	62-1/2 in.
145387	48-3/4 in.	26 in.	65-3/4 in.	45-5/8 in.	62-1/2 in.

^{*} Integrated continuous High Flow internal air relief is operational only when there is unobstructed flow in the circulating system.

See page 425 for replacement parts.

SYSTEM: 3° SAND FILTERS

SS SERIES FILTERS



Featured Highlights

- Typical Installations Inground pools, inground hot tubs, and water features
- Quality Construction Durable two-piece tank housing constructed of Dura-Glas[™], Sta-Rite's glass-reinforced composite resin
- Innovative Design The innovative design of the System: 3 tank combined with the lateral/hub assembly produces a balanced flow of water and deeper sand bed penetration
- Dual Drain Plugs Side plug helps make sand removal easy, while the bottom plug comes with integral screen for easy draining without the loss of sand
- Sleek Looks Contemporary style and matte black finish looks attractive in any pool setting



System:3 Sand Filters SS Series


System: 3 brings you the proven performance of Sta-Rite's sophisticated sand filter hydraulics in an easier-to-operate filter. Highly efficient, its sophisticated design yields a uniform flow pattern through a deeper sand bed. Modular filter tanks allows for quick change of filter medias without changing the tank. Contemporary style and matte black finish looks attractive in any pool setting.

Ordering Information

Product	Filter Area (Sq. Ft.)	Flow Rated 1 at 15–20 GPM		r Capacity (Ga Rate x 60 x Ho		Tank Port Size	Sand ² Required	Carton Wt.(Lbs.)
		(per Sq. Ft.)	6 Hour	8 Hour	10 Hour		(Lbs.)	
		S	SYSTEM:3 SAN	ND FILTERS -	SS SERIES			
S7S50	2.4	36-48	13-17,000	17–23,000	22-29,000	2 in.	200	103
S8S70	3.4	51–68	18-25,000	25-33,000	31-41,000	2 in.	300	121
			SS SERIES	VALVE OPT	IONS 3			
18202-0150	ABS 6-Position	Valve with Union 0	Connections – 1	I-1/2 in. Valve	Port			5
18201-0200	ABS 6-Position	Valve with Union 0	Connections – 2	in. Valve Por	t			8
263053	VLV Push Pull,	7.81 in. center						4
262508	FullFloXF for S	ystem 3 D.E. and S	and, inlet on bo	ottom, with Sta	-Rite offset a	dapters glued	on	10
			ACCESSOR	RIES FOR SS	SERIES			
ノカロノコーノロノコ	Sand Conversion required)	n Kit – S7S50 - Coll	ector Assembly	y and Valve So	old Separately	(new valve m	ay be	5
/50/1-/0/5	Sand Conversion required)	n Kit – S8S70 - Coll	ector Assembly	y and Valve So	old Separately	(new valve ma	ay be	6

Based on NSF recommended flow rate for commercial at 15–20 GPM per square foot.

Note: Operating Limits – maximum continual operating pressure of 50 PSI. Pool/Spa (bather) applications, maximum water temperature (internal filter) $104^{\circ}F$ ($40^{\circ}C$).



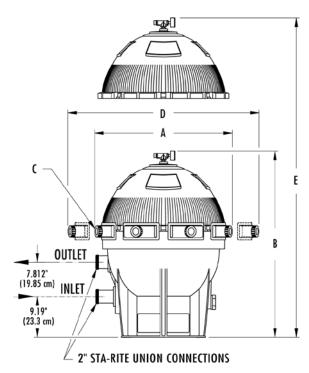
 $^{^2\,}$ Use only #20 white quartz silica sand, size range 0.40–0.55 mm; 12 in. to 15 in. sand bed depth required.

³ Valves must be purchased separately.

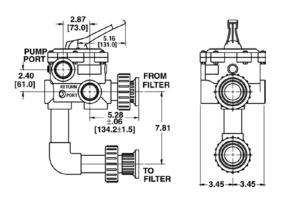
SYSTEM: 3° SAND FILTERS (CONT'D)

SS SERIES FILTERS

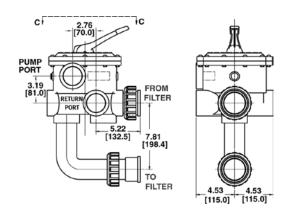
Dimensions and Performance



18202-0150 1-1/2 in. MULTIPORT VALVE



18201-0200 2 in. MULTIPORT VALVE



DIMENSION

Catalog Number	Α	В	С	D	E
S7S50	28-1/2	42	7	36	50
S8S70	32-1/2	42-1/4	8	40	50

A = width

B = height

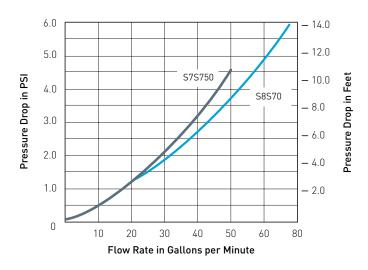
C = number of clamps

D = area (width) needed to take off clamps

E = area (height) needed to remove top half of tank

All dimensions shown in inches.

All dimensions shown in inches.



STARK™ SS SERIES FILTERS

HORIZONAL SAND FILTRATION SYSTEMS

Featured Highlights

- · All vessel models are NSF 50 certified
- End-manways provide easy access for service and maintenance
- Schedule 80 Face Piping is fully assembled in our factory for ease of installation
- Stark valves and several control options make backwashing simple
- Unparalleled tank construction and exterior all-weather coating

CALIFORNIA PROPOSITION 65 WARNING

▲ WARNING: Cancer and Reproductive Harm.
▲ AVERTISSEMENT: Peut Causer le Cancer et des Dommages au Système Reproductur.
▲ ADVERTENCIA: Cáncer y Daño Reproductivo.

www.p65warnings.ca.gov.

***200784**
***200784**
***200784**
***200784**
***200784**
***200784**
***200784**
***200784**
***200784**
***200784**
***200784**
***200784**
***200784**
***200784**
***200784**
***200784**
***200784**
***200784**
***200784**
***200784**
***200784**
***200784**
***200784**
***200784**
***200784**
***200784**
***200784**
***200784**
***200784**
***200784**
***200784**
***200784**
***200784**
***200784**
***200784**
***200784**
***200784**
***200784**
***200784**
***200784**
***200784**
***200784**
***200784**
***200784**
***200784**
***200784**
***200784**
***200784**
***200784**
***200784**
***200784**
***200784**
***200784**
***200784**
***200784**
***200784**
***200784**
***200784**
***200784**
***200784**
***200784**
***200784**
***200784**
***200784**
***200784**
***200784**
***200784**
***200784**
***200784**
***200784**
***200784**
***200784**
***200784**
***200784**
***200784**
***200784**
***200784**
***200784**
***200784**
***200784**
***200784**
***200784**
***200784**
***200784**
***200784**
***200784**
***200784**
***200784**
***200784**
***200784**
***200784**
***200784**
***200784**
***200784**
***200784**
***200784**
***200784**
***200784**
***200784**
***200784**
***200784**
***200784**
***200784**
***200784**
***200784**
***200784**
***200784**
***200784**
***200784**
***200784**
***200784**
***200784**
***200784**
***200784**
***200784**
***200784**
***200784**
***200784**
***200784**
***200784**
***200784**
***200784**
***200784**
***200784**
***200784**
***200784**
***200784**
***200784**
***200784**
***200784**
***200784**
***200784**
***200784**
***200784**
***200784**
***200784**
***200784**
***200784**
***200784**
***200784**
***200784**
***200784**
***200784**
***200784**
***200784**
***200784**
***200784**
***200784**
***200784**
***200784**
***200784**
***200784**
***200784**
***200784**
***20078



The Stark SS Series Filter Systems are designed with ease of installation, maintenance and minimal floor space in mind. Vessels are side-by-side, with manway access on the ends and all piping above the vessel(s). All piping ships fully solvent-welded and preassembled to ensure fit. 100 psi vessel pressure rating.

Ordering Information

					CAPAC	ITY INFORMA	ATION				_	
# Tanks	*System Number	Tank Size	Filtration Area (Sq. Ft.)	Flow (GPM) 12 gpm/sf	Flow (GPM) 15 gpm/sf	Backwash Valve Size/Type	'W'	'L'	'Hs'	Total Media (cu ft)	Operating Weight (lbs.)	Shipping Weight (Ibs.)
	RS1-60-04	36" x 60"	13.5	162	203	4"	38"	63"	68"	15.5	4,600	845
	RS1-72-04	36" x 72"	17.2	206	258	4"	38"	75"	68"	19.0	5,500	915
1	SS1-48-04	42" x 48"	12.8	154	192	4"	44"	51"	74"	16.5	4,900	805
	SS1-72-06	42" x 72"	20.0	240	300	6"	44"	75"	86"	26.0	7,500	1,105
	SS1-96-06	42" x 96"	27.0	324	405	6"	44"	99"	86"	36.0	9,800	1,240
	RS2-60-06	36" x 60"	27.0	324	405	4"	77"	63"	70"	31.0	9,400	1,650
	RS2-72-06	36" x 72"	34.4	413	516	4"	77"	75"	70"	38.0	11,000	1,830
2	SS2-48-06	42" x 48"	25.6	307	384	4"	90"	51"	76"	33.0	10,000	1,650
	SS2-72-06	42" x 72"	40.0	480	600	6"	90"	75"	87"	52.0	14,800	2,060
	SS2-96-06	42" x 96"	54.0	648	810	6"	90"	99"	87"	72.0	19,400	2,380
	RS3-60-06	36" x 60"	40.5	486	608	4"	116"	63"	70"	46.5	14,200	2,420
	RS3-72-06	36" x 72"	51.6	619	774	4"	116"	75"	70"	57.0	16,800	2,670
3	SS3-48-06	42" x 48"	38.4	648	576	4"	136"	51"	76"	49.5	14,900	2,420
	SS3-72-08	42" x 72"	60.0	720	900	6"	136"	75"	88"	78.0	22,400	3,140
	SS3-96-08	42" x 96"	81.0	972	1215	6"	136"	99"	88"	108.0	29,400	3,620
	RS4-60-06	36" x 60"	54.0	648	810	4"	155"	63"	70"	62.0	18,900	3,200
	RS4-72-08	36" x 72"	68.8	826	1032	4"	155"	75"	76"	76.0	22,300	3,560
4	SS4-48-06	42" x 48"	51.2	614	768	4"	182"	51"	76"	66.0	19,900	3,200
	SS4-72-08	42" x 72"	80.0	960	1200	6"	182"	75"	88"	104.0	30,200	4,470
	SS4-96-10	42" x 96"	108.0	1296	1620	6"	182"	99"	88"	144.0	39,900	5,145
5	SS5-72-10	42" x 72"	100.0	1200	1500	6"	229"	75"	88"	130.0	38,400	5,650
,	SS5-96-10	42" x 96"	135.0	1620	2025	6"	229"	99"	88"	180.0	49,900	6,450
6	SS6-72-10	42" x 72"	120.0	1440	1800	6"	275"	75"	88"	156.0	46,000	6,800
U	SS6-96-12	42" x 96"	162.0	1944	2430	6"	275"	99"	97"	216.0	60,800	7,900

STARK™ SS SERIES FILTERS (CONT'D)

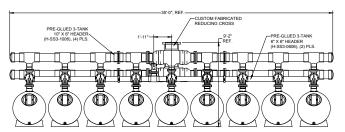
HORIZONAL SAND FILTRATION SYSTEMS

Dimensions and Performance



Shell & Winding: Robust Dual-Wall Construction for piece of mind and long service life. Entire vessel including domes is wound on a computer-controlled, multi-axis machine.

Custom Systems Available for your Application.



SS Series Systems Include:

- Manway viewport standard on all Stark tanks
- Stark backwash valves (1 per tank)
- · Pre-glued piping utilizing grooved couplings
- Stark diaphragm-style priority valve (on dual-tank systems)

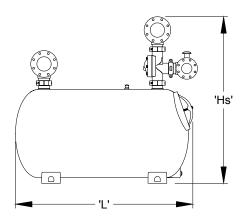
With Fully Automatic (CA100) Control Option

- · Effluent Flow Sensor/Saddle
- Temperature Probe

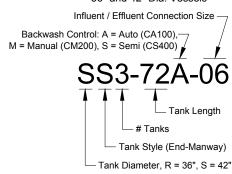
Additional Adders

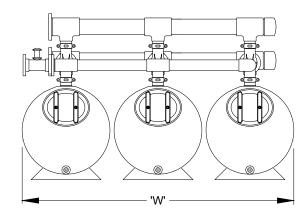
- Pressure Booster System (PBS01)
- · Manual or Motorized Butterfly backwash
- · Throttling valve for 3+ tank systems
- · Advanced backwash controls

Certified to NSF/ANSI Standard 50



SS Series System Numbering 36" and 42" Dia. Vessels





Notes:

- . Standard header sizing shown is based on 10 fps max. at 15 gpm per sq. ft.
- For more dimensional detail, consult the appropriate Cut Sheet in our Design Manual.
- For special requirements including non-standard header sizes / locations and systems consisting of more vessels than shown, please contact our Applications Engineering at PoolApplicationRFQ@pentair.com.

CALIFORNIA PROPOSITION 65 WARNING

▲ WARNING: Cancer and Reproductive Harm.

▲ AVERTISSEMENT: Peut Causer le Cancer et des Dommages au Système Reproducteur.

▲ ADVERTENCIA: Cáncer y Daño Reproductivo.

www.p65warnings.ca.gov.

STARK™ S SERIES FILTERS

HORIZONAL SAND FILTRATION SYSTEMS





Featured Highlights

- · All vessel models are NSF certified
- · Solid composite construction does not employ a bladder
- Vessels can be stacked to minimize footprint. Designed for Seismic Zone 4 loading with additional supports or braces
- · Vessels feature all-weather exterior coating with UV inhibitors
- · Several backwash control options available
- Multiple influent and effluent pipe locations available -A, B and C style
- S Series Systems include: Manway with Viewport standard on all Stark Tanks; Stark backwash valves (1 per tanks); Stark diaphragmstyle priority valve (on dual-tank systems).

Additional Adders: Presure Booster System (PBS01); Manual or Morotized Butterfly Backwash; Throttling Valve for 3+ tank systems; Advanced backwash controls.

For use in commercial pool, water park, and many aquarium applications. Standard systems accommodate flows from 135 to 2,500 GPM - custom systems accommodate unlimited flows.

All Stark S Series vessels are corrosion-proof, composite vessels. Systems are available with 100 psi rated filament-wound vessels. All vessels are 42" diameter to offer a great combination of cost and effectiveness for recreational water. Stark Diaphragm Valves and Controls are Standard; butterfly-valve options (including linked valves) are also available.

CALIFORNIA PROPOSITION 65 WARNING

▲ WARNING: Cancer and Reproductive Harm.
 ▲ WERTISSEMENT: Peut Causer le Cancer et des Dommages au Système Reproducteur.
 ▲ ADVERTENCIA: Cáncer y Daño Reproductivo.
 www.p65warnings.ca.gov.

Ordering Information

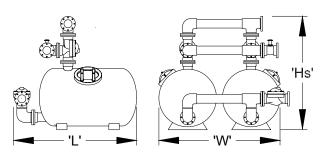
											,		
		CAPACITY	INFORMA	TION (INDEF	PENDEDNT (OF STYLE / C	ONFIGURA	TION)		DIMENSI	ONS - SI	DE-BY-SI	DE
# Tanks	General System	Tank	Filtration Area	Flow (GPM)	Flow (GPM)	Backwash Valve	Total Media	Operating Weight	Shipping Weight	Descriptive System	Si	ank and de Systei	ms
**	Number	Size	(Sq. Ft.)		15 gpm/sf	Size/Type	(cu ft)	(lbs.)	(lbs.)	Number	'W'	'L'	'Hs'
	S1-48	42" x 48"	12.8	154	192	4"	16.5	5,280	870	*SC1-48-04	44"	82"	47"
	S1-72	42" x 72"	20.0	240	300	6"	26.0	7,920	1,110	*SA1-72-06	44"	107"	67"
1	S1-96	42" x 96"	27.0	324	405	6"	36.0	10,560	1,350	*SA1-96-06	44"	122"	67"
	S1-120	42" x 120"	35.0	420	525	6"	45.5	13,200	1,590	SA1-120-06	44"	146"	67"
	S1-144	42" x 144"	41.0	492	615	6"	55.5	15,840	1,830	SA1-144-06	44"	170"	67"
	S2-48	42" x 48"	25.6	307	384	4"	33.0	10,560	1,740	*SC2-48-06	96"	80"	56"
	S2-72	42" x 72"	40.0	480	600	6"	52.0	15,840	2,220	*SA2-72-06	99"	92"	86"
2	S2-96	42" x 96"	54.0	648	810	6"	72.0	21,120	2,700	*SA2-96-06	99"	116"	86"
	S2-120	42" x 120"	70.0	840	1050	6"	91.0	26,400	3,180	SA2-120-08	110"	144"	91"
	S2-144	42" x 144"	82.0	984	1230	6"	111.0	31,680	3,660	SA2-144-08	110"	168"	91"
	S3-48	42" x 48"	38.4	461	576	4"	49.5	15,840	2,610	*SC3-48-06	152"	80"	56"
	S3-72	42" x 72"	60.0	720	900	6"	78.0	23,760	3,330	*SA3-72-08	152"	94"	91"
3	S3-96	42" x 96"	81.0	984	1215	6"	108.0	31,680	4,050	*SA3-96-08	152"	117"	91"
	S3-120	42" x 120"	105.0	1260	1575	6"	136.5	39,600	4,770	SA3-120-10	152"	138"	96"
	S3-144	42" x 144"	123.0	1476	1845	6"	166.5	47,520	5,490	SA3-144-10	152"	162"	96"
	S4-48	42" x 48"	51.2	614	768	4"	66.0	21,120	3,480	*SC4-48-06	200"	80"	56"
	S4-72	42" x 72"	80.0	960	1200	6"	104.0	31,680	4,440	*SA4-72-08	200"	94"	91"
4	S4-96	42" x 96"	108.0	1296	1620	6"	144.0	42,240	5,400	*SA4-96-10	200"	118"	96"
	S4-120	42" x 120"	140.0	1680	2100	6"	182.0	52,800	6,360	SA4-120-10	200"	142"	96"
	S4-144	42" x 144"	164.0	1968	2460	6"	222.0	63,360	7,320	SA4-144-12	200"	168"	100"

STARK™ S SERIES FILTERS (CONT'D)

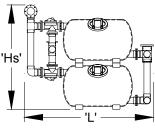
HORIZONAL SAND FILTRATION SYSTEMS

Dimensions and Performance

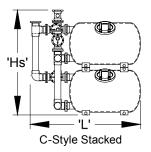
Certified to **NSF/ANSI Standard 50**



A-Style Side-by-Side



B-Style Stacked



Notes:

- 1. Standard header sizing shown is based on 10 fps max. at 15 gpm per sq. ft.
- 2. For more dimensional detail, consult the appropriate Cut Sheet in our Design Manual.
- 3. S-48 Vessels are not available in A Style. Dimensions above represent C Style.
- 4. For special requirements including non-standard header sizes / locations and systems consisting of more vessels than shown, please contact our Applications Engineering at PoolApplicationRFQ@pentair.com.

	SC2-144-08ST	82.0	53"	189"	109
	SC4-48-06ST	51.2	92"	88"	108
	SC4-72-08ST	80.0	92"	122"	111
4	SC4-96-10ST	108.0	100"	146"	119
	SC4-120-10ST	140.0	100"	169"	119
	SC4-144-12ST	164.0	104"	193"	122
					·) —,
	·		-	•	
	ash Control: A = A al (CM200), S = S	auto (CA10 Semi (CS4	2A-(, 085) ST
		— # Tank	s		
	kwa	SC4-48-06ST SC4-72-08ST 4 SC4-96-10ST SC4-120-10ST SC4-144-12ST SC4-144-12ST SC4-144-12ST Optional, Indi Influent / Eff kwash Control: A = A inual (CM200), S = S	SC4-48-06ST 51.2 SC4-72-08ST 80.0 SC4-96-10ST 108.0 SC4-120-10ST 140.0 SC4-144-12ST 164.0 S Series System Optional, Indicates State Influent / Effluent Con kwash Control: A = Auto (CA10 inual (CM200), S = Semi (CS4) SC4-72	SC4-48-06ST 51.2 92" SC4-72-08ST 80.0 92" SC4-96-10ST 108.0 100" SC4-120-10ST 140.0 100" SC4-144-12ST 164.0 104" SC4-144-12ST 164.0 Stacked System Number Optional, Indicates Stacked System Influent / Effluent Connection Sinual (CM200), S = Semi (CS400) SC4-72A-(CM200)	SC4-48-06ST 51.2 92" 88" SC4-72-08ST 80.0 92" 122" 4 SC4-96-10ST 108.0 100" 146" SC4-120-10ST 140.0 100" 169" SC4-144-12ST 164.0 104" 193" SC4-144-12ST 164.0 Stacked System (B & C Influent / Effluent Connection Size Influent (CM200), S = Semi (CS400) SC4-72A-08S Tank Length

Tank Style (A, B, or C)

Tank Diameter, S = 42"

DIMENSIONS - STACKED SYSTEMS

'W'

44"

44"

44'

44"

44"

92"

92"

100"

104"

50"

50"

53"

98"

135"

159"

191"

215"

99"

140"

166"

217"

80"

114"

138"

165"

'Hs'

107"

109"

109"

109"

109"

108"

111"

119"

119"

122"

107"

109"

109"

109"

109"

Filtration

Area

(Sq. Ft.)

25.6

40.0

54.0

70.0

51.2

80.0

108.0

140.0

164.0

25.6

40.0

54.0

70.0

Descriptive

System

Number

SB2-48-06ST

SB2-72-06ST

SB2-96-06ST

SB2-120-08ST

SB2-144-08ST

SB4-48-06ST

SB4-72-08ST

SB4-96-10ST

SB4-120-10ST

SB4-144-12ST

SC2-48-06ST

SC2-72-06ST

SC2-96-06ST

SC2-120-08ST

Tanks Style

2

Stacked Systems - B-Style

ims - C-Style

M:

CALIFORNIA PROPOSITION 65 WARNING

▲ WARNING: Cancer and Reproductive Harm. AVERTISSEMENT: Peut Causer le Cancer et des Dommages au Système Reproducteur.

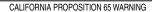
ADVERTENCIA: Cáncer y Daño Reproductivo. www.p65warnings.ca.gov.

STARK™ 5S SERIES FILTERS

HORIZONTAL SAND FILTRATION SYSTEMS

Featured Highlights

- · All vessel models are NSF certified
- Manway cover has integral viewport for internal filter observation
- Solid composite construction does not employ a bladder
- Schedule 80 Face Piping is fully assembled
- Vessels feature all-weather exterior coating with UV inhibitors
- Influent manifold distribution to help prevent clogging
- · Several backwash control options available
- Butterfly-valve options including linked tandem valves are also available.



▲ WARNING: Cancer and Reproductive Harm.

▲ AVERTISSEMENT: Peut Causer le Cancer et des Dommages au Système Reproducteur.

▲ ADVERTENCIA: Cáncer y Daño Reproductivo.

www.p65warnings.ca.gov.

***20004**



The 5S Series Filter Systems are designed as an extension to one of the industry leaders, SS Series Filtration Systems, with many of the same features including fully-assembled Schedule 80 Face Piping, with limited in field gluing. The 5S Series Filter Systems include the only 8" backwash valve in the industry, and air valve actuation for a smooth and quick valve movement.

Ordering Information

					CAPAC	ITY INFORM	ATION					
# Tanks	*System	Internal Tank	Filtration Area	Flow (GPM)	Flow (GPM)	Backwash Valve				Total Media	Operating Weight	Shipping Weight
#	Number	Size	(Sq. Ft.)	12 gpm/sf	15 gpm/sf	Size/Type	'W'	'L'	'Hs'	(cu ft)	(lbs.)	(lbs.)
	5S1-30-06	60" X 78"	30.0	360	450	6"	62"	83"	106"	63.5	15,000	2,000
	5\$1-35-06	60" X 90"	35.0	420	525	6"	62"	95"	106"	74.3	17,000	2,300
1	5S1-40-06	60" X 102"	40.0	480	600	6"	62"	107"	106"	85.4	20,000	2,600
	5\$1-45-08	60" X 114"	45.0	540	675	8"	62"	119"	123"	96.4	23,000	2,900
	5\$1-50-08	60" X 126"	50.0	600	750	8"	62"	131"	123"	107.4	25,000	3,200
	5S2-30-08	60" X 78"	60.0	720	900	6"	128"	83"	111"	127.0	30,000	4,100
	5S2-35-08	60" X 90"	70.0	840	1,050	6"	128"	95"	111"	148.6	35,000	4,600
2	5S2-40-08	60" X 102"	80.0	960	1,200	6"	128"	107"	111"	170.8	40,000	5,200
	5\$2-45-08	60" X 114"	90.0	1,080	1,350	8"	128"	119"	127"	192.8	45,000	5,700
	5S2-50-10	60" X 126"	100.0	1,200	1,500	8"	128"	131"	133"	214.8	49,000	6,300
	5\$3-30-08	60" X 78"	90.0	1,080	1,350	6"	194"	83"	111"	190.5	45,000	6,100
	5\$3-35-10	60" X 90"	105.0	1,260	1,575	6"	194"	95"	117"	222.9	53,000	6,900
3	5\$3-40-10	60" X 102"	120.0	1,200	1,800	6"	194"	107"	117"	256.2	60,000	7,800
	5\$3-45-10	60" X 114"	135.0	1,620	2,025	8"	194"	119"	133"	289.2	68,000	8,600
	5S3-50-12	60" X 126"	150.0	1,800	2,250	8"	194"	131"	135"	322.2	75,000	9,500
	5\$4-30-10	60" X 78"	120.0	1,440	1,800	6"	260"	83"	117"	254.0	61,000	8,100
	5\$4-35-10	60" X 90"	140.0	1,680	2,100	6"	260"	95"	117"	297.2	70,000	9,200
4	5S4-40-12	60" X 102"	160.0	1,920	2,400	6"	260"	107"	119"	341.6	80,000	10,400
	5\$4-45-12	60" X 114"	180.0	2,160	2,700	8"	260"	119"	135"	385.6	92,000	11,500
	5S4-50-12	60" X 126"	200.0	2,400	3,000	8"	260"	131"	135"	429.6	100,000	12,600

STARK™ 5S SERIES FILTERS (CONT'D)

HORIZONAL SAND FILTRATION SYSTEMS

Dimensions and Performance



5S Series Systems Include:

- Manway viewport standard on all Stark tanks
- Stark backwash valves (1 per tank)
- · Pre-glued piping utilizing grooved couplings
- Stark diaphragm-style priority valve (on dualtank systems)

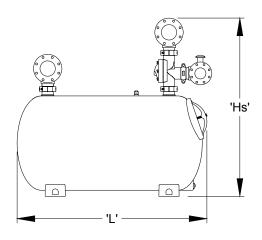
With Fully Automatic (CA100) Control Option

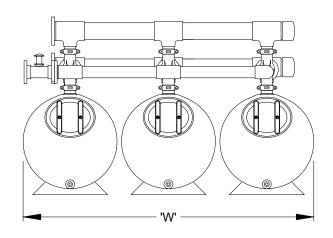
- · Effluent Flow Sensor/Saddle
- Temperature Probe

Additional Adders

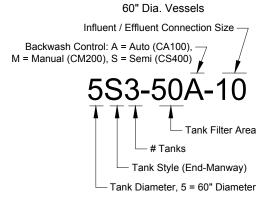
- Pressure Booster System (PBS01)
- Manual or Motorized Butterfly backwash
- Throttling valve for 3+ tank systems
- Advanced backwash controls

Certified to NSF/ANSI Standard 50





5S Series System Numbering



Notes:

- Standard header sizing shown is based on 10 fps max. at 15 gpm per sq. ft.
- 2. For more dimensional detail, consult the appropriate Cut Sheet in our Design Manual.
- For special requirements including non-standard header sizes / locations and systems consisting of more vessels than shown, please contact our Applications Engineering at PoolApplicationRFQ@pentair.com.

CALIFORNIA PROPOSITION 65 WARNING WARNING: Cancer and Reproductive Harm. AVERTISSEMENT: Peut Causer le Cancer et des Dommages au Système Reproducteur. ADVERTENCIA: Cáncer y Daño Reproductivo. www.p65warnings.ca.gov.

STARK™ FILTERS

BACKWASH OPTIONS AND ADDITIONAL FEATURES



CM200 Manual Backwash Controller (Backwash Option "M")

This is the simplest Pentair option. No electronics or programming required; simply turn the knob to backwash each tank in the system.



CS 400 Semi-Auto Backwash Controller (Backwash Option "S")

This controller is programmable and controls every aspect of the backwash cycle once initiated. Backwash can be initiated three ways: by an operator with the touch of a button, by a signal from a master controller (such as the AK600), or by a signal from an optional differential pressure switch (CS400-DP). Stored backwash data and history, alarms, and calculated backwash cycle times are also features of the CS400 controller, as are relays for communication with the heater, pump and Acu Drive.



CA 100 Automatic Backwash Controller (Backwash Option "A")

This is a comprehensive backwash controller and can be readily reprogrammed to initiate backwash automatically based on differential pressure (integral pressure transducers are standard), time (internal seven-day clock with battery back-up is standard), flow (with optional flow sensor), or any combination of the above. The controller has real-time display of operation mode, filter flow rate, and water temperature (with optional temperature probe). Also, includes Energy Saver Mode for simple On/Off pump scheduling and various interlocks and relays to communicate with other equipment (pump, heater, Acu Drive).



Commercial Lateral

2" NPT injection molded ABS with "V" groove slots and reinforcing ribs for best performance and service life. Also used on THS Series Filters.





Optional Pressure Booster System (PBS01)

Provides consistent valve-actuation where city water pressure is unreliable.



Butterfly Valve Systems

Single Lever Linkage (Backwash Option "SL": Single-Tank Systems Only - tank is backwashed by the throw of a single level); and Tandem Butterfly Valve Configurations (Backwash Option TM; Multiple Tank Systems - each Stark backwash valve is replaced by a linked pair of butterfly valves.



CALIFORNIA PROPOSITION 65 WARNING

▲ WARNING: Cancer and Reproductive Harm.
▲ AVERTISSEMENT: Peut Causer le Cancer et des Dommages au Système Reproducteur.
▲ ADVERTENCIA: Cáncer y Daño Reproductivo.

www.p65warnings.ca.gov.

STARK™ AQ SERIES™ FILTERS

LARGE DIAMETER SYSTEMS & VESSELS

Stark AQ Series Filters

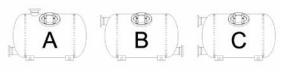
48" and 60" Diameter Stackable Horizontal Filters are available as complete filtration systems The Stark AQ Series Filters are ideal for high-load or large flows of water such as water parks and public aquariums. NSF-50 certified. 75 psi pressure rating.

Vessel Model Number	Available Styles*	Filtration Area (sq ft)	Internal Diameter (feet)	Internal Length (feet)	Standard Flange Size (ANSI)
			AND CAPACIT		
4X6	A, B, C	22	4.0	6.0	6"
4X8	A, B, C	30	4.0	8.0	6"
4X10	A, B, C	38	4.0	10.0	6"
4X12	A, B, C	46	4.0	12.0	8"
4X14	A, B, C	54	4.0	14.0	8"
5X8	A, B, C	37	5.0	8.0	8"
5X10	A, B, C	47	5.0	10.0	8"
5X12	A, B, C	57	5.0	12.0	8"
5X14	A, B, C	67	5.0	14.0	8"
5X16	A, B, C	77	5.0	16.0	8"



Certified to NSF/ANSI Standard 50

Stark AQ Series Sand Filter



^{*}Styles B and C are stackable. All are available with the manway on the other side (reverse manway).

STARK™ V SERIES™ FILTERS

HIGH LOAD VERTICAL FILTERS


Stark V Series Filters

Deep-Bed Filters provide "plug-flow" for extreme load applications such as sea-water intake, mammal and marine mammal exhibits. They are also frequently used as carbon (GAC) filters

Vessel Model		Filtration Area	Internal Diameter	Internal Height	Standard Flange Size
Number	Style	(sq ft)	(feet)	(feet)	(ANSI)
	V SERIES VES	SEL SIZING A	AND CAPACITY	INFORMATION	ON
V3672	Vertical	7.1	3.0	6.0	3"
V4272	Vertical	9.6	3.5	6.0	3"
V4872	Vertical	12.6	4.0	6.0	4"
V6072	Vertical	19.6	5.0	6.0	6"
V72	Vertical	28.3	6.0	8.8	6"
V96	Vertical	50.3	8.0	9.5	6"

Optional Integral Insulation

Any Stark Filter can be manufactured with integral insulation between the shell and winding layers to last as long as the vessel. Used for both cold water and warm water life support applications when filters are installed where a high differential exists between water and ambient air temperature. For sizing assistance on AQ and V Series filters, contact us at PoolApplicationRFQ@pentair.com



Certified to NSF/ANSI Standard 50



Stark V Series Sand Filter



Insulated Vessel at Start of Winding

THS SERIES® HORIZONTAL SAND FILTER

Featured Highlights

- · Five sizes to 27 sq. ft.
- · Manway in front for easier access and smaller footprint
- · Manway with viewport available as option
- 6 in. flanged connections, 4 in. victaulic on the THS Series 3461
- Optional manual, semi-automatic, and automatic backwash systems for one and two tank systems
- · Two backwash controllers to choose from
- · Influent manifold distribution to prevent clogging
- NSF certified from 5-20 gpm/sq. ft.



THS Series Horizontal Sand Filter

The THS Series Filter is an NSF certified 50 psi rated tank with flow rates up to 535 gallons per minute. The filter shell is manufactured from a lasting composite laminate design that makes winding unnecessary. Vessels feature all-weather exterior coating with UV inhibitors.

Ordering Information

							Ol aci iii	9	
			Effective	Flow Rate	0.11 T	Filter M	edia	AU 0l	
Product	Model	Description	Filtration Area (Sq. Ft.)	(15 GPM/ Sq. Ft.)	6 Hour Turnover Capacity (In Gallons)	Pea Gravel Required (Lbs.)	Sand Required (Lbs.)	All Sand Required (Lbs.)	Carton Wt. (Lbs.)
			1	THS SERIES H	HORIZONTAL FILT	ER			
143461	THS3461	THS 34 in. x 61 in.	13.5	203	73,080	300	1250	1550	550
143484	THS3484	THS 34 in. x 84 in.	19.0	285	102,600	600	1350	1950	610
144272	THS4272	THS 42 in. x 72 in.	19.7	295	106,200	500	2100	2600	650
144284	THS4284	THS 42 in. x 84 in.	23.2	348	125,280	600	2400	3000	725
144296	THS4296	THS 42 in. x 96 in.	26.7	400	144,000	700	2800	3500	800
		CONTR	OLLERS (MU	ST USE WITH	DIAPHRAGM VAI	VES MANIFOLD K	ITS)		
156400	Single THS	manual controller	6 in. FP		156850 S	ingle THS CA100 au	tobackwash co	ntroller	
156450	Dual THS n	nanual controller 6	in. FP		CS400-01 C	S400 backwash con	troller for single	tank system	
156800	Dual THS C	A100 autobackwas	sh controller		CS400-02 C	S400 backwash con	troller for dual t	ank system	



CM200 Manual Backwash Controller

This is the simplest Pentair option. No electronics or programming required. Simply turn the knob to backwash each tank in the system.



CS 400 Commercial Backwash Controller

This controller is programmable and controls every aspect of the backwash cycle once initiated. Backwash can be initiated three ways: by an operator with the touch of a button, by a signal from a master controller (such as the AK600), or by a signal from an optional differential pressure switch (CS400-DP). Stored backwash data and history, alarms, and calculated backwash cycle times are also features of the CS400 controller, as are relays for communication with the heater, pump and Acu Drive.



CA 100 Fully Automatic Backwash Controller

This is a comprehensive backwash controller and can be readily reprogrammed to initiate backwash automatically based on differential pressure (integral pressure transducers are standard), time (internal seven-day clock with battery back-up is standard), flow (with optional flow sensor), or any combination of the above. The controller has real-time display of operation mode, filter flow rate, and water temperature (with optional temperature probe). Also, includes Energy Saver Mode for simple On/Off pump scheduling and various interlocks and relays to communicate with other equipment (pump, heater, Acu Drive).

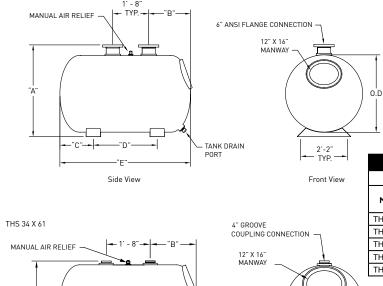
THS SERIES® HORIZONTAL SAND FILTER (CONT'D)

	MANIFOLD KITS 7
155700	THS single tank manifold kit with butterfly valves ³
155720	THS dual tank manifold kit with butterfly valves ³
155701	THS single tank 6 in. FP kit with diaphragm valves ⁶
155721	THS dual 34 x 84 in. 6 in. FP kit with diaphragm valves ⁶
155730	THS dual 42 in. dia. 6 in FP Kit with diaphragm valves ⁶
	MANIFOLD KITS FOR THS 34 X 61 ONLY 7
155702	Kit-THS3461, single tank manifold, with butterfly valve kit $^{\mbox{\tiny 3}}$
155722	Kit-THS3461, dual tank manifold, with butterfly valve kit ³
155703	Kit-THS3461, single tank manifold, with diaphragm valve $\mathrm{kit}^{\mathrm{g}}$
155723	Kit-THS3461, dual tank manifold, with diaphragm valve kit ⁶

	ACCESSORIES
140325	Adder kit for third THS Filter ²
156100	Temperature probe kit ⁴
156150	Flowmeter saddle kit 6 in. 4
155800	WA-KIT wedge anchor kit ¹
155706	Manway with Viewport Retrofit Kit - replace existing in field
CS400DP	Mounted differential pressure switch 5
B4110	120v to 24v 100w transformer
B4221KIT	Gauge Panel Kit Influent/Effluent gauge

- ¹ One each per tank purchased if required.
- Adder Kit provides 6 in., SCH 80 manifold piping, fittings and hardware for the addition of a third THS Series filter of equal diameter only when #155720 Dual-Filter Butterfly Valve Face Piping Kit is used. Note: Using a 6 in. Schedule 80 plumbing kit with flows in excess of 812 GPM exceeds the maximum water velocity recommended in ANSI/NSPI-1 2003 Standard for Public Swimming Pools. For higher flows, summary calculations should be provided to show that the greater flow is possible with the pump and piping provided.
- ³ Does not require a purchase of a controller.
- ⁴ Only used with CA100 controller option.
- ⁵ Only available with CS400 controller.
- ⁶ Does require a purchase of a controller.
- ⁷ Does not include THS Tanks.

Dimensions and Performance



TANK DRAIN

Front View

*	4	in.	victaulic	on	THS 3	461	only
---	---	-----	-----------	----	-------	-----	------

Side View

Certified to NSF/ANSI Standard 50

THO SERIES SPECIFICATION CHART										
	Tank Dimensions									
Model	"A" in.	"B" in.	"C" in.	"D" in.	"E" in.	"O.D." in.	WT			
THS3461	39-1/2	21	16	30	62	35	550			
THS3484	45	21-1/4	24-5/8	35-1/4	85	35	610			
THS4272	52-1/4	23-1/4	18-7/8	35-1/4	73	43	650			
THS4284	52-1/4	23-1/4	24-7/8	35-1/4	85	43	725			
THS4296	52-1/4	23-1/4	30-7/8	35-1/4	97	43	800			

NSF/ANSI 50 certified for 5-20 gpm/sq.ft.

CALIFORNIA PROPOSITION 65 WARNING

WARNING: Cancer and Reproductive Harm.

AVERTISSEMENT: Peut Causer le Cancer et des Dommages au Système Reproducteur.

ADVERTENCIA: Cáncer y Daño Reproductivo.

www.p65warnings.ca.gov.

TRITON° HD SIDE MOUNT FILTERS

HEAVY-DUTY FIBERGLASS SAND FILTER WITHOUT VALVES

Featured Highlights

Maximum Operating Pressure 75 psi





TRADEGRADE

Triton HD Filter (Unions not included)

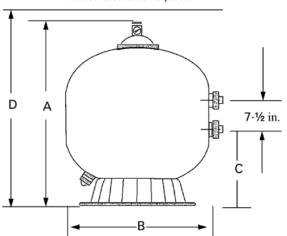
All the same great performance and features of the original Triton filter with maximum operating pressure of 75 psi for those special high pressure installations such as single pump in-floor cleaning systems.

Ordering Information

								_		
	Model	Effective Filtration Area (Sq. Ft.)	Flow Rate (GPM Comm)	Turnover Capacity (In Gallons)			<u>Filter Media</u>		All Sand	Carton Wt.(Lbs.)
Product				8 Hour	10 Hour	12 Hour	Pea Gravel Required (Lbs.)	Sand Required (Lbs.)	Req'd (Lbs.)	Wt. (Lbs.)
TRITON HD SAND FILTER										
140335	TR100 HD	4.91	74	35,520	44,400	53,280	150	450	600	66
			TRITO	N HD VAL	VE OPTIO	NS ¹				
263079	2 in. PVC	slide valve w/o plumbir	ng, for D.E. & sand	filters						3
261049	2 in. HiFlo	w valve, no plumbing								7
261050	2 in. HiFlo	w valve w/ plumbing, fo	or sand filters							11
261055	2 in. MPV	for sand filters (SM 20	-3)							10
261173 1-1/2 in. MPV, for sand filters (SM 10-3) 6								6		
263064	Push Pull	7-1/2 in. Center Valve,	Almond ABS							5
263080	FullFloXF	Valve for Sand, inlet po	ort on top, Pentair	2 in. union:	s glued on 2	XF Valve				

¹ Valves must be purchased separately.

Vertical Clearance Required



Dimensions and Performance

Certified to NSF/ANSI Standard 50

DIMENSION TABLE

MODEL	A. DIM.	B DIM.	C DIM.	D DIM.
TR100 HD	39-¾ in.	30-1/2 in.	16-1⁄4 in.	41-¾ in.

TRITON° C AND TRITON C-3

HIGH CAPACITY FIBERGLASS SIDE MOUNT SAND FILTER WITHOUT VALVES

TRADEGRADE



TR 140C-3

TR 100 C

This filter series features multiple diverters for increased filtration rates in commercial applications up to 20 GPM/sq. ft.

Featured Highlights

- · Maximum Operating Pressure 50 psi
- · Full 2 in. Drain
- 8 in. opening for easy access to sand bed
- The Triton C-3 features standard 3 in. flange connections
- TR 100C-3 & TR 140C-3 models are available in black only

CALIFORNIA PROPOSITION 65 WARNING

▲ WARNING: Cancer and Reproductive Harm.
▲ AVERTISSEMENT: Peut Causer le Cancer et des Dommages au Système Reproducteur.
▲ ADVERTENCIA: Cáncer y Daño Reproductivo.

www.p65warnings.ca.gov.

200784

Ordering Information

			iltration Flow Area Rate 6 Hour	Turnove	Turnover Capacity (In Gal.) ²			Filter Media			
Product	Model			8 Hour	10 Hour	Pea Grave Req'd (Lbs.)	Sand Req'd (Lbs.)	Sand Req'd (Lbs.)	Otn Oty.	Ctn Wt.(Lbs.)	
				TRITC	N C SAND	FILTERS					
140315	TR 100C- Almond	4.91	98	35,280	47,040	58,800	150	450	600	1	70
140316	TR 140C- Almond	7.06	141	50,760	67,680	84,600	275	650	925	1	82
				TRITO	V C-3 SAN	D FILTERS					
140310	TR 100C-3-Black only	4.91	98	35,280	47,040	58,800	150	450	600	1	65
140342	TR 140C-3-Black only	7.06	141	50,760	67,680	84,600	275	650	925	1	82
				TRITON	I C VALVE	OPTIONS	1				
261050	2 in. HiFlow w/ plumbi	ng, for sand fill	ters							1	11
261055	2 in. MPV, for sand filters (SM 20-3) 1 10										
263080	FullFloXF Valve for Sa	and, inlet port o	n top, Pen	tair 2 in. union	is glued on X	(F Valve					

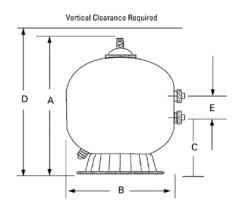
¹ Valves must be purchased separately.

Dimensions and Performance

Certified to NSF/ANSI Standard 50

DIMENSION TABLE


MODEL	A. DIM.	B DIM.	C DIM.	D DIM.	E DIM.
TR 100 C	39¾ in.	30-1/2 in.	16-1/2 in.	43-¾ in.	7-1/2 in.
TR 140 C	45-1/4 in.	36-1/2 in.	18¾ in.	49-1/4 in.	7-1/2 in.
TR 100 C-3	39-¾ in.	30-1/2 in.	16-1/16 in.	43¾ in.	7.72 in.
TR 140 C-3	45-1/4 in.	36-1/2 in.	18-½ in.	49-1/4 in.	7.72 in.



² Based on 20 gpm per sq. ft. Tanks are NSF/ANSI 50 certified for 5–20 gpm/sq.ft.

SCH 40 & 80 FOR TR100C, TR140C, TR100C-3 & TR140C-3

TANDEM FILTER PIPING KITS FOR 2 & 3 IN. FILTERS



Tandem Filter Piping Kits for Triton TR100C, TR140C, TR100C-3 and TR140C-3 Sand Filters

These Tandem Filter Piping Kits are designed specifically for use with the Triton® TR100C, TR140C, Triton TR100C-3 and TR140C-3 Sand Filters to limit required space.

We are providing this additional service for your convenient one-stop shopping. Pipe and filters are all you need.

Pipe is not included in kits.

CALIFORNIA PROPOSITION 65 WARNING

WARNING: Cancer and Reproductive Harm.

AVERTISSEMENT: Peut Causer le Cancer et des Dommages au Système Reproducteur.

ADVERTENCIA: Cáncer y Daño Reproductivo.

www.p65warnings.ca.gov.

Ordering Information

Product	Model
For Plumbin	ng Two TR100C or TR140C Filters
146400	3 in. Two filter kit, SCH 40 (200 GPM)
146402	4 in. Two filter kit, SCH 40 (300 GPM)
146404	6 in. Two filter kit, SCH 40 (700 GPM)
146403	4 in. Two filter kit, SCH 80 (300 GPM)
146405	6 in. Two filter kit, SCH 80 (700 GPM)
For Plumbing	Two TR100C-3 or TR140C-3 Filters
147400	3 in. Two filter kit, SCH 40 (200 GPM)
147402	4 in. Two filter kit, SCH 40 (300 GPM)
147404	6 in. Two filter kit, SCH 40 (700 GPM)
147401	3 in. Two filter kit, SCH 80 (200 GPM)
147403	4 in. Two filter kit, SCH 80 (300 GPM)
147405	6 in. Two filter kit, SCH 80 (700 GPM)

	•
Product	Model
Adder Kits for	TR100C and TR140C Filters ¹
146406	4 in. Single filter kit, SCH 40
146408	6 in. Single filter kit, SCH 40
146407	4 in. Single filter kit, SCH 80
146409	6 in. Single filter kit, SCH 80
Adder Kits for	FR100C-3 and TR140C-3 Filters
147406	4 in. Single filter kit, SCH 40
147408	6 in. Single filter kit, SCH 40
147407	4 in. Single filter kit, SCH 80
147409	6 in. Single filter kit, SCH 80

Note: All kits include hardware, fittings, gaskets.

Note: All kits include hardware, fittings, gaskets and butterfly valves.

Filters	Filter Area	Manifold	Filter Ra	te Sq. Ft.	1	Turnover Capacity		
	Sq. Ft.	Pipe Dia.	15 GPM	20 GPM	6 Hours	8 Hours	10 Hours	
		TAN	DEM TRITON 14	OC FILTER INSTA	ALLATION			
6 TR 140's	0.TD 4401 40.00	6 in.	635	_	228,600	304,800	381,000	
0 IR 140 S	42.36	8 in.	_	847	304,920	406,560	508,200	
7 TD 440%	40.40	6 in.	741	_	266,760	355,680	444,600	
7 TR 140's	49.42	8 in.	_	988	355,680	474,240	592,800	
0 TD 140'a	EC 40	8 in.	847	_	304,920	406,560	508,200	
0 IK 14US	8 TR 140's 56.48	8 in.	_	1130	406,800	542,400	678,000	

SCH 40 & 80 FOR TR100C, TR140C, TR100C-3 & TR140C-3 (CONT'D)

TANDEM FILTER PIPING KITS FOR 2 & 3 IN. FILTERS

F !!	Filter Area	Manifold <u>Filter Rate Sq. Ft.</u>			<u>Turnover Capacity</u>			
Filters	Sq. Ft.	Pipe Dia.	15 GPM	20 GPM	6 Hours	8 Hours	10 Hours	
		TANDEM TRITO	N TR100C AND	TR100C-3 FILTI	ER INSTALLATIO	ON		
2 TR 100's	9.82	3 in.	147	_	52,920	70,560	88,200	
2 IK 100 S	9.02	4 in.	_	196	70,560	94,080	117,600	
3 TR 100's	14.73	4 in.	221	_	79,560	106,080	132,600	
3 IK 100 S	14.73	4 in.	_	295	106,200	141,600	177,000	
4 TR 100's	19.64	4 in.	295	_	106,200	141,600	177,000	
4 IK 1005	19.04	5 in.	_	393	141,480	188,640	235,800	
5 TR 100's	24.55	5 in.	368	_	132,480	176,640	220,800	
3 IK 100 S	24.55	5 in.	_	491	176,760	235,680	294,600	
		TANDEM TRITO	N TR140C AND	TR140C-3 FILTE	ER INSTALLATIO	ON		
2 TR 140's	14.12	4 in.	212	_	76,320	101,760	127,200	
2 11 140 5	14.12	4 in.	_	282	101,520	135,360	169,200	
3 TR 140's	21.18	4 in.	318	_	114,480	152,640	190,800	
3 11 140 5	21.10	5 in.	_	424	152,640	203,520	254,400	
4 TR 140's	28.24	5 in.	424	_	152,640	203,520	254,400	
4 IN 1408	20.2 4	6 in.	_	565	203,040	270,720	338,400	
5 TR 140's	35.30	5 in.	530	_	190,800	254,400	318,000	
3 TK 1408	33.30	6 in.	_	706	254,160	338,880	423,600	

Dimensions and Performance

Two Filter System	Α	В	С	D	E	F	G	н	ı	J	K	Total Wt.
3 inTR100C	82-3/8 in.	17-15/16 in.	48 in. min.	18 in. min.	39-3/4 in.	15 in.	29-33/64 in.	8-5/8 in.	11-1/32 in.	51-13/16 in.	_	2300 lbs.
3 inTR140C	88-3/8 in.	17-15/16 in.	54 in. min.	18 in. min.	45-1/4 in.	18 in.	32-33/64 in.	8-5/8 in.	13-15/32 in.	57-13/16 in.	_	3200 lbs.
4 inTR140C	95-3/4 in.	19-35/64 in.	54 in. min.	18 in. min.	45-1/2 in.	18 in.	33-1/8 in.	9-15/16 in.	12-21/32 in.	59-11/64 in.	_	2300 lbs.
6 inTR140C *	111-3/4 in.	24-7/32 in.	54 in. min.	18 in. min.	45-1/2 in.	18 in.	35-3/8 in.	12-13/16 in.	10-21/64 in.	64-13/32 in. 6	4-53/64 in.	3550 lbs.

^{* 6} in. piping needs to be rotated upward as shown at 25° so handle will clear the floor.

FIGURE 4A

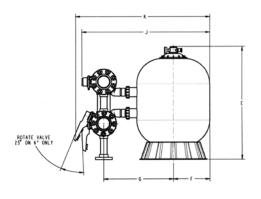
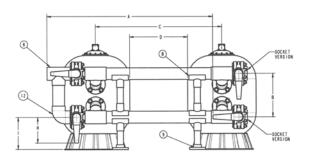


FIGURE 4B



PLUMBING KITS & ACCESSORIES

Featured Highlights

- · Unionized pump/filter plumbing kits and base
- Bulkhead Union Sets can connect D.E. and high-rate sand filters to any plumbing. The kit consists of two half unions with both 1-1/2 and 2 in. pipe connections.



154566

Ordering Information

Product	Description	Carton Oty.	Carton Wt. (Lbs.)
	UNIONS		
98960311	Bulkhead union kit, 1-1/2 in. & 2 in. for Eclipse Filters	1	1
	TOOLS		
192019	Drain plug wrench ¹	1	1
	ACCESSORIES AND KITS		
154566	2 in. Sight glass nipple, clear	1	1
271092	2 in. Threaded adapter kit, for installations without valve	1	1
271094	1-1/2 in. Threaded adapter kit, w/o valve, for installations without valve	1	1
271096	2 in. Threaded bulkhead adapter kit, for installations without valve	1	1
274725	Union check valve, 2 in. socket	1	1
274426Z	Adapter Union Replacement Kit, 2-1/2 in. x 2 in.	1	2
354570	1-1/2 in. Quick disconnect kit, for Regenerative D.E. Filter	1	1
542090	Sand Vac, empties a sand filter in 10 minutes for repair, refilling, or removal	1	3

¹ For use on FNS Plus, Nautilus Plus & Clean & Clear Plus filters.

CALIFORNIA PROPOSITION 65 WARNING

▲ WARNING: Cancer and Reproductive Harm.

▲ AVERTISSEMENT: Peut Causer le Cancer et des Dommages au Système Reproducteur.

▲ ADVERTENCIA: Cáncer y Daño Reproductivo.

www.p65warnings.ca.gov.



542090



274725



354570 (now available in black)



271094, 271096, 271092

² For use on Star filters.

³ Torque wrench not required for filters with Tension Control™ clamp.

RETRO-FIT & UPGRADE KITS

Product	Description
	FNS KITS ¹
181010	FNS clamp spring kit (works on all FNS clamps after 1-89)
	NS KITS ¹
181011	NS/PF35 spring clamp assembly

- ¹ For filters manufactured prior to 1991.
- ² For use on filters built before 11-94.

CALIFORNIA PROPOSITION 65 WARNING

▲ WARNING: Cancer and Reproductive Harm.
 ▲ AVERTISSEMENT: Peut Causer le Cancer et des Dommages au Système Reproducteur.
 ▲ ADVERTENCIA: Cáncer y Daño Reproductivo.
   www.p65warnings.ca.gov.

Ordering Information

Product	Description
	PF SAND KITS ¹
181011	NS/PF35 spring clamp assembly
	FILTER UPGRADES
98209804	High flow manual air relief valve w/ instruction labels
59000400	High flow internal air relief kit upgrade for Titan manifold