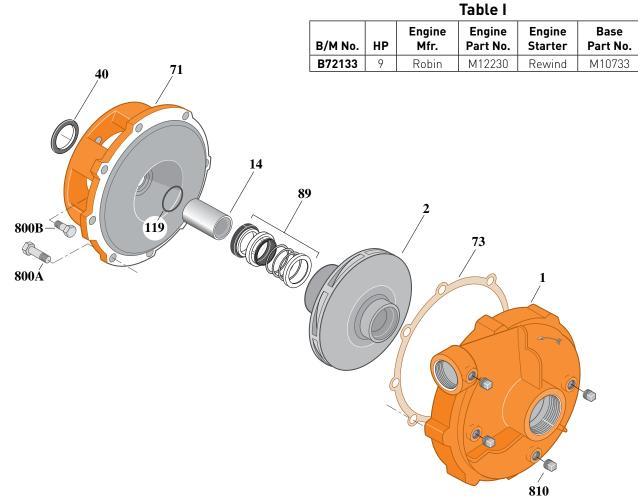
AIR COOLED ENGINE DRIVE

# **BERKELEY**<sup>®</sup> B1WQS-9 Cast Iron Impeller

Threaded Case (NPT), Mechanical Seal Construction

Section		AC
Page		10.1
Date		March 4, 2013
	Superse	des 01/01/04



2222 0195

ltem No.	Part Description	Part Number
1	Case, Volute	L04022
2	Impeller	M12221
14	Sleeve, Shaft	M10726
40	Slinger, Water	S03893
71	Bracket	L06779
73	Gasket	S05126
89	Seal, Mechanical Shaft	S32013
119	0-Ring	M10728
800A	Capscrew, Hex 3/8-16x1" (8 Req.)	S26826
800B	Capscrew, Hex 5/16-24x3/4"(4 Req.)	S23168
810	Plug, Pipe 1/4 NPT (4 Req.)	S23715

NOTE: Refer to Supplement A for base configuration and mounting hardware.



**810** 

Table I

### **BERKELEY**<sup>®</sup> B1-1/2TQMS-8 AIR COOLED ENGINE DRIVE Cast Iron Impeller

Threaded Case (NPT), Mechanical Seal Construction

Section		AC
Page		20.1
Date		March 4, 2013
	Superse	des 02/01/96

	B/M No.	НР	Engine Mfr.	Engine Part No.	Engine Starter	Base Part No.
	B71738	8	Briggs &	S30691	Rewind	Unmounted
	B71739	0	Stratton	530071	Rewind	S37504
Image: Window Structure Image: Window Structure   Image: Window Structure Image: Window Structure   Image: Window Structure Image: Window Structure			2			

ltem No.	Part Description	Part Number
1	Case, Volute	L01018
2	Impeller	L07723
14	Sleeve, Shaft	M10731
40	Slinger, Water	S03893
71	Bracket	H05263
73	Gasket	S04757
89	Seal, Mechanical Shaft	S32014
119	0-Ring	M10728
800A	Capscrew, Hex 1/2-13x1" (4 Req.)	S26912
800B	Capscrew, Hex 3/8-26x1" (4 Req.)	S26826
810	Plug, Pipe 1/4 NPT (4 Req.)	S23715

PENTAIR © 2013 Pentair Ltd. All Rights Reserved.

293 WRIGHT STREET, DELAVAN, WI 53115 WWW.BERKELEYPUMPS.COM PH: 888-237-5353 ORDERS FAX: 800-321-8793 Because we are continuously improving our products and services, Pentair reserves the right to change specifications without prior notice.

mounting hardware.

NOTE: Refer to Supplement A for base configuration and

Table I

AIR COOLED ENGINE DRIVE

## **BERKELEY**<sup>®</sup> B1-1/2TQMS-9 Cast Iron Impeller

Threaded Case (NPT), Mechanical Seal Construction

Section		AC
Page		30.1
Date		March 4, 2013
	Superse	des 01/01/04

	Ιάντει					
	B/M No.	НР	Engine Mfr.	Engine Part No.	Engine Starter	Base Part No.
	B72136	9	Robin	M12230	Rewind	M12393
40 14   600B 19   800A			2			

ltem No.	Part Description	Part Number
1	Case, Volute	L01018
2	Impeller	L07510
14	Sleeve, Shaft	M10731
40	Slinger, Water	S03893
71	Bracket	L01600
73	Gasket	S04757
89	Seal, Mechanical Shaft	S32014
119	0-Ring	M10728
800A	Capscrew, Hex 1/2-13x1" (4 Req.)	S26912
800B	Capscrew, Hex 3/8-16x1" (4 Req.)	S26826
810	Plug, Pipe 1/4 NPT (4 Req.)	S23715



293 WRIGHT STREET, DELAVAN, WI 53115 WWW.BERKELEYPUMPS.COM PH: 888-237-5353 ORDERS FAX: 800-321-8793 Because we are continuously improving our products and services, Pentair reserves the right to change specifications without prior notice.

NOTE: Refer to Supplement A for base configuration and

mounting hardware.

Table I

### BERKELEY<sup>®</sup> B1-1/2TQMS-11 AIR COOLED ENGINE DRIVE Cast Iron Impeller

Threaded Case (NPT), Mechanical Seal Construction

Section	AC
Page	40.1
Date	March 4, 2013
	Supersedes 01/01/04

			B/M No.	<b>HP</b>	Engine Mfr.	Engine Part No.	Engine Starter	Base Part No.
80	40 71   00 00   00 00   00 00		B72599	2	Robin	73 73	1	H05766
om	Part	Part					<b>N</b>	

ltem No.	Part Description	Part Number
1	Case, Volute	L01018
2	Impeller	L07985
14	Sleeve, Shaft	M10731
40	Slinger, Water	S03893
71	Bracket	L01600
73	Gasket	S04757
89	Seal, Mechanical Shaft	S32014
119	0-Ring	M10728
800A	Capscrew, Hex 1/2-13x1" (4 Req.)	S26912
800B	Capscrew, Hex 3/8-16x1" (4 Req.)	S26826
810	Plug, Pipe 1/4 NPT (4 Req.)	S23715

NOTE: Refer to Supplement A for base configuration and mounting hardware.

810



Table I

### **BERKELEY**<sup>®</sup> B1-1/2TQMS-10 AIR COOLED ENGINE DRIVE Silicon Bronze Impeller

Threaded Case (NPT), Mechanical Seal Construction

Section	AC
Page	40.3
Date	March 4, 2013
Superse	des 09/01/97

			•			
	B/M No.	НР	Engine Mfr.	Engine Part No.	Engine Starter	Base Part No.
	B72598 Briggs	Briggs &	1105500		Unmount	
	B72597	10	Stratton I/C	H05503	Rewind	H05766
	B72600	10	Briggs &			Unmount
	B72599	10	Stratton I/C	H05504	Electric	H05766
				73		
Par					6	
	Number				-	

	/
81	10

ltem No.	Part Description	Part Number
1	Case, Volute	L01018
2	Impeller	L07985
14	Sleeve, Shaft	M10731
40	Slinger, Water	S03893
71	Bracket	L01600
73	Gasket	S04757
89	Seal, Mechanical Shaft	S32014
119	0-Ring	M10728
800A	Capscrew, Hex 1/2-13x1" (4 Req.)	S26912
800B	Capscrew, Hex 3/8-16x1" (4 Req.)	S26826
810	Plug, Pipe 1/4 NPT (4 Req.)	S23715

NOTE: Refer to Supplement A for base configuration and mounting hardware.

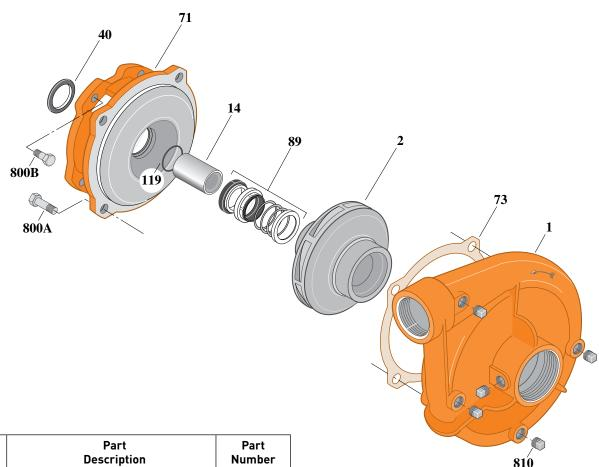


## BERKELEY® B1-1/2TQMS-14 AIR COOLED ENGINE DRIVE Cast Iron Impeller

Threaded Case (NPT), Mechanical Seal Construction

Section	AC
Page	50.1
Date	March 4, 2013
Supers	edes 01/01/04

Table I					
B/M No.	ΗР	Engine Mfr.	Engine Part No.	Engine Starter	Base Part No.
B71146	14	Robin	H05167	Electric	H05248



ltem No.	Part Description	Part Number
1	Case, Volute	L01018
2	Impeller	L07511
14	Sleeve, Shaft	M10731
40	Slinger, Water	S03893
71	Bracket	L01600
73	Gasket	S04757
89	Seal, Mechanical Shaft	S32014
119	0-Ring	M10728
800A	Capscrew, Hex 1/2-13x1" (4 Req.)	S26912
800B	Capscrew, Hex 3/8-16x1" (4 Req.)	S26826
810	Plug, Pipe 1/4 NPT (5 Req.)	S23715



293 WRIGHT STREET, DELAVAN, WI 53115 WWW.BERKELEYPUMPS.COM PH: 888-237-5353 ORDERS FAX: 800-321-8793 Because we are continuously improving our products and services, Pentair reserves the right to change specifications without prior notice.

mounting hardware.

NOTE: Refer to Supplement A for base configuration and

Table I

### **BERKELEY**<sup>®</sup> B1-1/2ZQLS-14 AIR COOLED ENGINE DRIVE Cast Iron Impeller

Threaded Case (NPT), Mechanical Seal Construction

Section		AC
Page		60.1
Date		March 4, 2013
	Superse	des 07/01/11

						IGNUCI		
			B/M No.	НР	Engine Mfr.	Engine Part No.	Engine Starter	Base Part No.
	71		B71124	14	Robin	H05167	Electric	H05248
					2			
Part escription		Part Number					810	2225 1210

2225 1210

ltem No.	Part Description	Part Number
1	Case, Volute	L01025
2	Impeller	M10447
14	Sleeve, Shaft	M10726
40	Slinger, Water	S03893
71	Bracket	H05262
73	O-Ring (See Note 2)	M14943
89	Seal, Mechanical Shaft	S32013
119	0-Ring	M10728
800A	Capscrew, Hex 3/8-16x1" (8 Req.)	S26826
800B	Capscrew, Hex 5/16-24x1-3/8"(4 Req.)	S23562
810	Plug, Pipe 1/4 NPT (5 Req.)	S23715

NOTE 1: Refer to Supplement A located at the beginning of this section for base configuration and mounting hardware.

NOTE 2: Also accepts gasket S05126 as replacement for O-Ring. See **Supplement E** located at the beginning of this section.

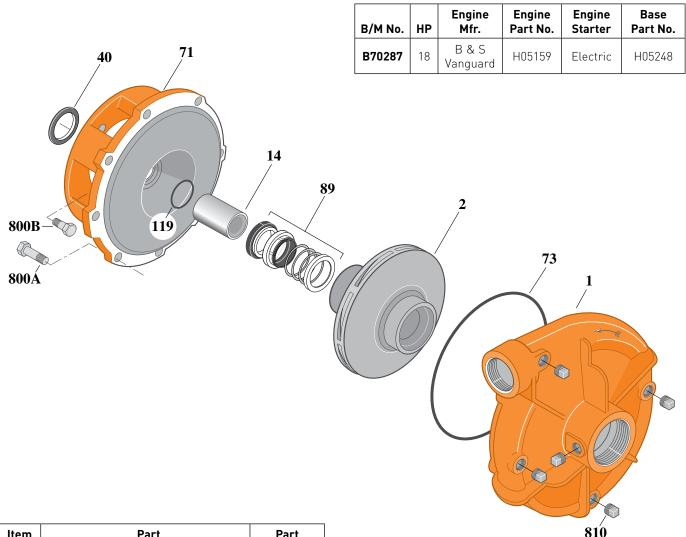


Table I

### **BERKELEY**<sup>®</sup> B1-1/2ZQLS-18 AIR COOLED ENGINE DRIVE Cast Iron Impeller

Threaded Case (NPT), Mechanical Seal Construction

Section	AC
Page	70.1
Date	March 4, 2013
Superse	edes 01/01/04



ltem No.	Part Description	Part Number
1	Case, Volute	L01025
2	Impeller	M10315
14	Sleeve, Shaft	M10726
40	Slinger, Water	S03893
71	Bracket	H05262
73	O-Ring (See Note 2)	M14943
89	Seal, Mechanical Shaft	S32013
119	0-Ring	M10728
800A	Capscrew, Hex 3/8-16x1" (8 Req.)	S26826
800B	Capscrew, Hex 5/16-24x1-1/2"(4 Req.)	S23562
810	Plug, Pipe 1/4 NPT (5 Req.)	S23715

NOTE 1: Refer to Supplement A located at the beginning of this section for base configuration and mounting hardware.

NOTE 2: Also accepts gasket S05126 as replacement for O-Ring. See **Supplement E** located at the beginning of this section.



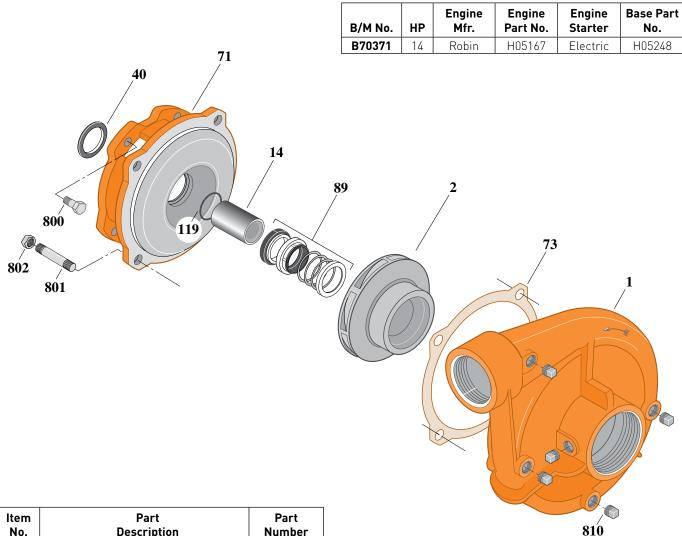
Table I

AIR COOLED ENGINE DRIVE

# **BERKELEY**<sup>®</sup> B2TQMS-14 Cast Iron Impeller

Threaded Case (NPT), Mechanical Seal Construction

Section		AC
Page		80.1
Date		March 4, 2013
	Supersedes	01/01/04



ltem No.	Part Description	Part Number
1	Case, Volute	L01022
2	Impeller	M10452
14	Sleeve, Shaft	M10731
40	Slinger, Water	S03893
71	Bracket	L01600
73	Gasket	S04757
89	Seal, Mechanical Shaft	S32014
119	0-Ring	M10728
800	Capscrew, Hex 1/2-13x1" (4 Req.)	S26826
801	Stud, Hex 1/2-13x1-1/2" (4 Req.)	S24043
802	Nut, Hex 1/2x13 (4 Req.)	S23107
810	Plug, Pipe 1/4 NPT (5 Req.)	S23715



293 WRIGHT STREET, DELAVAN, WI 53115 WWW.BERKELEYPUMPS.COM PH: 888-237-5353 ORDERS FAX: 800-321-8793 Because we are continuously improving our products and services, Pentair reserves the right to change specifications without prior notice.

mounting hardware.

NOTE: Refer to Supplement A for base configuration and

Table I

AIR COOLED ENGINE DRIVE

## **BERKELEY**<sup>®</sup> B2ZQLS-18 Cast Iron Impeller

Threaded Case (NPT), Mechanical Seal Construction

Section		AC
Page		90.1
Date		March 4, 2013
	Superse	des 07/01/11

			B/M No.	HP	Engine Mfr.	Engine Part No.	Engine Starter	Base Part No.
	40 71		B70368	18	B & S Vanguard	H05159	Electric	S37504
800B - 800A			9		2		73 1	
ltem No	Part Description	Part Number					810	

Item	Part	Part
No.	Description	Number
1	Case, Volute	L01026
2	Impeller	L07260
14	Sleeve, Shaft	M10726
40	Slinger, Water	S03893
71	Bracket	H05262
73	O-Ring (See Note 2)	M14943
89	Seal, Mechanical Shaft	S32013
119	0-Ring	M10728
800A	Capscrew, Hex 3/8-16x7/8"" (8 Req.)	S26825
800B	Capscrew, Hex 5/16-24x1-1/2"(4 Req.)	S23562
810	Plug, Pipe 1/4 NPT (5 Req.)	S23715

**NOTE 1:** Refer to **Supplement A** located at the beginning of this section for base configuration and mounting hardware.

**NOTE 2:** Also accepts gasket **S05126** as replacement for O-Ring. See **Supplement E** located at the beginning of this section.

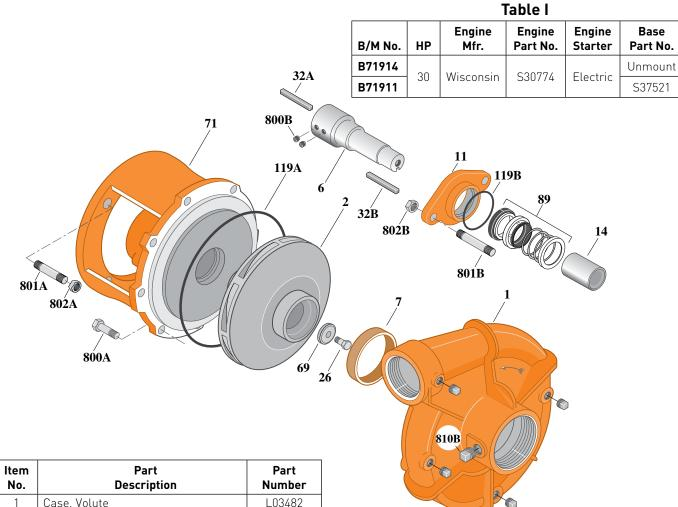


AIR COOLED ENGINE DRIVE

## **BERKELEY**<sup>®</sup> B2EQLS-30 Cast Iron Impeller

Threaded Case (NPT), Mechanical Seal Construction

Section		AC
Page		100.1
Date		March 4, 2013
	Superse	des 02/01/96



81	04

No.	Description	Number
1	Case, Volute	L03482
2	Impeller	L07642
6	Shaft, Telescope	M04932
7	Ring, Wearing	S02005
11	Retainer, Mechanical Shaft Seal	S07251
14	Sleeve, Shaft	S05149
26	Screw, Impeller 1/2-13x1-1/2"	S23621
32A	Key, 3/8x1-3/4"	S24188
32B	Key, 1/4x1-1/2"	S23505
69	Washer, Impeller	S06317
71	Bracket	L04825
89	Seal, Mechanical Shaft	S32692
119A	0-Ring	S13760
119B	0-Ring	S26471
800A	Capscrew, Hex 1/2-13x1-1/2" (8 Req.)	S26914
800B	Screw, Set (2 Req.)	S23958

ltem No.	Part Description	Part Number
801A	Stud, 7/16-14x2" (4 Req.)	S24004
801B	Stud, 3/8-16x2-1/2" (2 Req.)	S23999
802A	Nut, Hex 7/16-14 (4 Req.)	S23105
802B	Nut, Hex 3/8-16 (2 Req.)	S23103
810A	Plug, Pipe 1/4 NPT (4 Req.)	S23715
810B	Plug, Pipe 1/2 NPT (2 Req.)	S23717

**NOTE:** Refer to **Supplement A** for base configuration and mounting hardware.



Table I

### **BERKELEY**<sup>®</sup> B2-1/2TQMS-14 AIR COOLED ENGINE DRIVE Cast Iron Impeller

Threaded Case (NPT), Mechanical Seal Construction

Section		AC
Page		110.1
Date		March 4, 2013
	Superse	des 01/01/04

						-			
			B/M No.	ΗР	Engine Mfr.	Engine Part No.	Engine Starter	Base Part No.	
			B71685	14	Robin	H05167	Electric	H05248	
		14	89		2				
l Des	Part cription	Part Number						~	
Case, Volute		L01023							
Impeller		L07628					<b>810</b>		
mpecce	•	20,020							

NOTE: Refer to Supplement A	for	base	configuration	and
mounting hardware.				



14

40

71

73

89

119

800

801

802

810

Sleeve, Shaft

Slinger, Water

Seal, Mechanical Shaft

Capscrew, Hex 1/2-13x1" (4 Req.)

Stud, 1/2-13x1-1/2" (4 Req.)

Nut, Hex 1/2-13 (4 Req.)

Plug, Pipe 1/4 NPT (5 Req.)

Bracket

Gasket

0-Ring

293 WRIGHT STREET, DELAVAN, WI 53115 WWW.BERKELEYPUMPS.COM PH: 888-237-5353 ORDERS FAX: 800-321-8793 Because we are continuously improving our products and services, Pentair reserves the right to change specifications without prior notice

M10731

S03893

L01600

S04757

S32014

M10728

S26826

S23043

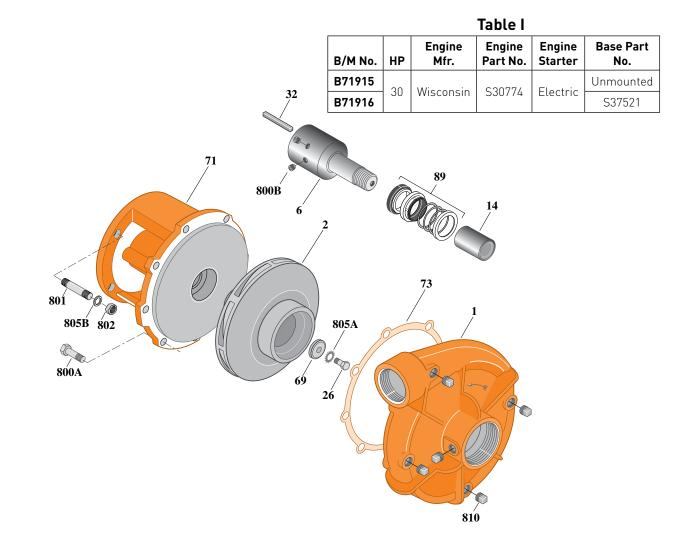
S23107

S23715

### BERKELEY<sup>®</sup> B2-1/2ZQMS-30 AIR COOLED ENGINE DRIVE Cast Iron Impeller P ٢

Threaded Case (NPT), Mechanical Seal Construction

Section	AC
Page	120.1
Date	March 4, 2013
Super	rsedes 02/01/96



ltem No.	Part Description	Part Number
1	Case, Volute	L01027
2	Impeller	L07643
6	Shaft, Telescope	M04274
14	Sleeve, Shaft	S00619
26	Screw, Impeller	S23566
32	Key, 3/8x2"	S24189
69	Washer, Impeller	S06314
71	Bracket	H01079
73	Gasket, Case	S05126
89	Seal, Mechanical Shaft	S32014
800A	Capscrew, Hex 3/8-16x7/8" (8 Req.)	S26825

Item	Part	Part
No.	Description	Number
800B	Screw, Set (2 Req.)	S23955
801	Stud, 7/16-14x2" (4 Req.)	S24004
802	Nut, Hex 7/16-14 (4 Req.)	S23105
805A	Washer, Lock	S23036
805B	Washer, Spring Lock (4 Req.)	S23077
810	Plug, Pipe 1/4 NPT (5 Req.)	S23715

NOTE: Refer to Supplement A for base configuration and mounting hardware.



293 WRIGHT STREET, DELAVAN, WI 53115 WWW.BERKELEYPUMPS.COM PH: 888-237-5353 ORDERS FAX: 800-321-8793 Because we are continuously improving our products and services, Pentair reserves the right to change specifications without prior notice.

S4855BK

Table I

AIR COOLED ENGINE DRIVE

# **BERKELEY**<sup>®</sup> B3TQMS-14 Cast Iron Impeller

Threaded Case (NPT), Mechanical Seal Construction

Section		AC
Page		130.1
Date		March 4, 2013
	Superse	des 01/01/04

**810** 

B/M No. B71123	<b>HP</b>	Engine Mfr.	Engine Part No. H05167	Engine Starter	Base Part No. H05248
B71123			73 73 8 8 8 8 8 8 8 8 8 8 8 8 8 8 8 8 8	Electric 1	H05248

ltem No.	Part Description	Part Number
2	Impeller	M10451
14	Sleeve, Shaft	M10731
40	Slinger, Water	S03893
71	Bracket	L01600
73	Gasket	S04757
89	Seal, Mechanical Shaft	S32014
119	0-Ring	M10728
800	Capscrew, Hex 3/8-16x1" (4 Req.)	S26826
801	Stud, 1/2-13x1-1/2" (4 Req.)	S24043
802	Nut, Hex 1/2-13 (4 Req.)	S23107
810	Plug, Pipe 1/4 NPT (5 Req.)	S23715

PENTAIR © 2013 Pentair Ltd. All Rights Reserved.

293 WRIGHT STREET, DELAVAN, WI 53115 WWW.BERKELEYPUMPS.COM PH: 888-237-5353 ORDERS FAX: 800-321-8793 Because we are continuously improving our products and services, Pentair reserves the right to change specifications without prior notice.

mounting hardware.

NOTE: Refer to Supplement A for base configuration and

## **BERKELEY**<sup>®</sup> B3TQMS-18 Cast Iron Impeller

Threaded Case (NPT), Mechanical Seal Construction

				Table I		
	B/M No.	HP E	Engine Mfr.	Engine Part No.	Engine Starter	Base Part No.
	B71149	18 Va	B & S anguard	H05159	Electric	H05248
71		2		73		
	Part Number				810	

ltem No.	Part Description	Part Number
2	Impeller	M10451
14	Sleeve, Shaft	M10731
40	Slinger, Water	S03893
71	Bracket	L01600
73	Gasket	S04757
89	Seal, Mechanical Shaft	S32014
119	0-Ring	M10728
800	Capscrew, Hex 3/8-16x1" (4 Req.)	S26826
801	Stud, 1/2-13x1-1/2" (4 Req.)	S24043
802	Nut, Hex 1/2-13 (4 Req.)	S23107
810	Plug, Pipe 1/4 NPT (5 Req.)	S23715

NOTE: Refer to Supplement A for base configuration and mounting hardware.



293 WRIGHT STREET, DELAVAN, WI 53115 WWW.BERKELEYPUMPS.COM PH: 888-237-5353 ORDERS FAX: 800-321-8793 Because we are continuously improving our products and services, Pentair reserves the right to change specifications without prior notice.

### AIR COOLED ENGINE DRIVE

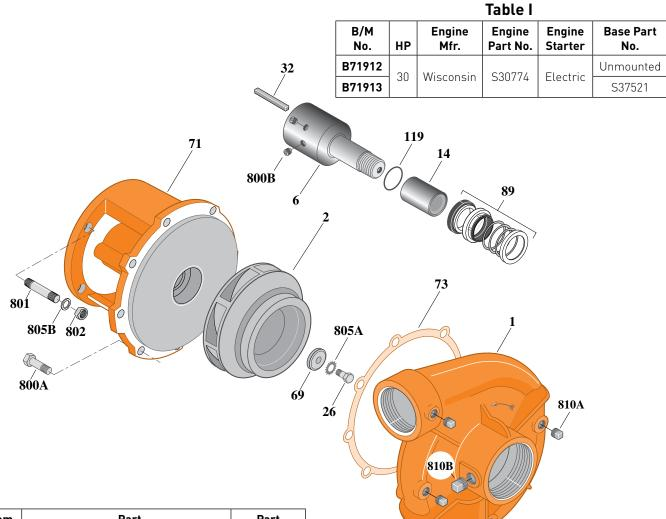
Section	AC
Page	140.1
Date	March 4, 2013
	Supersedes 01/01/04

AIR COOLED ENGINE DRIVE

# **BERKELEY**<sup>®</sup> B3ZQMS-30 Cast Iron Impeller

Threaded Case (NPT), Mechanical Seal Construction

Section		AC
Page		150.1
Date		March 4, 2013
	Superse	des 02/01/96



ltem No.	Part Description	Part Number
1	Case, Volute	H00689
2	Impeller	L07644
6	Shaft, Telescope	M04274
14	Sleeve, Shaft	M10731
26	Screw, Impeller 3/8-16x1"	S23566
32	Key, 3/8x2"	S24189
69	Washer, Impeller	S06314
71	Bracket	H01079
73	Gasket, Case	S05126
89	Seal, Mechanical Shaft	S32014
119	0-Ring	M10728
800A	Capscrew, Hex 3/8-16x7/8" (8 Req.)	S26825
800B	Screw, Set (2 Req.)	S23955

ltem No.	Part Description	Part Number
801	Stud, 7/16-14x2" (4 Req.)	S24004
802	Nut, Hex 7/16-14 (4 Req.)	S23105
805A	Washer, Lock	S23036
805B	Washer, Spring Lock (4 Req.)	S23077
810A	Plug, Pipe 1/4 NPT (4 Req.)	S23715
810B	Plug, Pipe 1/2 NPT	S23717

**NOTE:** Refer to **Supplement A** for base configuration and mounting hardware.

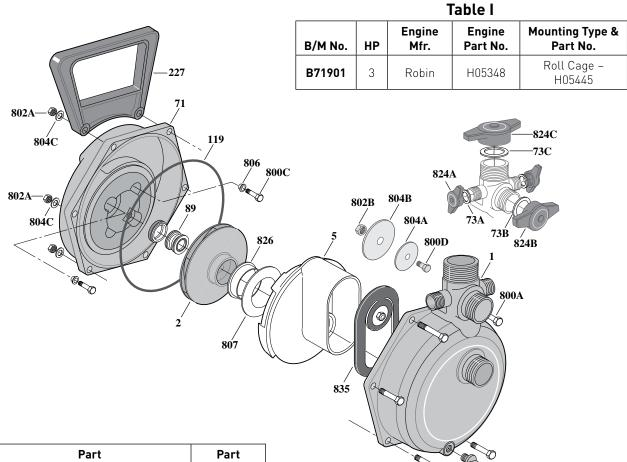


AIR COOLED ENGINE DRIVE SELF PRIME

### **BERKELEY**® 350-3 Aluminum Impeller

Threaded Case (NPT), Mechanical Seal Construction

Section	AC/SP
Page	10.1
Date	March 4, 2013
	Supersedes 01/01/04



ltem No.	Part Description	Part Number
1	Case, Volute	H05335
2	Impeller	H05349
5	Diffuser	H05352
71	Bracket	H05351
73A	Gasket, 1" (2 Req.)	M10580
73B	Gasket, 1-1/2"	M10621
73C	Gasket, 2"	M10583
89	Seal, Mechanical Shaft	S20791
119	0-Ring	M10584
227	Handle	L07629
800A	Capscrew, Hex 3/8-16x3-1/2" (2 Req.)	M10981
800B	Capscrew, Hex 3/8-16x2" (4 Req.)	S24901
800C	Capscrew, Hex 5/16-24x2" (4 Req.)	M10587
800D	Capscrew, Hex 1/4-20x1/2"	S23508
802A	Nut, Hex 3/8-16 (8 Req.)	S26456
802B	Nut, Hex 1/4-20	S26452
804A	Washer, Clack 1-1/4"	M10585

ltem No.	Part Description	Part Number
804B	Washer, Clack 2-5/16"	M10586
804C	Washer, Flat 3/8" (8 Req.)	S27123
806	Seal, Capscrew (4 Req.)	M10582
807	Washer, Wearing	M10612
810	Plug, Drain	U178-920P
824A	Cap, 1" (2 Req.)	M10579
824B	Cap, 1-1/2"	M10620
824C	Cap, 2"	M10581
826	Neckring, Impeller, Floating	M10611
835	Clack, Rubber	L07630

**810** 

2256 0196

800B

**NOTE:** Refer to **Supplement B** for roll cage configuration and mounting hardware.



AIR COOLED ENGINE DRIVE SELF PRIME

Tabla I

### **BERKELEY**° 350-4.5 Aluminum Impeller

Threaded Case (NPT), Mechanical Seal Construction

Section	AC/SP
Page	20.1
Date	March 4, 2013
	Supersedes 01/01/04

					Fable I	
		B/M No.	HP	Engine Mfr.	Engine Part No.	Mounting Type & Part No.
-227		B71901	4.5	Robin	M11741	Roll Cage – H05445
802A- 804C 804C 804C 804C 804C 804C 804C 804C	9 826 807		BO2B	8244 804B 804A 000	73A 73B	
Part Description	Part Number			800B	810	

ltem No.	Part Description	Part Number
1	Case, Volute	H05335
2	Impeller	H05349
5	Diffuser	H05352
71	Bracket	H05351
73A	Gasket, 1" (2 Req.)	M10580
73B	Gasket, 1-1/2"	M10621
73C	Gasket, 2"	M10583
89	Seal, Mechanical Shaft	S20791
119	0-Ring	M10584
227	Handle	L07629
800A	Capscrew, Hex 3/8-16x3-1/2" (2 Req.)	M10981
800B	Capscrew, Hex 3/8-16x2" (4 Req.)	S24901
800C	Capscrew, Hex 5/16-24x2" (4 Req.)	M10587
800D	Capscrew, Hex 1/4-20x1/2"	S23508
802A	Nut, Hex 3/8-16 (8 Req.)	S26456
802B	Nut, Hex 1/4-20	S26452
804A	Washer, Clack 1-1/4"	M10585

ltem No.	Part Description	Part Number
804B	Washer, Clack 2-5/16"	M10586
804C	Washer, Flat 3/8" (8 Req.)	S27123
806	Seal, Capscrew (4 Req.)	M10582
807	Washer, Wearing	M10612
810	Plug, Drain	U178-920P
824A	Cap, 1" (2 Req.)	M10579
824B	Cap, 1-1/2"	M10620
824C	Сар, 2"	M10581
826	Neckring, Impeller, Floating	M10611
835	Clack, Rubber	L07630

2256 0196

**NOTE:** Refer to **Supplement B** for roll cage configuration and mounting hardware.

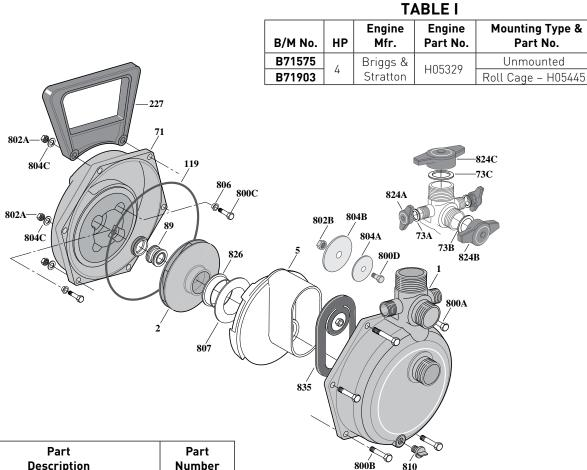


AIR COOLED ENGINE DRIVE SELF PRIME

### **BERKELEY**<sup>®</sup> 350-4 Aluminum Impeller

Threaded Case (NPT), Mechanical Seal Construction

Section	AC/SP
Page	20.2
Date	March 4, 2013
	Supersedes 04/01/96



ltem No.	Part Description	Part Number
1	Case, Volute	H05335
2	Impeller	H05349
5	Diffuser	H05352
71	Bracket	H05351
73A	Gasket, 1" (2 Req.)	M10580
73B	Gasket, 1-1/2"	M10621
73C	Gasket, 2"	M10583
89	Seal, Mechanical Shaft	S20791
119	0-Ring	M10584
227	Handle	L07629
800A	Capscrew, Hex 3/8-16x3-1/2" (2 Req.)	M10981
800B	Capscrew, Hex 3/8-16x2" (4 Req.)	S24901
800C	Capscrew, Hex 5/16-24x2" (4 Req.)	M10587
800D	Capscrew, Hex 1/4-20x1/2"	S23508
802A	Nut, Hex 3/8-16 (8 Req.)	S26456
802B	Nut, Hex 1/4-20	S26452
804A	Washer, Clack 1-1/4"	M10585

ltem No.	Part Description	Part Number
804B	Washer, Clack 2-5/16"	M10586
804C	Washer, Flat 3/8" (8 Req.)	S27123
806	Seal, Capscrew (4 Req.)	M10582
807	Washer, Wearing	M10612
810	Plug, Drain	U178-920P
824A	Cap, 1" (2 Req.)	M10579
824B	Cap, 1-1/2"	M10620
824C	Сар, 2"	M10581
826	Neckring, Impeller, Floating	M10611
835	Clack, Rubber	L07630

2256 0196

**NOTE:** Refer to **Supplement B** for roll cage configuration and mounting hardware.



AIR COOLED ENGINE DRIVE SELF PRIME

### **BERKELEY**<sup>®</sup> 550-6 Aluminum Impeller

Threaded Case (NPT), Mechanical Seal Construction

Section		AC/SP
Page		30.1
Date		March 4, 2013
	Superse	des 01/01/04

		Table I				
		B/M No.	НР	Engine Mfr.	Engine Part No.	Mounting Type & Part No.
-227		B71904	6	Robin	H05330	Roll Cage – H05445
SOÁC CONTRACTOR SOÁC CONTRACTO	807	_	SO2B	824 804B 804A 800D	73A 73B	
Part Description	Part Number			800B	810	

2256	01	96

No.	Description	Number
1	Case, Volute	H05335
2	Impeller	H05350
5	Diffuser	H05352
71	Bracket	H05351
73A	Gasket, 1" (2 Req.)	M10580
73B	Gasket, 1-1/2"	M10621
73C	Gasket, 2"	M10583
89	Seal, Mechanical Shaft	S20791
119	0-Ring	M10584
227	Handle	L07629
800A	Capscrew, Hex 3/8-16x3-1/2" (2 Req.)	M10981
800B	Capscrew, Hex 3/8-16x2" (4 Req.)	S24901
800C	Capscrew, Hex 5/16-24x2" (4 Req.)	M10587
800D	Capscrew, Hex 1/4-20x1/2"	S23508
802A	Nut, Hex 3/8-16 (8 Req.)	S26456
802B	Nut, Hex 1/4-20	S26452
804A	Washer, Clack 1-1/4"	M10585

ltem No.	Part Description	Part Number
804B	Washer, Clack 2-5/16"	M10586
804C	Washer, Flat 3/8" (8 Req.)	S27123
806	Seal, Capscrew (4 Req.)	M10582
807	Washer, Wearing	M10612
810	Plug, Drain	U178-920P
824A	Cap, 1" (2 Req.)	M10579
824B	Cap, 1-1/2"	M10620
824C	Сар, 2"	M10581
826	Neckring, Impeller, Floating	M10611
835	Clack, Rubber	L07630

**NOTE:** Refer to **Supplement B** for roll cage configuration and mounting hardware.

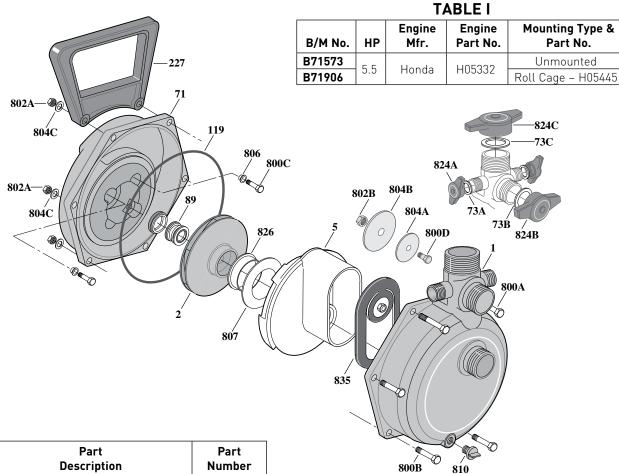


Item

### **BERKELEY**<sup>®</sup> 550–5.5 AIR COOLED ENGINE DRIVE SELF PRIME Cast Iron Impeller

Threaded Case (NPT), Mechanical Seal Construction

Section	AC/SP
Page	40.1
Date	March 4, 2013
	Supersedes 04/01/96



ltem No.	Part Description	Part Number
1	Case, Volute	H05335
2	Impeller	H05350
5	Diffuser	H05352
71	Bracket	H05351
73A	Gasket, 1" (2 Req.)	M10580
73B	Gasket, 1-1/2"	M10621
73C	Gasket, 2"	M10583
89	Seal, Mechanical Shaft	S20791
119	0-Ring	M10584
227	Handle	L07629
800A	Capscrew, Hex 3/8-16x3-1/2" (2 Req.)	M10981
800B	Capscrew, Hex 3/8-16x2" (4 Req.)	S24901
800C	Capscrew, Hex 5/16-24x2" (4 Req.)	M10587
800D	Capscrew, Hex 1/4-20x1/2"	S23508
802A	Nut, Hex 3/8-16 (8 Req.)	S26456
802B	Nut, Hex 1/4-20	S26452
804A	Washer, Clack 1-1/4"	M10585

ltem No.	Part Description	Part Number
804B	Washer, Clack 2-5/16"	M10586
804C	Washer, Flat 3/8" (8 Req.)	S27123
806	Seal, Capscrew (4 Req.)	M10582
807	Washer, Wearing	M10612
810	Plug, Drain	U178-920P
824A	Cap, 1" (2 Req.)	M10579
824B	Cap, 1-1/2"	M10620
824C	Сар, 2"	M10581
826	Neckring, Impeller, Floating	M10611
835	Clack, Rubber	L07630

2256 0196

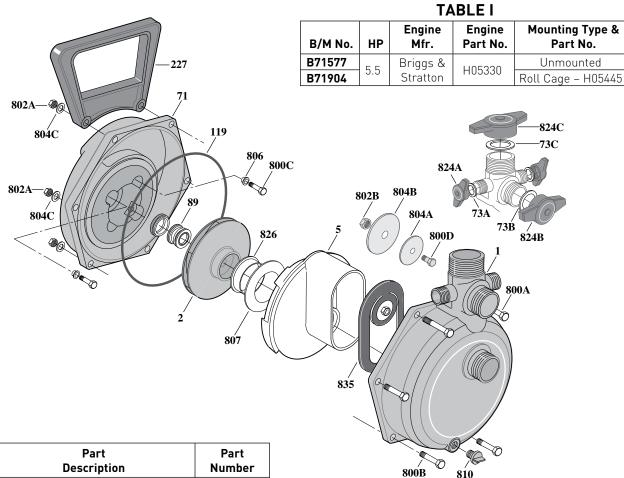
NOTE: Refer to Supplement B for roll cage configuration and mounting hardware.



### **BERKELEY**<sup>®</sup> 550–5.5 AIR COOLED ENGINE DRIVE SELF PRIME Cast Iron Impeller

Threaded Case (NPT), Mechanical Seal Construction

Section		AC/SP
Page		40.2
Date		March 4, 2013
	Superse	des 04/01/96



ltem No.	Part Description	Part Number
1	Case, Volute	H05335
2	Impeller	H05350
5	Diffuser	H05352
71	Bracket	H05351
73A	Gasket, 1" (2 Req.)	M10580
73B	Gasket, 1-1/2"	M10621
73C	Gasket, 2"	M10583
89	Seal, Mechanical Shaft	S20791
119	0-Ring	M10584
227	Handle	L07629
800A	Capscrew, Hex 3/8-16x3-1/2" (2 Req.)	M10981
800B	Capscrew, Hex 3/8-16x2" (4 Req.)	S24901
800C	Capscrew, Hex 5/16-24x2" (4 Req.)	M10587
800D	Capscrew, Hex 1/4-20x1/2"	S23508
802A	Nut, Hex 3/8-16 (8 Req.)	S26456
802B	Nut, Hex 1/4-20	S26452
804A	Washer, Clack 1-1/4"	M10585

ltem No.	Part Description	Part Number
804B	Washer, Clack 2-5/16"	M10586
804C	Washer, Flat 3/8" (8 Req.)	S27123
806	Seal, Capscrew (4 Req.)	M10582
807	Washer, Wearing	M10612
810	Plug, Drain	U178-920P
824A	Cap, 1" (2 Req.)	M10579
824B	Cap, 1-1/2"	M10620
824C	Сар, 2"	M10581
826	Neckring, Impeller, Floating	M10611
835	Clack, Rubber	L07630

2256 0196

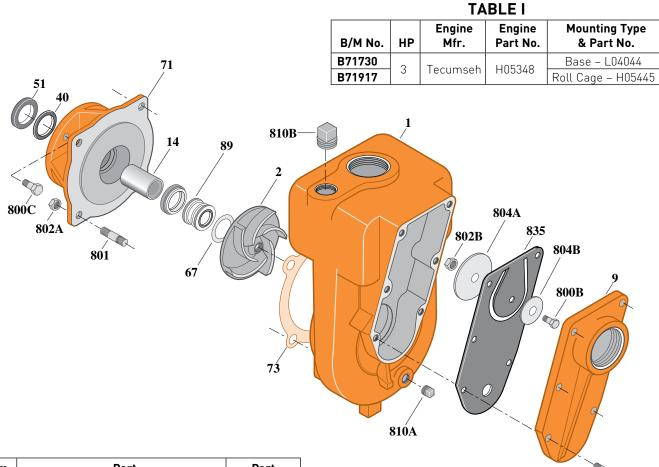
NOTE: Refer to Supplement B for roll cage configuration and mounting hardware.



## **BERKELEY**<sup>®</sup> 2XQKLS-3 AIR COOLED ENGINE DRIVE SELF PRIME Cast Iron Impeller

Threaded Case (NPT), Mechanical Seal Construction

Section		AC/SP
Page		50.1
Date		March 4, 2013
	Superse	des 04/01/96



Item	Part	Part
No.	Description	Number
1	Case, Volute	H02434
2	Impeller	S14677
9	Cover, Suction	M05420
14	Sleeve, Shaft	S14689
40	Slinger, Water	S11144
51	Seal, Oil	S13862
67	Shim (.015 Thick) (As Required)	S05067
71	Bracket	M05434
73	Gasket, Case	S04728
89	Seal, Mechanical Shaft	S05646
•227	Handle	M06914
800A	Capscrew, Hex 5/16-18x7/8" (6 Req.)	S26783
800B	Capscrew, Hex 1/4-20x3/8"	S23117
800C	Capscrew, Hex 5/16-24x3/4" (4 Req.)	S23168

ltem No.	Part Description	Part Number
801	Stud, 3/8-16x1-1/4" (4 Req.)	S23994
802A	Nut, Hex 3/8-16 (4 Req.)	S23103
802B	Nut, Hex 1/4-20	S23100
804A	Weight, Clack	S14673
804B	Washer, Clack	S14676
810A	Plug, Pipe 1/4" NPT	S14692
810B	Plug, Pipe 1" NPT	S23693
835	Clack, Rubber	M05424

NOTE: Refer to Supplement B for base and roll cage configuration and mounting hardware.

Not illustrated.



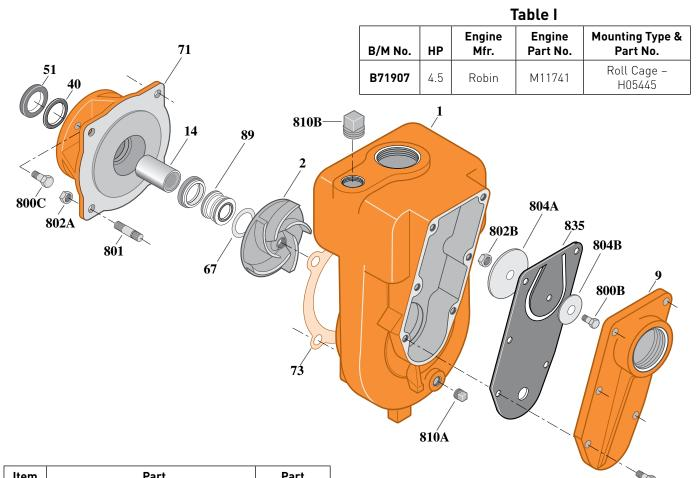
293 WRIGHT STREET, DELAVAN, WI 53115 WWW.BERKELEYPUMPS.COM PH: 888-237-5353 ORDERS FAX: 800-321-8793 Because we are continuously improving our products and services, Pentair reserves the right to change specifications without prior notice.

80ÓA 2234 0196

### BERKELEY® B2XQKLS-4.5 AIR COOLED ENGINE DRIVE SELF PRIME Cast Iron Impeller S P D

Threaded Case (NPT), Mechanical Seal Construction

Section		AC/SP
Page		60.1
Date		March 4, 2013
	Superse	des 01/01/04



2234	0196

80ÓA

Item	Part	Part
No.	Description	Number
1	Case, Volute	H02434
2	Impeller	S14677
9	Cover, Suction	M05420
14	Sleeve, Shaft	S14689
40	Slinger, Water	S11144
51 Seal, Oil S13		S13862
67	67 Shim (.015 Thick) (As Required)	
71	71 Bracket M05	
73	73 Gasket, Case S04	
89	Seal, Mechanical Shaft	S05646
•227 Handle M06		M06914
800A Capscrew, Hex 5/16-18x7/8" (6 Req.) S267		S26783
800B	DB Capscrew, Hex 1/4-20x3/8" S2311	
800C	DC Capscrew, Hex 5/16-24x3/4" (4 Req.) S2316	

ltem No.	Part Description	Part Number
801	Stud, 3/8-16x1-1/4" (4 Req.)	S23994
802A	Nut, Hex 3/8-16 (4 Req.)	S23103
802B	Nut, Hex 1/4-20	S23100
804A	Weight, Clack	S14673
804B	Washer, Clack	S14676
810A	Plug, Pipe 1/4" NPT	S14692
810B	Plug, Pipe 1" NPT	S23693
835	Clack, Rubber	M05424

NOTE: Refer to Supplement B for base and roll cage configuration and mounting hardware.

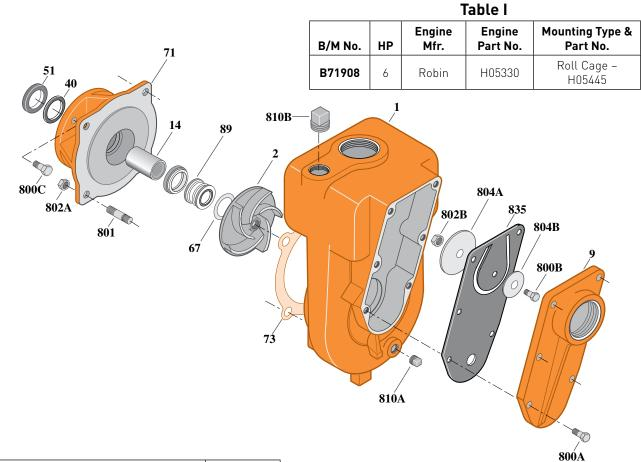
• Not illustrated.



## **BERKELEY**<sup>®</sup> B2XQKHS-6 AIR COOLED ENGINE DRIVE SELF PRIME Cast Iron Impeller

Threaded Case (NPT), Mechanical Seal Construction

Section		AC/SP
Page		70.1
Date		March 4, 2013
	Superse	des 01/01/04



2235 0196

ltem No.	Part Description	Part Number
1	Case, Volute	H02434
2	Impeller	S14750
9	Cover, Suction	M05420
14	Sleeve, Shaft	S14689
40	Slinger, Water	S11144
51	Seal, Oil	S13862
67	Shim (.015 Thick) (As Required)	S05067
71	Bracket	M05434
73	Gasket, Case S0472	
89	Seal, Mechanical Shaft	S05646
•227 Handle M069		M06914
800A	Capscrew, Hex 5/16-18x7/8" (6 Req.)	S26783
800B	Capscrew, Hex 1/4-20x3/8" S2311	
800C	Capscrew, Hex 5/16-24x3/4" (4 Req.)	S23168

ltem No.	Part Description	Part Number
801	Stud, 3/8-16x1-1/4" (4 Req.)	S23994
802A	Nut, Hex 3/8-16 (4 Req.)	S23103
802B	Nut, Hex 1/4-20	S23100
804A	Weight, Clack	S14673
804B	Washer, Clack	S14676
810A	Plug, Pipe 1/4" NPT	S14692
810B	Plug, Pipe 1" NPT	S23693
835	Clack, Rubber	M05424

NOTE: Refer to Supplement B for base and roll cage configuration and mounting hardware.

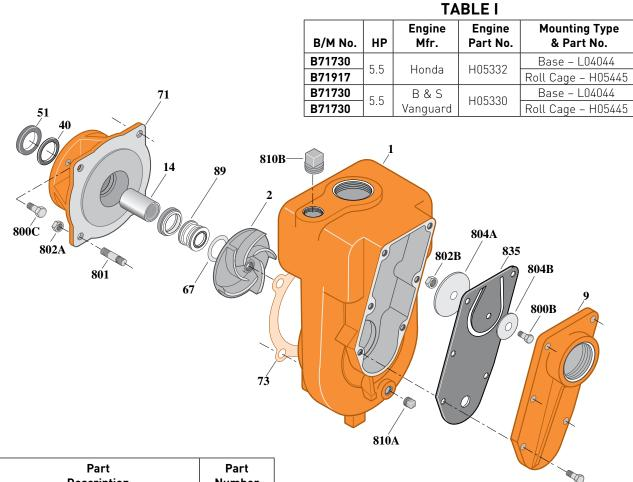
• Not illustrated.



## **BERKELEY**<sup>®</sup> B2XQKHS-5.5 AIR COOLED ENGINE DRIVE SELF PRIME Cast Iron Impeller

Threaded Case (NPT), Mechanical Seal Construction

Section	AC/SP
Page	80.1
Date	March 4, 2013
Supers	edes 04/01/96



80ÓA
------

2235	0196

ltem No.	Part Description	Part Number
1	Case, Volute	H02434
2	Impeller	S14750
9	Cover, Suction	M05420
14	Sleeve, Shaft	S14689
40	Slinger, Water	S11144
51	Seal, Oil	S13862
67	Shim (.015 Thick) (As Required)	S05067
71	Bracket	M05434
73	'3 Gasket, Case	
89	Seal, Mechanical Shaft	S05646
•227	•227 Handle	
800A	Capscrew, Hex 5/16-18x7/8" (6 Req.)	S26783
800B	B Capscrew, Hex 1/4-20x3/8" S2	
800C	Capscrew, Hex 5/16-24x3/4" (4 Req.)	S23168

ltem No.	Part Description	Part Number
801	Stud, 3/8-16x1-1/4" (4 Req.)	S23994
802A	Nut, Hex 3/8-16 (4 Req.)	S23103
802B	Nut, Hex 1/4-20	S23100
804A	Weight, Clack	S14673
804B	Washer, Clack	S14676
810A	Plug, Pipe 1/4" NPT	S14692
810B	Plug, Pipe 1" NPT	S23693
835	Clack, Rubber	M05424

NOTE: Refer to Supplement B for base and roll cage configuration and mounting hardware.

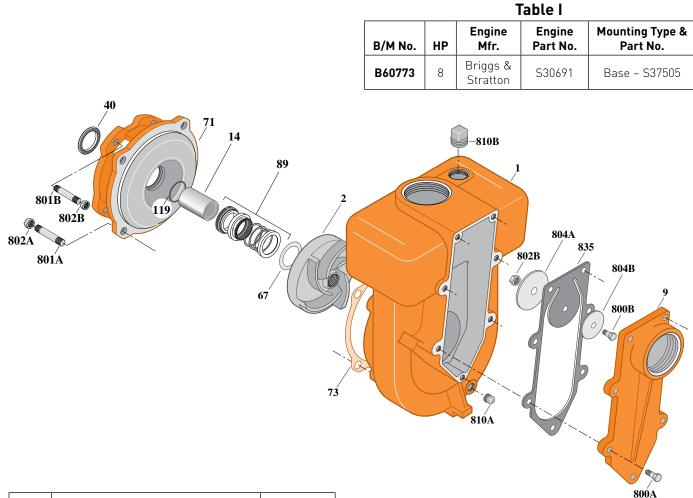
• Not illustrated.



## BERKELEY® B3TQKLS-8 AIR COOLED ENGINE DRIVE SELF PRIME Cast Iron Impeller

Threaded Case (NPT), Mechanical Seal Construction

Section		AC/SP
Page		90.1
Date		March 4, 2013
	Superse	des 04/01/96



2250 0196

ltem No.	Part Description	Part Number
1	Case, Volute	H03741
2	Impeller	M07241
9	Cover, Suction	L05748
14	Sleeve, Shaft	M10731
40	Slinger, Water	S03893
67	Shim (.015 Thick) (As Required)	S05067
71	Bracket	L01600
73	Gasket, Case (.031 Thick)	S04757
73	Gasket, Case (.051 Thick)	S15049
89	Seal, Mechanical Shaft	S32014
119	0-Ring	M10728
800A	Capscrew, Hex 3/8-16x1-1/4" (7 Req.)	S26828
800B	Capscrew, Hex 3/8-16x3/4"	S26824
801A	Stud, 1/2-13x1-1/2" (4 Req.)	S24043

ltem No.	Part Description	Part Number
801B	Stud, 3/8-16x1-1/2" (4 Req.)	S23995
802A	Nut, Hex 1/2-13 (4 Req.)	S23107
802B	Nut, Hex 3/8-16	S23103
804A	Weight, Clack	S15325
804B	Washer, Clack	S14843
810A	Plug, Pipe 1/4" NPT	S23715
810B	Plug, Pipe 1-1/4" NPT	S23694
835	Clack, Rubber	L05749

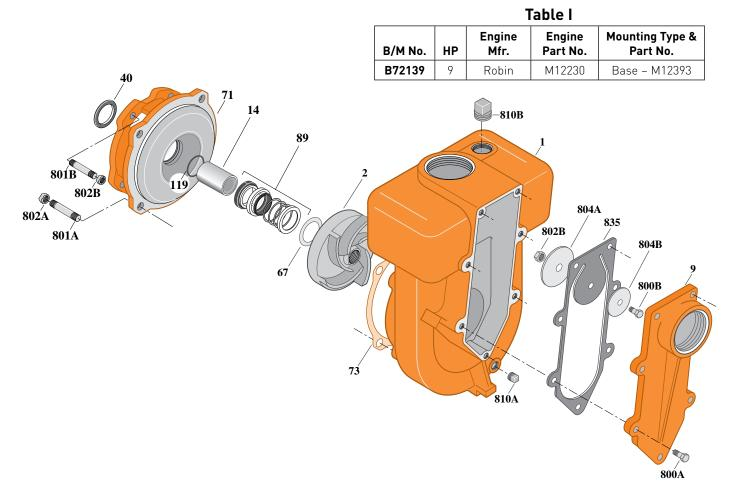
NOTE: Refer to Supplement A for base configuration and mounting hardware.



## BERKELEY® B3TQKLS-9 AIR COOLED ENGINE DRIVE SELF PRIME Cast Iron Impeller

Threaded Case (NPT), Mechanical Seal Construction

Section		AC/SP
Page		100.1
Date		March 4, 2013
	Superse	des 01/01/04



ltem No.	Part Description	Part Number
1	Case, Volute	H03741
2	Impeller	M10732
9	Cover, Suction	L05748
14	Sleeve, Shaft	M10731
40	Slinger, Water	S03893
67	Shim (.015 Thick) (As Required)	S15335
71	Bracket	L01600
73	Gasket, Case (.031 Thick)	S04757
73	Gasket, Case (.051 Thick)	S15049
89	Seal, Mechanical Shaft	S32014
119	0-Ring	M10728
800A	Capscrew, Hex 3/8-16x1-1/4" (7 Req.)	S26828
800B	Capscrew, Hex 3/8-16x3/4"	S26824
801A	Stud, 1/2-13x1-1/2" (4 Req.)	S24043

ltem No.	Part Description	Part Number
801B	Stud, 3/8-16x1-1/2" (4 Req.)	S23995
802A	Nut, Hex 1/2-13 (4 Req.)	S23107
802B	Nut, Hex 3/8-16 (5 Req.)	S23103
804A	Weight, Clack	S15325
804B	Washer, Clack	S14843
810A	Plug, Pipe 1/4" NPT	S23715
810B	Plug, Pipe 1-1/4" NPT	S23694
835	Clack, Rubber	L05749

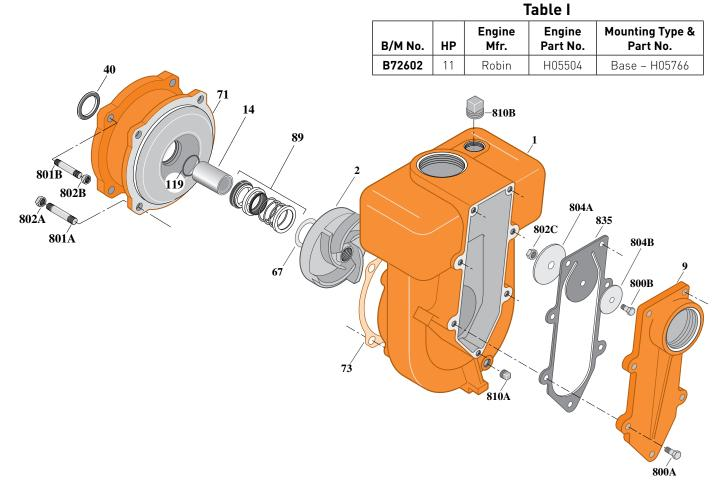
NOTE: Refer to Supplement A for base configuration and mounting hardware.



## BERKELEY® B3TQKLS-11 AIR COOLED ENGINE DRIVE SELF PRIME Cast Iron Impeller

Threaded Case (NPT), Mechanical Seal Construction

Section	AC/SP
Page	110.1
Date	March 4, 2013
	Supersedes 01/01/04



ltem No.	Part Description	Part Number
1	Case, Volute	H03741
2	Impeller	M10732
9	Cover, Suction	L05748
14	Sleeve, Shaft	M10731
40	Slinger, Water	S03893
67	Shim (.015 Thick) (As Required)	S15335
71	Bracket	L01600
73	Gasket, Case (.031 Thick)	S04757
73	Gasket, Case (.051 Thick)	S15049
89	Seal, Mechanical Shaft	S32014
119	0-Ring	M10728
800A	Capscrew, Hex 3/8-16x1-1/4" (7 Req.)	S26828
800B	Capscrew, Hex 3/8-16x3/4"	S26824
801A	Stud, 1/2-13x1-1/2" (4 Req.)	S24043

ltem No.	Part Description	Part Number
801B	Stud, 3/8-16x1-1/2" (4 Req.)	S23995
802A	Nut, Hex 1/2-13 (4 Req.)	S23107
802B	Nut, Hex 3/8-16 (5 Req.)	S23103
804A	Weight, Clack	S15325
804B	Washer, Clack	S14843
810A	Plug, Pipe 1/4" NPT	S23715
810B	Plug, Pipe 1-1/4" NPT	S23694
835	Clack, Rubber	L05749

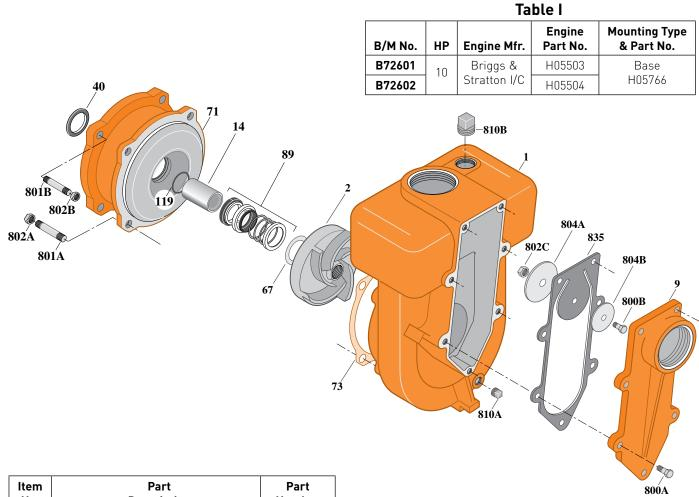
NOTE: Refer to Supplement A for base configuration and mounting hardware.



## BERKELEY® B3TQKLS-10 AIR COOLED ENGINE DRIVE SELF PRIME Silicon Bronze Impeller

Threaded Case (NPT), Mechanical Seal Construction

Section		AC/SP
Page		110.3
Date		March 4, 2013
	Superse	des 01/01/04



2251 0196

Item	Part	Part
No.	Description	Number
1	Case, Volute	H03741
2	Impeller	M10835
9	Cover, Suction	L05748
14	Sleeve, Shaft	M10731
40	Slinger, Water	S03893
67	Shim (.015 Thick) (As Required)	S15335
71	Bracket	L01600
73	Gasket, Case (.031 Thick)	S04757
73	Gasket, Case (.051 Thick)	S15049
89	Seal, Mechanical Shaft	S32014
119	0-Ring	M10728
800A	Capscrew, Hex 3/8-16x1-1/4" (7 Req.)	S26828
800B	Capscrew, Hex 3/8-16x3/4"	S26824
801A	Stud, 1/2-13x1-1/2" (4 Req.)	S24043
801B	Stud, 7/16-14x2" (4 Req.)	S24004

ltem No.	Part Description	Part Number
802A	Nut, Hex 1/2-13 (4 Req.)	S23107
802B	Nut, Hex 7/16-14 (4 Req.)	S23105
802C	Nut, Hex 3/8-16	S23103
804A	Weight, Clack	S15325
804B	Washer, Clack	S14843
810A	Plug, Pipe 1/4" NPT	S23715
810B	Plug, Pipe 1-1/4" NPT	S23694
835	Clack, Rubber	L05749

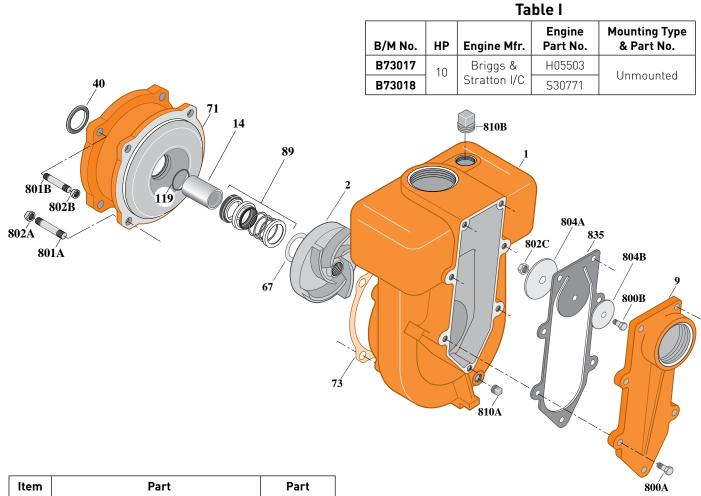
NOTE: Refer to Supplement A for base configuration and mounting hardware.



## BERKELEY® B3TQKLS-10 AIR COOLED ENGINE DRIVE SELF PRIME Silicon Bronze Impeller

Threaded Case (NPT), Mechanical Seal Construction

Section	AC/SP
Page	110.4
Date	March 4, 2013
Superse	edes 01/01/04



2251 0196

ltem No.	Part Description	Part Number
1	Case, Volute	H03741
2	Impeller	M10835
9	Cover, Suction	L05748
14	Sleeve, Shaft	M10731
40	Slinger, Water	S03893
67	Shim (.015 Thick) (As Required)	S15335
71	Bracket	L01600
73	Gasket, Case (.031 Thick)	S04757
73	Gasket, Case (.051 Thick)	S15049
89	Seal, Mechanical Shaft	S32014
119	0-Ring	M10728
800A	Capscrew, Hex 3/8-16x1-1/4" (7 Req.)	S26828
800B	Capscrew, Hex 3/8-16x3/4"	S26824
801A	Stud, 1/2-13x1-1/2" (4 Req.)	S24043
801B	Stud, 7/16-14x2" (4 Req.)	S24004

ltem No.	Part Description	Part Number
802A	Nut, Hex 1/2-13 (4 Req.)	S23107
802B	Nut, Hex 7/16-14 (4 Req.)	S23105
802C	Nut, Hex 3/8-16	S23103
804A	Weight, Clack	S15325
804B	Washer, Clack	S14843
810A	Plug, Pipe 1/4" NPT	S23715
810B	Plug, Pipe 1-1/4" NPT	S23694
835	Clack, Rubber	L05749

NOTE: Refer to Supplement A for base configuration and mounting hardware.



Table I

## BERKELEY® B3TQKHS-14 AIR COOLED ENGINE DRIVE SELF PRIME Cast Iron Impeller

Threaded Case (NPT), Mechanical Seal Construction

Section		AC/SP
Page		120.1
Date		March 4, 2013
	Superse	des 01/01/04

	B/M No.	НР	Engine Mfr.	Engine Part No.	Mounting Type & Part No.
	B71543	14	Robin	H05167	Base – H05248
			2. q.	1 804A 802B	835 804B 9 800B 9 0 0 0 0 0 0 0 0 0 0 0 0 0 0 0 0 0
Part Part					800A

2252 0196

ltem No.	Part Description	Part Number
1	Case, Volute	H03741
2	Impeller	M10497
9	Cover, Suction	L05748
14	Sleeve, Shaft	M10731
40	Slinger, Water	S03893
67	Shim (.015 Thick) (As Required)	S15335
71	Bracket	H05263
73	Gasket, Case (.031 Thick)	S04757
73	Gasket, Case (.051 Thick)	S15049
89	Seal, Mechanical Shaft	S32014
119	0-Ring	M10728
800A	Capscrew, Hex 3/8-16x1-1/4" (7 Req.)	S26828
800B	Capscrew, Hex 3/8-16x3/4"	S26824
801A	Stud, 1/2-13x1-1/2" (4 Req.)	S24043

ltem No.	Part Description	Part Number
801B	Stud, 3/8-16x1-1/2" (4 Req.)	S23995
802A	Nut, Hex 1/2-13 (4 Req.)	S23107
802B	Nut, Hex 3/8-16 (5 Req.)	S23103
804A	Weight, Clack	S15325
804B	Washer, Clack	S14843
810A	Plug, Pipe 1/4" NPT	S23715
810B	Plug, Pipe 1-1/4" NPT	S23694
835	Clack, Rubber	L05749

NOTE: Refer to Supplement A for base configuration and mounting hardware.

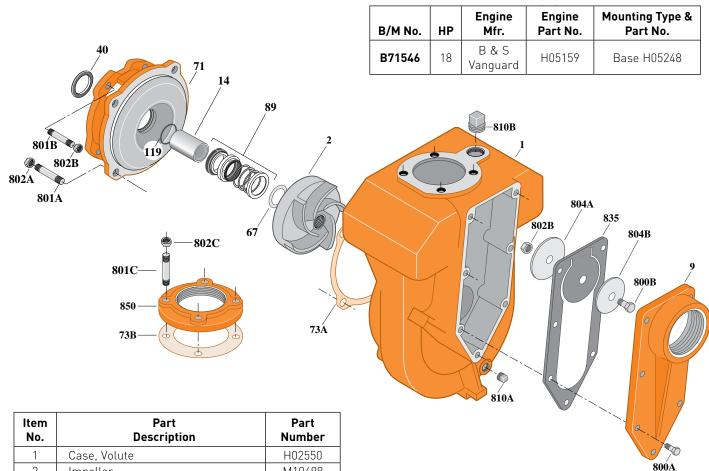


Table I

### BERKELEY® B4TQKLS-18 AIR COOLED ENGINE DRIVE SELF PRIME Cast Iron Impeller ٢

Threaded Case (NPT), Mechanical Seal Construction

Section	AC/SP
Page	130.1
Date	March 4, 2013
Superse	des 01/01/04



2253 0196

1	Case, volule	HUZ000
2	Impeller	M10498
9	Cover, Suction	L04108
14	Sleeve, Shaft	M10731
40	Slinger, Water	S03893
67	Shim (.015 Thick) (As Required)	S15335
71	Bracket	H05263
73A	Gasket, Case (.031 Thick)	S04757
73A	Gasket, Case (.051 Thick)	S15049
73B	Gasket, Companion Flange	S10364
89	Seal, Mechanical Shaft	S32014
119	0-Ring	M10728
800A	Capscrew, Hex 3/8-16x1-1/4" (7 Req.)	S26828
800B	Capscrew, Hex 3/8-16x3/4"	S26824
801A	Stud, 1/2-13x1-1/2" (4 Req.)	S24043
801B	Stud, 3/8-16x1-1/2" (4 Req.)	S23995
801C	Stud, 5/8-11x2-1/2" (4 Req.)	S24062
802A	Nut, Hex 1/2-13 (4 Req.)	S23107
	9 14 40 67 71 73A 73A 73B 89 119 800A 800B 801A 801B 801C	2     Impeller       9     Cover, Suction       14     Sleeve, Shaft       40     Slinger, Water       67     Shim (.015 Thick) (As Required)       71     Bracket       73A     Gasket, Case (.031 Thick)       73B     Gasket, Case (.051 Thick)       73B     Gasket, Companion Flange       89     Seal, Mechanical Shaft       119     O-Ring       800A     Capscrew, Hex 3/8-16x1-1/4" [7 Req.]       801B     Stud, 1/2-13x1-1/2" [4 Req.]       801B     Stud, 3/8-16x1-1/2" [4 Req.]       801C     Stud, 5/8-11x2-1/2" [4 Req.]

ltem No.	Part Description	Part Number
802B	Nut, Hex 3/8-20 (5 Req.)	S23103
802C	Nut, Hex 5/8-11 (4 Req.)	S23109
804A	Weight, Clack	S14842
804B	Washer, Clack	S15325
810A	Plug, Pipe 1/4" NPT	S23717
810B	Plug, Pipe 1-1/4" NPT	S23694
835	Clack, Rubber	L04119
850	Flange, Companion	S15933

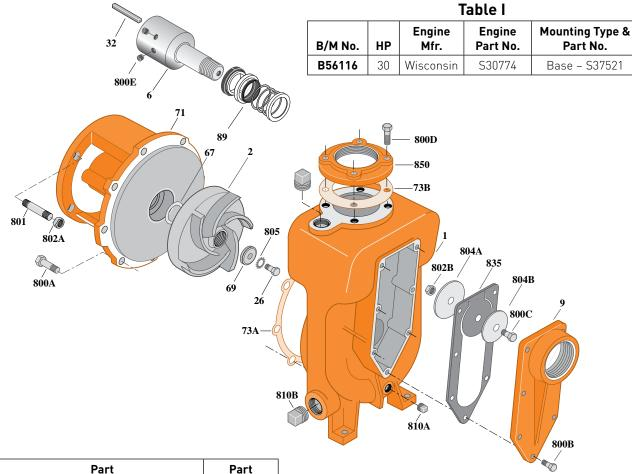
NOTE: Refer to Supplement A for base configuration and mounting hardware.



### **BERKELEY**<sup>®</sup> B4ZQKLS-30 AIR COOLED ENGINE DRIVE SELF PRIME Cast Iron Impeller F Γ

Threaded Case (NPT), Mechanical Seal Construction

Section	AC/SP
Page	140.1
Date	March 4, 2013
	Supersedes 04/01/96



2254 0196

ltem No.	Part Description	Part Number
1	Case, Volute	H02505
2	Impeller	M05636
6	Shaft, Telescope	M02875
9	Cover, Suction	L04108
26	Screw, Impeller 3/8-16x1"	S23566
32	Key, 3/8x3"	S24193
67	Shim (.015 Thick) (As Required)	S15335
69	Washer, Impeller	S06314
71	Bracket	H01079
73A	Gasket, Case	S05126
73B	Gasket, Companion Flange	S10364
89	Seal, Mechanical Shaft	S32014
800A	Capscrew, Hex 3/8-16x1" (8 Req.)	S26826
800B	Capscrew, Hex 3/8-16x1-1/4" (7 Req.)	S26828
800C	Capscrew, Hex 3/8-16x1"	S26824
800D	Capscrew, Hex 5/8-11x1-3/4" (4 Req.)	S27001

ltem No.	Part Description	Part Number
800E	Screw, Set 1/2-13 (2 Req.)	S27793
801	Stud, 7/16-14x2" (4 Req.)	S24004
802A	Nut, Hex 7/16-14 (4 Req.)	S23015
802B	Nut, Hex 3/8-16	S23103
804A	Weight, Clack	S14842
804B	Washer, Clack	S15325
805	Washer, Lock	S23036
810A	Plug,Pipe 1/4" NPT	S23717
810B	Plug,Pipe 1-1/2" NPT (2 Req.)	S23695
835	Clack, Rubber	L04119
850	Flange, Companion	S15933

NOTE: Refer to Supplement A for base configuration and mounting hardware.

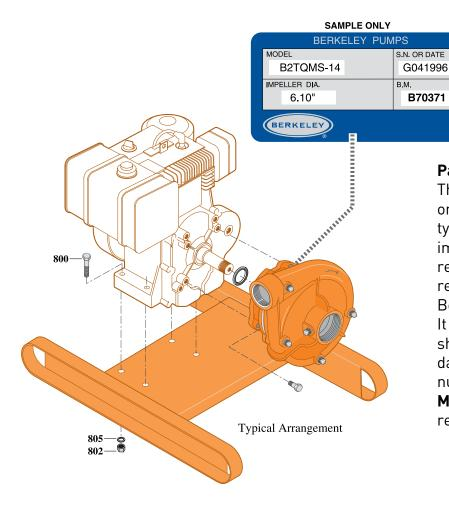


### **BERKELEY**<sup>®</sup>

#### TYPE "B" SINGLE STAGE CENTRIFUGAL PUMP

### AIR COOLED ENGINE DRIVE

Section	AC
Supplement	A
Date	March 4, 2013
Superse	edes 07/01/11



### **Parts Ordering Information**

The diagrams and parts lists given on the following pages depict a typical pump configuration. It is most important that before calling in for repair instructions, or when ordering replacement parts, locate the Berkeley nameplate on the pump. It is affixed to the motor bracket, as shown here. Provide all nameplate data, especially the S.N OR DATE number and the **B.M. (Bill of Material)** number to ensure receiving correct parts.

#### BASE M10733 BASE S37504 BASE H05248

ltem No.	Part Description	Part Number
800	Capscrew, Hex 5/16-18x1-3/8 (4 Req.)	S26790
802	Nut, Hex 5/16-18 (4 Req.)	S23671
805	Spring Washer, 5/16 (4 Req.)	S23075

### **BASE S37505**

ltem No.	Part Description	Part Number
800	Capscrew, Hex 3/8-16x1-1/2 (4 Req.)	S26830
802	Nut, Hex 3/8-16 (4 Req.)	S23103
805	Spring Washer, 3/8 (4 Req.)	S23076

#### **BASE S37521**

ltem No.	Part Description	Part Number	
800	Capscrew, Hex 1/2-13x1 (4 Req.)	S26912	
802	Nut, Hex 1/2-13 (4 Req.)	S23107	
805	Spring Washer, 1/2 (4 Req.)	S23091	



### BERKELEY®

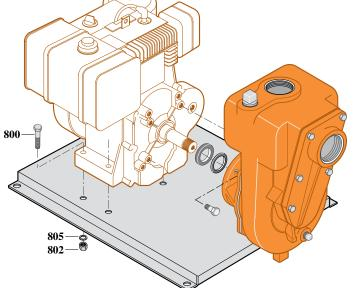
### TYPE "B" SINGLE STAGE CENTRIFUGAL PUMP

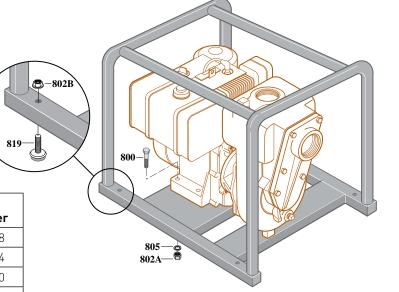
### AIR COOLED ENGINE DRIVE

Section	AC
Supplement	В
Date	March 4, 2013
Supers	sedes 01/01/04

### **BASE L04044**

ltem No.	Part Description	Part Number
800	Capscrew, Hex 5/16-18x1-1/2 (4 Req.)	S26788
802	Nut, Hex 5/16-18 (4 Req.)	S23671
805	Spring Washer, 5/16 (4 Req.)	S23075





### **BASE H05445**

ltem No.	Part Description	Part Number
800	Capscrew, Hex 5/16-18x1-1/2 (4 Req.)	S26788
802A	Nut, Hex 5/16-18 (4 Req.)	S26454
802B	Nut, Hex Flanged 5/16-18 (4 Req.)	S23680
805	Spring Washer, 5/16 (4 Req.)	S23075
819	Foot, Base, Rubber Tipped (4 Req.)	M10800



### AIR COOLED ENGINE DRIVE

### **BERKELEY**<sup>®</sup> Replacement Air Cooled Engines

Section	AC
Supplement	С
Date	March 4, 2013
Su	persedes 01/01/04

Model	HP	Engine Manufacturer	Manufacturer's Type No.	Starter	Battery Charger Generator	Fuel Tank	Crankshaft Extension	Catalog Number
EX13	4.5	Robin	Not Applicable	Rewind	Not Applicable	Included 0.70 Gal.	5/8"-18 Threaded	H05331
EX17	6	Robin	Not Applicable	Rewind	Not Applicable	Included 0.95 Gal.	5/8"-18 Threaded	H05330
EX27	9	Robin	Not Applicable	Rewind	Not Applicable	Included 1.59 Gal.	1"-14 Threaded	S30691
EH34	11	Robin	Not Applicable	12 Volt Electric	Included 10 Amp	Included 1.59 Gal.	1"-14 Threaded	H05504
EH41	13.5	Robin	Not Applicable	12 Volt Electric	Included 16 Amp	Included 1.85 Gal.	1"-14 Threaded	H05167
V-Twin	18	Briggs & Stratton Vanguard	Not Applicable	12 Volt Electric	Included 16 Amp	Not Applicable	1"-14 Threaded	H05159



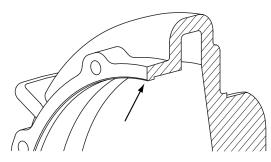
### **BERKELEY**<sup>®</sup>

### TYPE "B" SINGLE STAGE CENTRIFUGAL PUMP

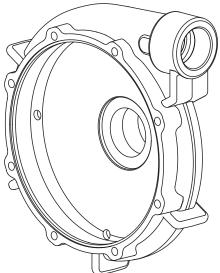
### AIR COOLED ENGINE DRIVE

Section	AC
Supplement	E
Date	March 4, 2013
Super	sedes 07/01/11

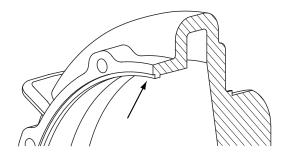
### Volute Sealing: Gasket Only



Style 1: There is a small chamfer along the back face of the volute, but no circumferential O-Ring groove. This volute can ONLY be sealed with a gasket.



### Volute Sealing: O-ring or Gasket



Style 2: O-Ring groove machined into back face of volute. This volute can be sealed with a gasket or with an O-Ring.



