HYDROMATIC® HS SERIES RESIDENTIAL SUMP PUMPS

CAST IRON VOLUTE

MODELS: HS33V1 HS33T1 HS50V1 HS50T1

Specifications

Applications	Basement sumps,	dewatering
Capacities	75 GPM	285 LPM
Shut-off head	25'	7.6 m
Operation: Tethered: On	14"	356 mm
Off Vertical: On Off	5" 7.5" 3"	127 mm 190.5 mm 76 mm

Not available with diaphragm pressure switch

Solids handling	1/4"	6.4 mm
Liquids handling	Drain water	
Intermittent liquid temp	up to 140°F	up to 60°C
Motor	1/3 HP performance	& 1/2 HP, PSC
Electrical data	3450 RPM, 115V, 10 FLA 1/3 HP = 3.9, 1	
Acceptable pH range	6-9	
Shaft seal	Double lip	
Motor housing	Zinc	
Volute case	Cast iron	
Power cord	8'	2.4 m
Discharge, NPT	1-1/2"	
Min. sump diameter Float: Vertical:	14" 10"	356 mm 254 mm

∰® C US

Features

- Versatility for many light-duty jobs
- Designed for drain water removal or permanent applications with small amounts of debris
- Maintenance-free operation
- Wide-angle or vertical mechanical switch for small 10" diameter sumps
- Dual ball-bearing motor and double lip seal provide durability and longer pump life
- Durable PSC motor for years of service
- Oil-filled PSC motor for maximum heat dissipation, continuous bearing lubrication
- Thermal overload protection with automatic reset

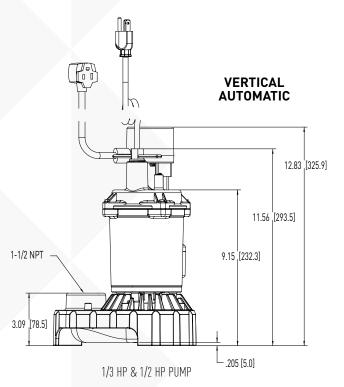
• CSA Listed

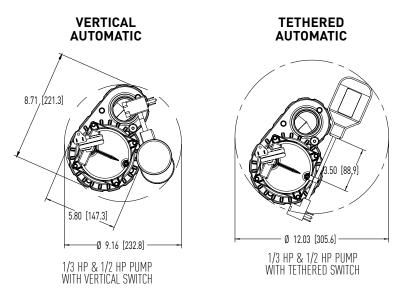




HYDROMATIC® HS SERIES RESIDENTIAL SUMP PUMPS

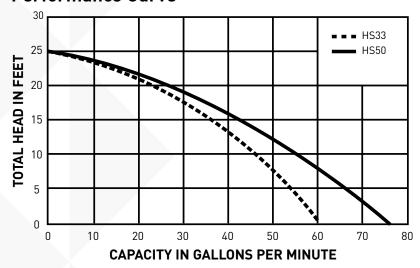
Dimensions





Not available with diaphragm pressure switch

Performance Curve





USA

293 WRIGHT STREET, DELAVAN, WI 53115 WWW.HYDROMATIC.COM PH: 888-957-8677 ORDERS FAX: 800-426-9446

CANADA 490 PINEBUSH ROAD, UNIT 4, CAMBRIDGE, ONTARIO, N1T 0A5 PH: 800-363-7867 ORDERS FAX: 888-606-5484

Because we are continuously improving our products and services, Pentair reserves the right to change specifications without prior notice.

© 2014 Pentair Ltd. All Rights Reserved.