

SEWAGE PUMPS

MSE50 SERIES

The Myers MSE50 Residential Sewage Pumps are designed for high performance applications. With a recessed vortex impeller, this pump will easily pass 2" solids and pump up to 145 GPM. With a durable cast iron construction and reliable two-pole switch design, this pump is perfect for any residential sewage application.







ested & Certified to UL7: and CSA 108. **3 Year Warranty**

FEATURES

- **Durable Construction:** Durable cast iron construction for heavy duty applications.
- Reliable Switch Design: The unique two-pole switch is protected with a guard to block debris.
- Free Flow Design: Recessed impeller design also improves the free flow of solids up to 2".
- **High Performance:** Capable of pumping up to 145 GPM and up to 22 feet of head.

SPECIFICATIONS

Max Flow: 145 GPM (549 LPM) at 5'
 Max Shut-Off Head: 22' (6.7 m)
 Solids Handling: 2" (50.8 mm)

◆ Intermittent Liquid Temp.: 130°F(54.4°C)

◆ **Discharge NPT:** 2"(50.8 mm)

♦ Motor/Electrical Data: 115V 9A 1Ø/230V 4.6A 1Ø

◆ Acceptable pH Range: 6-9

• Cord Length: 10′(3.1 m) or 20′(6.1 m)

Switch Type: Vertical

• **Switch On/Off =** 9.75 (247 mm) / 5.75 (146 mm)

Housing: Cast ironVolute: Cast iron

• Impeller: Thermoplastic recessed vortex

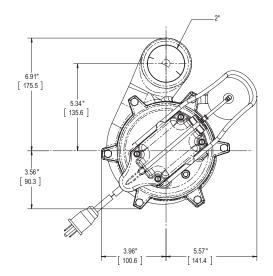
◆ Shaft Seal: Mechanical

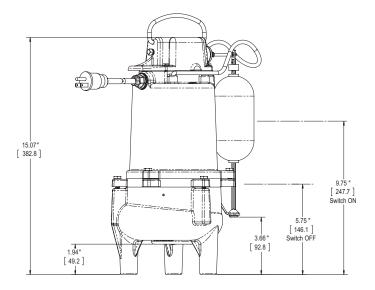
ORDERING INFORMATION

| CATALOG NUMBER | НР | VOLTS | PHASE | AMPS | DISCHARGE NPT | SWITCH TYPE | CORD LENGTH | APPROX WT. LBS |
|-------------------|-----|-------|-------|------|------------------|----------------|----------------|-------------------|
| MSE5012P10 | 1/2 | 115 | 1 | 9.0 | 2" | 2-Pole Auto | 10′(3.1 m) | 43 (19.5 kg) |
| MSE5022P10 | 1/2 | 230 | 1 | 4.6 | 2" | 2-Pole Auto | 10′(3.1 m) | 44 (20.0 kg) |
| MSE5012P20 | 1/2 | 115 | 1 | 9.0 | 2" | 2-Pole Auto | 20'(6.1 m) | 43 (19.5 kg) |

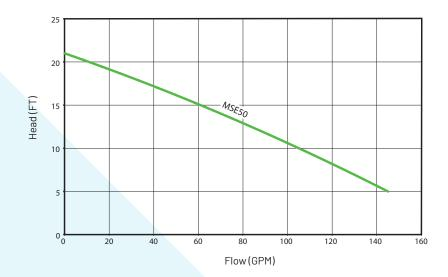
SEWAGE PUMPS MSE50 SERIES

DIMENSIONS





PUMP PERFORMANCE



PERFORMANCE DATA

| HEAD | FLOW GPM |
|------|----------|
| 5' | 145 |
| 10' | 105 |
| 15' | 75 |
| 20' | 16 |
| 22' | 0 |



293 Wright St Delavan, WI 53115 Ph: 888.987.8677 Fx: 800.426.9446 490 Pinebush Rd, Unit 4 Cambridge, Ontario N1T 0A5, Canada Ph: 800.363.7867 Fx: 888.606.5484 pentair.com

All indicated Pentair trademarks and logos are property of Pentair. Third party registered and unregistered trademarks and logos are the property of their respective owners. Because we are continuously improving our products and services, Pentair reserves the right to change specifications without prior notice. Pentair is an equal opportunity employer.

©2023 Pentair. All Rights Reserved.

M11957SEE (08-01-23)