

AURORA[®]

640 SERIES SIMPLEX AND DUPLEX ONE STAGE VERTICAL WET PIT SOLIDS HANDLING PUMPS REPAIR PARTS INDEX

NOTE! Read and understand the pump and motor instructions before attempting to install, disassemble or repair the pump.

AURORA® 640 SERIES 88 REPAIR PARTS INDEX

PARTS LISTED ARE FOR STANDARD PUMPS AND SOME OPTIONAL PUMP BEARINGS.

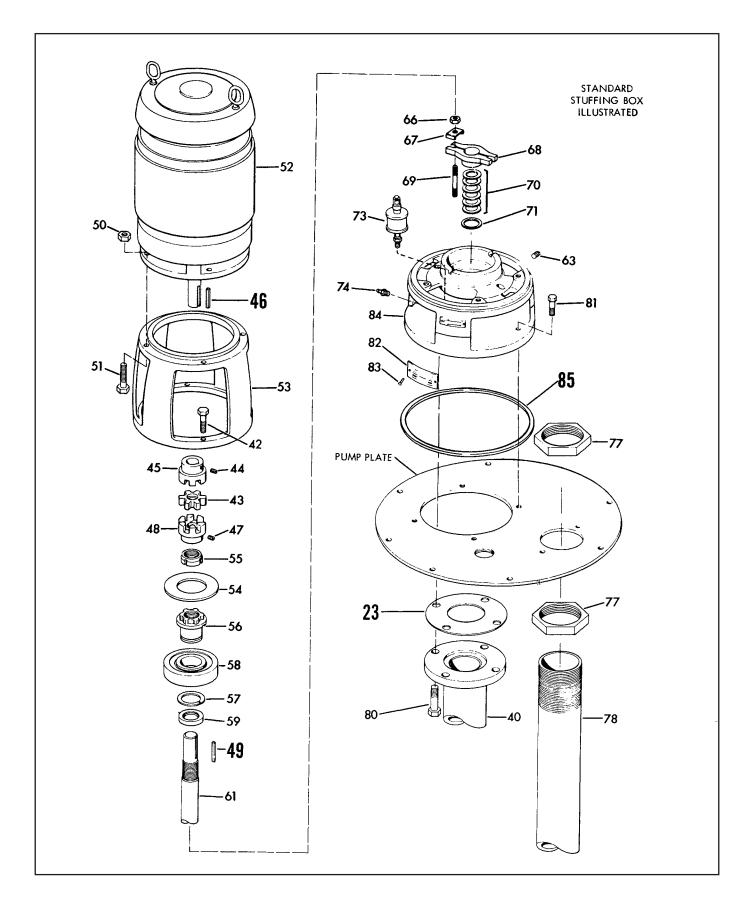
PUMP SIZE	PAGE
2 x 2 x 7 3 x 3 x 7 2 x 2 x 9 3 x 3 x 9	5-6

PIECE NO.

- 22A A ROD GUIDE IS REQUIRED ON ALL REPLACEMENT COVERS.
- 26 STANDARD PUMP BEARING IS LISTED. REFER TO PART NUMBERS 27 THRU 37 FOR SPECIAL OPTION BEARINGS. FOR ALL PIT DEPTHS 10' AND DEEPER, A RELIEF TYPE PUMP BEARING IS STANDARD.
- 39 ONE SET OF FOUR (4) CAPSCREWS AND NUTS REQUIRED FOR EACH GUIDE BEARING JOINT.
- 40 ONE SUPPORT PIPE IS REQUIRED FOR PIT DEPTHS UP TO 6'0". TWO SUPPORT PIPES ARE REQUIRED FOR PIT DEPTHS 6'-6" TO 11'-0". THREE SUPPORT PIPES ARE REQUIRED FOR PIT DEPTHS 11'-6" TO 16'-0"
- 41 ONE GUIDE BEARING IS REQUIRED FOR PIT DEPTHS 6'-6" TO 11'-0". TWO GUIDE BEARINGS ARE REQUIRED FOR PIT DEPTHS 11'-6" TO 16'-0".
- 60-61 PIT DEPTHS TO 11'-6" REQUIRED ONE SHAFT (61). PIT DEPTHS 12'-0" TO 17'-6" REQUIRES ONE PUMP SHAFT (61C), ONE HEAD SHAFT (61A) AND ONE LINE COUPLING (60).

AURORA® 640 SERIES

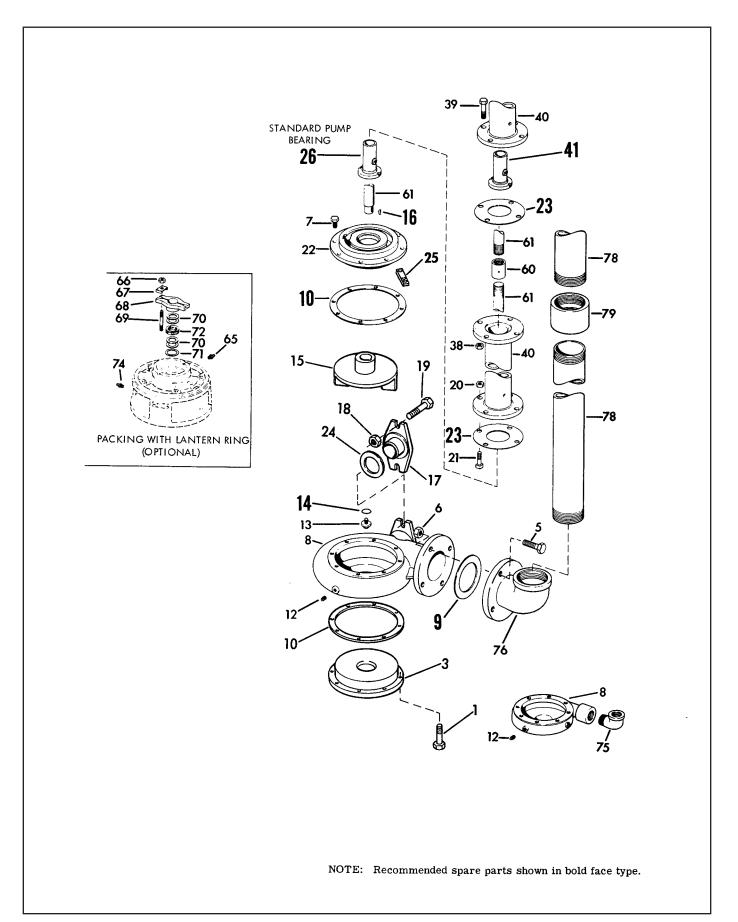
MODELS 641-642



Section **640P** Page **3** Date **JUNE 1994** Supersedes **NOVEMBER 1988**

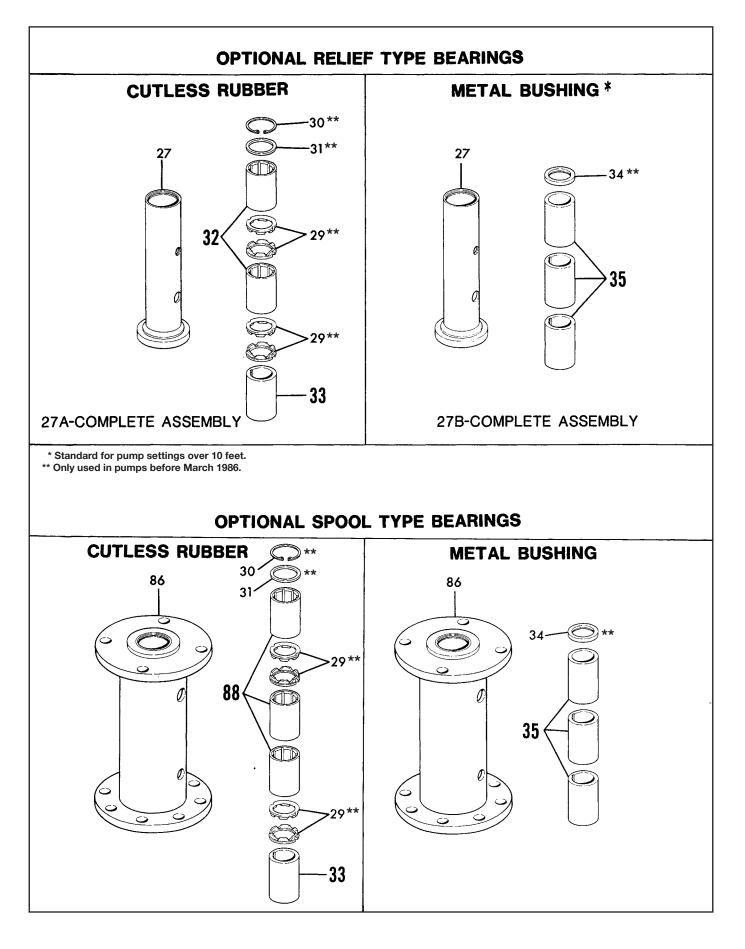
AURORA® 640 SERIES

MODELS 641-642



AURORA® 640 SERIES

MODELS 641-642



Section **640P** Page **5** Date **DECEMBER 2014** Supersedes **JUNE 1994**

AURORA® 640 SERIES

MODELS 641-642 2x2x7 – 3x3x7 – 2x2x9 – 3x3x9

PC.						ΜΔΤΕ	RIAL	
NO.				PART NO.	B.F.	A.B.	A.I.	S.S.
1	CAP SCREW	2x7, 3x7	QTY		DT RE			0.0.
·	ON CONLEN	2x9, 3x9	8	168-0489	080	190	080	104
	SEMI-OPEN	2x9, 3x9	8	168-0487	080		080	104
2	ROD GUIDE	270, 070	1		087	190	087	104
3	SUCTION COVER	2x7 3x7		NOT REQUIRED				104
		2x9	1	816-1185	010			104
	SEMI-OPEN	3x9	1	816-0652	010		010	104
5	BOLT	2x7, 2x9			DT RE			101
ľ	DOLI	3x7	4	168-0568	087	190	087	104
		3x9	4	100-0511	087	190	087	104
6	NUT	2x7, 2x9			DT RE			104
Ŭ	1101	3x7, 3x9	4		080		080	104
7	CAP SCREW	2x7, 3x7	8	168-0377			080	104
ľ		2x9, 3x9	8		080		080	104
8	CASING	2x3, 3x3 2x7	1	180-0633			010	104
		2x9	1	180-1862			010	104
		2×3 3x7	1	1	010	200	010	104
		3x9	1	180-0632	010	208	010	104
9	GASKET	2x7, 2x9	1		DT RE			104
3		3x7, 3x9	1	364-1021	588	588	588	588
10	GASKET	2x7, 3x7	1	364-1014	603		603	603
10		2x9, 3x9	2	364-1015	603	603	603	603
12	PLUG	273, 373	3	600-0002	003	190	003	104
13	IMPELLER NUT		1	544-0039	104		104	104
15	ENCLOSED	2x7	1		010		010	104
15	IMPLELLER	2x9	1		010		010	104
		2×3 3x7	1	443-2290	010	200	010	104
	SEMI-OPEN	3x9	1	443-1873	010	200	010	104
16	IMPELLER KEY	070	1	472-0010	087	104	087	104
17	H.H. COVER	2x7, 2x9	-		DT RE			104
11		3x7	1		010	r	010	104
		3x9	1	260-0101	010		010	104
18	NUT	2x7, 2x9			DT RE			104
	1101	3x7	2	544-0113	080		080	104
		3x9	2	544-0109	080	190	080	104
19	CAP SCREW	2x7, 2x9			DT RE			101
	ON CONLEN	3x7	2	168-0494	080	190	080	104
		3x9	2	168-0390	080	190	080	104
20	NUT	0/10	4	544-0115	080	190	080	104
21	BOLT	2x7, 2x9	4	100-0507	087	190	087	104
- '		3x7, 3x9	4	100-0511	087	190	087	104
22	COVER	2x7, 3x7	1	260-0012	010	208	010	104
		2x9, 3x9	1	260-0012	010	208	010	104
23	GASKET			364-1021	588	588	588	588
24	GASKET	2x7, 2x9			DT RE			000
		3x7, 3x9	1	364-1041	453	453	453	453
25	WASHER	2x7, 2x9	NOT REQUIRED			100		
	3x7 4 908-0114							
		3x9	4	908-0112	080	190	080	104
26	PUMP BEARING	0,0	1	136-1405	208	208	010	
27	BEARING HOUSIN	1	260-0701	087	208	087	104	
		U		200 0/01	001	200	001	

PC.				MATERIAL				
NO.	DESCRIPTION	QTY	PART NO.	B.F.	A.B.	A.I.	S.S.	
	OPTIONAL RELIEF TYPE BEARINGS – COMPLETE ASSY.							
BEFORE MARCH 1986								
27A	CUTLESS RUBBER	1	032-0679	79 NOT AVAILABLE				
27B	METAL BUSHING	1	032-0681	USE NEW DESIGN				
29	LANTERN RING	2	676-1680	512	512	512	512	
30	SNAP RING	1	676-0220	088	104	088	104	
31	RETAINING RING	1	676-1996	079	190	079	104	
32	BUSHING	2	136-1378	457	457	457	457	
33	BUSHING	1	136-1173	208	208	010	104	
34	SEAL	1	712-0069	653	653	653		
35	BUSHING	3	136-1173	208	208	010		
	OPTIONAL RELIEF TYPE BEARINGS – COMPLETE ASSY.							
	AFTER	MAR	<u>CH 1986</u>					
27A	CUTLESS RUBBER	1	032-1423	644	643	642	646	
27B	METAL BUSHING	1	032-1427	644	643	642		
32	BUSHING	2	136-1616	486	486	487	487	
33	BUSHING	1	136-1173	208	208	010	104	
35	BUSHING	3	136-1173	208	208	010		
38	NUT	4	544-0115	080	190	080	104	
39	CAP SCREW	4	168-0564	080	190	080	104	
40	SUPPORT PIPE		REFER TO FACTORY					
41	GUIDE BEARING		136-1405	208	208	010		

AURORA® 640 SERIES

MODELS 641-642 2x2x7 – 3x3x7 – 2x2x9 – 3x3x9

PC.		1	MATERIAL						
NO.	DESCRIPTION	QTY	PART NO.	B.F.	A.B.	A.I.	S.S.		
42	CAP SCREW	4	168-0388	080	080	080	080		
43	COUPLING INSERT		REFER TO SECTION 1000P						
44	SETSCREW		INCLUDED WITH NO. 45						
45	COUPLING HALF		REFER	TO SE	CTION	1000)P		
46	COUPLING KEY			ER TO					
47	SETSCREW		INCLU	DED V	VITH	NO. 4	8		
48	COUPLING HALF		REFER	TO SE	CTION	1000)P		
49	COUPLING KEY	1	472-0250	087	087	087	087		
50	NUT		REF	ER TO	FACT	ORY			
51	CAP SCREW		REF	ER TO	FACT	ORY			
52	MOTOR		REF	ER TO	FACT	ORY			
53	UPPER HEAD	1	116-0346	010	010	010	010		
54	SLINGER	1	764-0401	478	478	478	478		
55	LOCKNUT	1	544-1107	080	080	080	080		
56	BEARING COLLAR	1	224-0162	208	208	208	208		
57	RETAINING RING	1	676-0289	088	088	088	088		
58	BALL BEARING	1	068-2023	647	647	647	647		
59	GREASE SEAL	1	712-0144	653	653	653	653		
69	COUPLING	1	256-2013	062	104	062	104		
61	SHAFT		REFER TO FACTORY						
61A	HEAD SHAFT		REF	ER TO	FACT	ORY			
61B	LINE SHAFT		REFER TO FACTORY						
61C	PUMP SHAFT			ER TO					
62	SLINGER	1	764-1005			478	478		
63	PLUG	1	600-0002	087	190	087	104		
64	OIL SEAL	2	712-0069		653		653		
65	GREASE FITTING	1	508-0002	651	651	651	651		
66	NUT	2	544-0109	080	190	080	104		
67	CLAMP	2	204-0120	360	190	360	104		
68	GLAND	1	372-0219	010	208	010	104		
69	STUD	2	808-0114		082	082	104		
70	PACKING	3	564-0120		802	802	802		
71	RING	1	676-1231		190	087	104		
72	LANTERN RING	1	676-1680		512	512	512		
73	OILER	1	552-0102		652	652	652		
74	GREASE FITTING	1	508-0002		651	651	651		
75	ELBOW 2x7, 2x9		600-0210				104		
	3x7, 3x9		NOT REQUIRED						
76	ELBOW 2x7, 2x9			DT RE					
	3x7, 3x9	1	300-0011	010	208	010	104		

PC.					MATERIAL					
NO.	DESCRIPT	ON	QTY	PART NO.	B.F.	A.B.	A.I.	S.S.		
77	LOCKNUT	2x7, 2x9	2	544-0958	028	190	028	104		
		3x7, 3x9	2	544-0960	028	190	028	104		
78	DISCHARGE PIPE			REFE	ER TO FACTORY					
79	COUPLING			REFE	REFER TO FACTORY					
80	CAP SCREW		4	168-0562	080	080	080	080		
81	CAP SCREW		4	168-0388	080	080	080	080		
82	NAMEPLATE		1	532-0045	114	114	114	114		
83	DRIVE SCREW		2	708-0013	365	365	365	365		
84	LOWER HEAD		1	116-0439	010	010	010	010		
			1	116-0440	010	010	010	010		
			4	168-0378	080	080	080	080		
85	GASKET		1	364-1254	481	481	481	481		
BEFORE MARCH 1986										
86	SPOOL HOUSING	i	1	260-0726	087	087	087	104		
88	BUSHING		3	136-1378	457	457	457	457		
AFTER MARCH 1986										
86	SPOOL HOUSING	i	1	260-0726	087	087	087	104		
88	BUSHING		3	136-1616	486	486	487	487		
PARTS NOT SHOWN ON EXPLODED VIEW										
	FLOAT ROD FLOAT STOP FLOAT			REFER TO SECTION 1020P FOR FLOAT SWITCH ASSY.						

WARRANTY

Seller warrants equipment (and its component parts) of its own manufacture against defects in materials and workmanship under normal use and service for one (1) year from the date of installation or start-up, or for eighteen (18) months after the date of shipment, whichever occurs first. Seller does not warrant accessories or components that are not manufactured by Seller; however, to the extent possible, Seller agrees to assign to Buyer its rights under the original manufacturer's warranty, without recourse to Seller. Buyer must give Seller notice in writing of any alleged defect covered by this warranty (together with all identifying details, including the serial number, the type of equipment, and the date of purchase) within thirty (30) days of the discovery of such defect during the warranty period. No claim made more than 30 days after the expiration of the warranty period shall be valid. Guarantees of performance and warranties are based on the use of original equipment manufactured (OEM) replacement parts. Seller assumes no responsibility or liability if alterations, non-authorized design modifications and/or non-OEM replacement parts are incorporated If requested by Seller, any equipment (or its component parts) must be promptly returned to Seller prior to any attempted repair, or sent to an authorized service station designated by Seller, and Buyer shall prepay all shipping expenses. Seller shall not be liable for any loss or damage to goods in transit, nor will any warranty claim be valid unless the returned goods are received intact and undamaged as a result of shipment. Repaired or replaced material returned to customer will be shipped F.O.B., Seller's factory. Seller will not give Buyer credit for parts or equipment returned to Seller, and will not accept delivery of any such parts or equipment, unless Buyer has obtained Seller's approval in writing. The warranty extends to repaired or replaced parts of Seller's manufacture for ninety (90) days or for the remainder of the original warranty period applicable to the equipment or parts being repaired or replaced, whichever is greater. This warranty applies to the repaired or replaced part and is not extended to the product or any other component of the product being repaired. Repair parts of its own manufacture sold after the original warranty period are warranted for a period of one (1) year from shipment against defects in materials and workmanship under normal use and service. This warranty applies to the replacement part only and is not extended to the product or any other component of the product being repaired. Seller may substitute new equipment or improve part(s) of any equipment judged defective without further liability. All repairs or services performed by Seller, which are not covered by this warranty, will be charged in accordance with Seller's standard prices then in effect.

THIS WARRANTY IS THE SOLE WARRANTY OF SELLER AND SELLER HEREBY EXPRESSLY DISCLAIMS AND BUYER WAIVES ALL OTHER WARRANTIES EXPRESSED, IMPLIED IN LAW OR IMPLIED IN FACT, INCLUDING ANY WARRANTIES OF MERCHANTABILITY OR FITNESS FOR A PARTICULAR PURPOSE. Seller's sole obligation under this warranty shall be, at its option, to repair or replace any equipment (or its component parts) which has a defect covered by this warranty, or to refund the purchase price of such equipment or part. Under the terms of this warranty, Seller shall not be liable for (a) consequential, collateral, special or liquidated losses or damages; (b) equipment conditions caused by normal wear and tear, abnormal conditions of use, accident, neglect, or misuse of said equipment; (c) the expense of, and loss or damage caused by, repairs or alterations made by anyone other than the Seller; (d) damage caused by abrasive materials, chemicals, scale deposits, corrosion, lightning, improper voltage, mishandling, or other similar conditions; (e) any loss, damage, or expense relating to or resulting from installation, removal or reinstallation of equipment; (f) any labor costs or charges incurred in repairing or replacing defective equipment or parts, including the cost of reinstalling parts that are repaired or replaced by Seller; (g) any expense of shipment of equipment or repaired or replacement parts; or (h) any other loss, damage or expense of any nature.

The above warranty shall not apply to any equipment which may be separately covered by any alternate or special warranties.

PERFORMANCE: In the absence of Certified Pump Performance Tests, equipment performance is not warranted or guaranteed. Performance curves and other information submitted to Buyer are approximate and no warranty or guarantee shall be deemed to arise as a result of such submittal. All testing shall be done in accordance with Seller's standard policy under Hydraulic Institute procedures.

LIABILITY LIMITATIONS: Under no circumstances shall the Seller have any liability under the Order or otherwise for liquidated damages or for collateral, consequential or special damages or for loss of profits, or for actual losses or for loss of production or progress of construction, regardless of the cause of such damages or losses. In any event, Seller's aggregate total liability under the Order or otherwise shall not exceed the contract price.

ACTS OF GOD: Seller shall in no event be liable for delays in delivery of the equipment or other failures to perform caused by fires, acts of God, strikes, labor difficulties, acts of governmental or military authorities, delays in transportation or procuring materials, or causes of any kind beyond Seller's control.

COMPLIANCE WITH LAW: Seller agrees to comply with all United States laws and regulations applicable to the manufacturing of the subject equipment. Such compliance shall include: The Fair Labor Standards Acts of 1938, as amended; Equal Employment Opportunity clauses of Executive Order 11246, as amended; Occupational Safety and Health Act of 1970 and the standards promulgated thereunder, if applicable. Since compliance with the various Federal, State, and Local laws and regulations concerning occupational health and safety, pollution or local codes are affected by the use, installation and operation of the equipment and other matters over which Seller has no control, Seller assumes no responsibility for compliance with those laws and regulations, whether by way of indemnity, warranty, or otherwise. It is incumbent upon the Buyer to specify equipment which complies with local codes and ordinances.



AURORA[®]

800 Airport Road North Aurora, Illinois 60542 630-859-7000 www.aurorapump.com